

BUILDING TECHNOLOGIES PROGRAM

Technical Barriers, Gaps, and **Opportunities** Related to Home Energy Upgrade **Market Delivery**

M. V. A. Bianchi National Renewable Energy Laboratory

November 2011





NOTICE

This report was prepared as an account of work sponsored by an agency of the United States government. Neither the United States government nor any agency thereof, nor any of their employees, makes any warranty, express or implied, or assumes any legal liability or responsibility for the accuracy, completeness, or usefulness of any information, apparatus, product, or process disclosed, or represents that its use would not infringe privately owned rights. Reference herein to any specific commercial product, process, or service by trade name, trademark, manufacturer, or otherwise does not necessarily constitute or imply its endorsement, recommendation, or favoring by the United States government or any agency thereof. The views and opinions of authors expressed herein do not necessarily state or reflect those of the United States government or any agency thereof.

Available electronically at http://www.osti.gov/bridge

Available for a processing fee to U.S. Department of Energy and its contractors, in paper, from: U.S. Department of Energy

Office of Scientific and Technical Information P.O. Box 62 Oak Ridge, TN 37831-0062 phone: 865.576.8401 fax: 865.576.5728 email: mailto:reports@adonis.osti.gov

Available for sale to the public, in paper, from: U.S. Department of Commerce National Technical Information Service 5285 Port Royal Road Springfield, VA 22161 phone: 800.553.6847 fax: 703.605.6900 email: <u>orders@ntis.fedworld.gov</u> online ordering: <u>http://www.ntis.gov/help/ordermethods.aspx</u>



Printed on paper containing at least 50% wastepaper, including 20% postconsumer waste



Technical Barriers, Gaps, and Opportunities Related to Home Energy Upgrade Market Delivery

Prepared for:

Building America Building Technologies Program Office of Energy Efficiency and Renewable Energy U.S. Department of Energy

Prepared by:

Marcus V. A. Bianchi National Renewable Energy Laboratory 1617 Cole Boulevard Golden, CO 80401

November 2011



[This page left blank]

Contents

Figures Tables	vi
Definitions	
Executive Summary	
Current Market Delivery Approaches	
Technical Gaps, Barriers, and Opportunities	
Next Steps and Conclusions	
Acknowledgments	
1 Introduction	
1.1 Objective	1
1.2 Background and Context.	1
2 Approach	
3 Home Energy Upgrade Market Delivery Approaches	4
3.1 Consultant or Independent Assessor	6
3.2 General Contractor	7
3.3 Trade Contractor	7
3.4 Whole-House Energy Upgrade Contractor	
4 Technical Barriers, Gaps, and Opportunities	
5 Conclusions and Next Steps	
6 References	-
Appendix A – Current Status of Research and Related Efforts	
A.1Building America Teams	
A.2Related Efforts	
Appendix B – Supporting Material	
B.1 Home Energy Upgrade Supply Chain and Value Network	27
B.2 Elements of Home Energy Upgrade Market Delivery Approaches	27
Appendix C – Nontechnical Gaps, Barriers, and Opportunities	

Figures

Figure 1. 2008 residential buildings primary energy use	2
Figure 2. Actions associated with a home energy upgrade	
Figure 3. Key players associated with each action during a home energy upgrade	
Figure 4. Home energy upgrade information map and value chain	
Figure 5. Steps to whole-house performance contracting	

Unless otherwise noted, all figures were created by NREL.

Tables

Table 1. Energy Assessment Gaps, Barriers, and Opportunities	ix
Table 2. Upgrade Gaps, Barriers, and Opportunities	
Table 3. Advantages and Disadvantages of the Consultant Model	
Table 4. Advantages and Disadvantages of the General Contractor Model	
Table 5. Advantages and Disadvantages of the Trade Contractor Model	
Table 6. Advantages and Disadvantages of the Whole-House Energy Upgrade Contractor Mod	el 8
Table 7. Energy Assessments: Technical Barriers, Gaps, and Opportunities	10
Table 8. Updates: Technical Barriers, Gaps, and Opportunities	15
Table 9. Potential Drivers for Actions in Upgrades	24
Table 10. Operational Gaps, Barriers, and Opportunities	34
Table 11. Educational Gaps, Barriers, and Opportunities	35
Table 12. Program Gaps, Barriers, and Opportunities	39

Unless otherwise noted, all tables were created by NREL.

Definitions

partment of Energy
ventilation, and air-conditioning
Renewable Energy Laboratory
vironmental Protection Agency

Executive Summary

The objective of this report is to outline the technical¹ barriers, gaps, and opportunities that arise in executing home energy upgrade market delivery approaches, as identified through research conducted by the U.S. Department of Energy's (DOE) Building America program. This information will be used to provide guidance for new research necessary to enable the success of the approaches. Investigation for this report was conducted via publications related to home energy upgrade market delivery approaches, and a series of interviews with subject matter experts (contractors, consultants, program managers, manufacturers, trade organization representatives, and real estate agents). These experts specified technical barriers and gaps, and offered suggestions for how the technical community might address them.

The potential benefits of home energy upgrades are many and varied: reduced energy use and costs, ; improved comfort, durability, and safety; e; , increased property value; and job creation. Nevertheless, home energy upgrades do not comprise a large part of the overall home improvement market. Residential energy efficiency is the most complex climate intervention option to deliver because the market failures are many and transaction costs are high (Climate Change Capital 2009). The key reasons that energy efficiency investment is not being delivered are:

- The opportunity is highly fragmented.
- The energy efficiency assets are nonstatus, low-visibility investments that are not properly valued.

There are significant barriers to mobilizing the investment in home energy upgrades, including the "hassle factor" (the time and effort required to identify and secure improvement works), access to financing, and the opportunity cost of capital and split incentives.

Current Market Delivery Approaches

To organize information on technical barriers, gaps, and opportunities in this review, we recognized four major market contractor delivery categories that most stakeholders recognize and that operate in the residential upgrade market:

- Consultant or independent assessor
- Trade contractor
- General contractor
- Whole-house energy upgrade contractor

There are also variants and hybrids of these models.

Technical Gaps, Barriers, and Opportunities

Table 1 and Table 2 present technical gaps, barriers, and opportunities that were identified from current literature and interviews with professionals involved in home energy upgrades. They affect all the recognized market delivery approaches.

¹Many nontechnical areas also present gaps and barriers for enabling market delivery approaches. These are beyond the scope of this report.

Gap or Barrier	Opportunity	
Software-based energy analysis of inefficient existing homes tends to over-predict pre-upgrade energy use and resulting energy savings.	 Address software inaccuracy issues, including the models and inputs determined by the energy assessment Investigate the minimum requirements of the initial energy assessment by climate, housing 	
	 type and vintage, and other characteristics. Continue to develop certification procedures for building energy simulation tools. 	
Building characteristics and utility billing data from actual houses have not been available in large scale for comparing software predictions with metered data.	 Build a data-driven, actuarial-based performance standard for testing and verifying savings accuracy. Obtain data from very well instrumented houses. 	
	 Investigate the possibility of displaying the Residential Energy Consumption Survey data by major climate zone. Expand the Field Data Repository. Create open data repositories where homeowners can add the characteristics and energy uses of their homes. 	
Building energy simulation tools cannot be updated immediately when a new technology is developed.	 Investigate alternatives to evaluate new technologies that do not involve building energy simulation tools. Develop collaborations between industry and software developers to create software solutions in parallel with new products and technologies. 	
Nonenergy benefits are not easily monetized.	 Investigate ways to monetize nonenergy benefits 	
Initial house assessment is time consuming and expensive.	 Work with utilities to create energy-use metrics available in specific territories. Develop simpler ways to assess homes, such as smart meter data and surveys to identify major savings opportunities. Focus on larger neighborhoods with fewer house models. 	

Table 1. Energy Assessment Gaps, Barriers, and Opportunities

Table 2. Upgrade Gaps, Barriers, and Opportunities		
Gap or Barrier	Opportunities	
Comprehensive energy efficiency upgrades require large initial capital investment.	 Create plans for staged energy upgrades instead of an all-or-nothing approach. Create modules, packages, and components that can stand alone in an upgrade. 	
Specific housing types in certain areas are challenging for upgrade solutions.	 Develop technical solutions for specific housing types and issues with clear recommendations based on climate. 	
Mechanical equipment that is installed directly before a deep energy upgrade is often oversized. It is also often installed incompletely or poorly. Sealing existing homes effectively is challenging. There are no common acceptable practices to install additional insulating sheathing when re- siding a house.	 Investigate the best solutions to accommodate recently installed equipment after an aggressive enclosure upgrade is executed. Investigate solutions to air seal existing homes. Develop standards for adding insulation when re-siding a house. 	
Reducing miscellaneous electric loads is challenging.	 Use miscellaneous electric loads as an opportunity to address the effects of occupant behavior on energy consumption. Develop better load monitoring and automated controls for miscellaneous electric loads, such as smart occupancy-sensing shutoffs on plug strips. 	
There are no common practices for homeowners to convert garage spaces into living spaces	 Investigate solutions and develop protocols for appropriate conversion of garage spaces to living spaces. 	

Table O. Unamada Cana. Damiana, and One

Next Steps and Conclusions

This report identifies technical gaps, barriers, and opportunities that are related to market delivery of home energy upgrades. These were identified through literature search and interviews with subject matter experts and they will support the DOE planning process.

Key conclusions from this work include:

- Major barriers have been identified for large-scale market delivery of home energy upgrades. This report concentrates on the technical barriers and gaps, recognizing that many barriers are nontechnical. Addressing the technical barriers identified in this report would support the goals of delivering large-scale home energy upgrades to the market. Building America will coordinate closely with other programs to ensure that all issues are addressed.
- The majority of the technical barriers and gaps occurred in two areas: energy assessment and energy upgrade. Opportunities for overcoming these barriers and gaps were identified in the literature research and during interviews, with the vast majority being the latter.
- Issues associated with energy assessment are:
 - a. Software-based energy analysis related to the Analysis Methods and Tools Standing Technical Committee.
 - b. Access to building characteristics and utility billing data related to the Implementation Standing Technical Committee.
 - c. Assessment needs related to three standing technical committees: Analysis Methods and Tools, Testing Methods and Protocols, and Implementation.

- Gaps and barriers associated with upgrades are centered on specific measures, such as:
 - a. Mechanical equipment related to Hot Water Standing Technical Committee and Space Conditioning Standing Technical Committee)
 - b. Air sealing and insulating sheathing related to Envelope Standing Technical Committee.
 - c. Miscellaneous electric loads related to two standing technical committees: Lighting, Appliances, Miscellaneous Electric Loads and Home Energy Management.
- Four key contractor market delivery approaches were identified, including:
 - Consultant or independent rater
 - Trade contractor
 - General contractor
 - Whole-house energy upgrade contractor.

There are variants and hybrids of these approaches and a combination of these may be necessary to deliver home energy upgrades.

• Since a home energy upgrade involves both an energy assessment and the upgrade itself, the barriers and gaps identified in this report apply to all the market delivery contractor approaches.

These findings will serve as a resource to the Building America teams conducting research in the area of home energy upgrade market delivery (see Appendix A), and provide input into the Building America Strategic Plan. Specific items that are associated with Standing Technical Committees will be communicated to them directly for further consideration.

Acknowledgments

Individuals representing the following organizations provided input to identify technical gaps, barriers, and opportunities related to home energy upgrade market delivery approaches:

Affordable Comfort Inc. BASF Bevilacqua-Knight, Inc. **Booz Allen Hamilton** Building Performance Institute, Inc. **Building Services & Consultant** DickKornbluth, LLC Dow EPA **Ecobrokers** Energy Trust of Oregon Every Watt Matters Florida Solar Energy Center GreenHomes America **IBACOS** Innovation Network for Communities gy upgrade market delivery approaches: Johns Manville Knauf Insulation NAHB Research Center New Dawn LLC Navigant Consulting Owens Corning Pennsylvania State University Performance Systems Development RW Ventures, LLC RESNET Recurve Ridgewood Capital SRA International, Inc. Washington State University WellHome

1 Introduction

1.1 Objective

Despite the many potential benefits, such as energy savings, greenhouse gas emission reductions, increased comfort, health, durability, and property value, home energy upgrades do not comprise a large part of the overall home improvement market. Barriers have been identified by other studies (see Section 1.2), including:

- Fragmented opportunity
- Nonstatus, low-visibility investments that are not valued by the marketplace
- Market failures
- High transaction costs
- Significant time and effort required to identify and secure improvement works
- Difficult access to capital, high opportunity cost of capital, and split incentives.

Our research objectives are to identify the technical barriers, gaps, and opportunities that arise in executing the home² energy upgrade market delivery approaches.³ This information will be used to provide guidance for new research work that can enable the success of the approaches. These barriers, gaps, and opportunities will support the DOE planning process.

1.2 Background and Context

In 2008, the United States consumed 99.5 quads of energy; the buildings sector represented 40% of that total. Residential buildings used 54% of the total energy (21.54 quads) (Building Energy Data Book 2010). This resulted in 1.2 billion metric tons of carbon dioxide emissions. The largest end uses of energy in homes are space heating, water heating, space cooling, and lighting (see Figure 1). The breakdown depends on the climate, house type, and user. The end uses that consume the most energy also result in the most carbon dioxide emissions; maximizing energy savings should reduce carbon emissions significantly.

Sweatman and Managan (2010) reported on American, British, and Spanish studies, which show that energy use in existing buildings can be cost effectively reduced by 20%–50%. These studies measure only the potential for energy efficiency improvements above and beyond what is already being done. Granade et al. (2009) show an analysis to estimate the expected costs and benefits of U.S. home energy upgrades. The authors used the Home Energy Saver software with data from the Residential Energy Consumption Survey and concluded that upgrading existing homes can produce almost 28% energy savings by 2020 at a net present value of \$41 billion.

Home energy upgrades can also improve unhealthy conditions (e.g., radon mitigation, natural gas leaks, carbon monoxide, allergens), comfort (thermal and acoustic), durability, and can increase property value. Properly trained contractors⁴ provide recommendations that reduce energy consumption and correct a broad range of nonenergy deficiencies such as poor thermal distribution, excessive equipment wear, indoor air contaminants, noise, and moisture-related dangers (Knight et al. 2006).

 $^{^{2}}$ Most of the work in this area focused on single-family detached homes, but the items discussed in this report may apply to multifamily dwellings.

³ Market delivery refers to the relationship between a customer (a homeowner) and a service provider. Program models that create incentives and rules for the home energy upgrade industry are out of scope.

⁴ Contractors are professionals who are involved in the home energy upgrade process of an existing house.

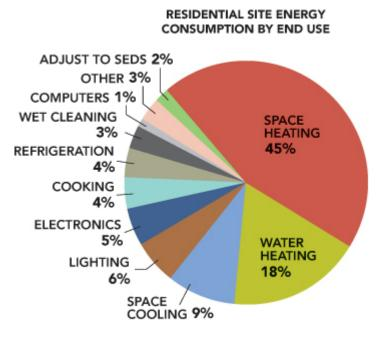


Figure 1. 2008 residential buildings primary energy use (Building Energy Data Book 2010)

Investments in energy efficiency can also save money and create jobs. According to the Middle Class Task Force (2009), home energy upgrades can help people save money by lowering their utility bills. By encouraging nationwide weatherization of homes, workers of all skill levels will be trained, engaged, and participate in ramping up a national home energy upgrade market. Across the European Union, case studies indicate that an additional €1 million (\$1.37 million⁵) of investment creates 8–14 person-years of direct employment; indirect employment effects contribute 9–40 more person-years (Impetus Consulting 2009). Fei Liu and Emrath (2008) estimated that the impact of residential remodeling is 1.11 jobs and \$30,217 in taxes from \$100,000 spent on residential remodeling.

Despite the many potential benefits, as well as public and utility investments, home energy upgrades do not comprise a large part of the overall home improvement market. Residential energy efficiency is the most complex method to reduce greenhouse gas emission to deliver because the market failures are many and transaction costs are high (Climate Change Capital 2009). The key reasons energy efficiency investment is not being delivered are:

- The opportunity is highly fragmented.
- The energy efficiency assets are nonstatus, low-visibility investments that are not properly valued.

There are very significant barriers to mobilizing the investment in home energy upgrades, including the "hassle factor" (the time and effort required to identify and secure improvement

⁵ On September 13, 2011.

works), access to and the opportunity cost of capital and split incentives. Other reasons include lack of consumer buy-in, that green jobs and energy efficiency have become controversial, and that there is currently minimal or no increase in home value from the energy upgrades.

2 Approach

A literature review identified publications, including reports, articles, and presentations available on the Internet, which are related to existing home energy upgrade market delivery approaches.

There are many ways to classify market delivery approaches for the contractors who provide home energy upgrades. In this report, the models were characterized from the perspective of service delivery. Alternative ways to characterize them could include company ownership, original trade, or size.

Input was provided through a series of interviews and exchanges with subject matter experts (contractors, consultants, program managers, manufacturers, trade organization representatives, and real estate professionals). They identified the current approaches and technical barriers, gaps, and opportunities that need to be addressed by the technical community, including DOE's Building America program.

3 Home Energy Upgrade Market Delivery Approaches

We define a market delivery approach as "how a company makes money."⁶ A market delivery approach makes more money through either increasing the number of jobs or streamlining operations to make more money. There is an important distinction between certain stakeholder activities, such as rebates and other incentives, and contractor/rater approaches. In the context of this report, programs⁷ that create incentives and rules for the home energy upgrade industry are not market delivery approaches, but potential enablers of the actual approaches of raters and contractors. Also, although home energy upgrades can be do-it-yourself projects, this method does not involve contractors⁸ and is thus not included in this report.

Appendix A includes information about Building America research and efforts related to home energy upgrade market delivery approaches. Appendix B describes other information related to the approaches, including supply chain and value network.

Thomas et al. (2004) reported a survey of home performance contractors with a resulting development of a comprehensive set of protocols. After a screening process, 16 contractors deemed successful were selected to provide representation across a range of company sizes, market delivery approaches, and geographic locations and were interviewed for the article. The interviewers collected information about business, marketing, and technical practices, contractor perception of consumer concerns, and sources of training information. Many were not necessarily doing "whole-house" installations and many who might aspire to do true whole-house upgrades were often trapped by limitations of their current models and habits.⁹ These contractors tended to focus on installing performance-tested improvements that were typical in their line of business, whether HVAC or envelope related. Knight and Thomas (2004) highlighted the results and wrote about strategies whole-house contracting businesses need to consider adopting to see strong growth.

Rogers (2004) pointed out that:

There are probably as many potential home performance business models¹⁰ as there are contractors. This continuum of business models is framed by two end points – the home performance consultant and the home performance contractor. The consultant provides a third-party evaluation, recommendation, and perhaps post-installation verification, but he or she doesn't install the improvement measures. The contractor does it all.

This issue of *Home Energy* (July/August 2004) magazine offers several articles showcasing different approaches to the home performance industry.

Knight (2006) presented about the different market delivery approaches for upgrade home performance delivery in California. The author classified approaches in a spectrum from

⁶ Frantzis et al. (2008) defined business model this way when investigating photovoltaics market delivery approaches.

⁷ Utilities and local jurisdictions run programs in given territories with specific objectives. They create incentives and rules for the home energy upgrade industry.

⁸ Manufacturers and retailers are still involved.

⁹ NAHB Research Center conducted remodeler focus groups that pointed out that lack of funding for a homeowner is most often the reason for not doing a whole-house energy upgrade.

¹⁰ To avoid confusion, the term *market delivery approaches* is in use in this report instead of *business models*.

independent "home performance consultant" plus contractor allies to a comprehensive one-stop shop, called the "home performance contractor." Between these are hybrid approaches with mixes of in-house capacity, subcontracting, trade alliances, and referral networks. The author pointed out that in reality the actual contractors are:

- Fully integrated contractors/testers
- HVAC contractor/tester with subcontractors
- Remodeler/tester with HVAC subcontractors
- Marketing/testing firm with affiliated contractors.¹¹

He also pointed out that at the time he had not been able to find any test-only consultants.

Home Energy (2006) published a special issue on "Home Performance." The issue, sponsored by Home Performance with ENERGY STAR (HPwES), included articles discussing different aspects of home performance contracting: overview, marketing, sales, examples, business opportunities, growing a business, etc. *Home Energy* (2009) revisited market delivery approaches, publishing "Home Performance Contractor's Business Development Guide." Marketing, sales, business operations, and business growth were the main sections, which included multiple articles written by experts.

Four major market delivery approaches that operate in the residential upgrade market were identified:

- Consultant or independent assessor
- General contractor
- Trade contractor
- Whole-house energy upgrade contractor.

There are variants and hybrids of these models, with subtle differences in ways that many other models could be described. For example, a general contractor may operate as an aggregator of small contractors and raters or a general contractor may simply be a remodeler who does much of the work and subcontracts pieces as needed. Additionally, Booz & Company and RW Ventures (2009) identified two additional models: Non-Governmental Organization (NGO) Aggregator and Big-Box Retailer. For the most part, a NGO aggregator tends to operate under programs. A Big-Box Retailer works either as a general contractor or a trade contractor, depending on the model. Thomas et al. (2004) described a typical home energy upgrade market delivery approach as one containing the following elements:

- Marketing
- Selling the energy assessment
- Conducting the assessment
- Making savings projections
- Making estimates of installation cost
- Reporting on findings and making recommendations

¹¹ Kornbluth (2011) pointed out that in New York, participation from HVAC contractors and remodelers in the NYSERDA Home Performance with ENERGY STAR program has been much lower than from envelope contractors, and, in fact, was almost nonexistent during the first few years of the program.

- Selling the job •
- Installation •
- Testing out. •

Technical gaps and barriers may apply to several of these elements independently on the market delivery approach taken by the contractors.

3.1 Consultant or Independent Assessor

Under this model, the contractor works directly for the homeowner (or for another contractor)¹² to market and promote the value of independent recommendations. The contractor performs a comprehensive building science-based home assessment¹³. If the homeowner is the client, the consultant also develops a work scope of measures to be conducted, provides the homeowner with a list of recommended contractors to execute the work scope, tests the house after improvements are made, and performs quality assurance for the project. James (2004) provided an overview of the services of one consultant, Keith Williams. The author highlighted the steps that the consultant takes, including the initial assessment. Table 3 lists the advantages and disadvantages of the consultant model.

Advantages	Disadvantages
 Relatively low barrier to entry Moderate capital investment Low operating costs Customers have more confidence in the end product Serves as a third-party expert, overseeing the project and providing immediate independent quality assurance on the work. 	 A large number of customers are needed to sustain this approach. The consultant needs to have a deep and comprehensive understanding of buildings and their systems The product being sold is the solution to specific problems. This could create a liability¹⁴ to correctly diagnose the problems and ensure they are resolved. The consultant has to develop a reliable network of competent and willing contractors.¹⁵ Integrated home upgrade contractors can undercut the independent consultant's home audit price easily; the result is that this approach is rarely used.

Table 3. Advantages and Disadvantages of the Consultant Model

The investment to start as a consultant involves acquiring test equipment, computer, software (business and building modeling software), training, and certifications.

¹² When programs are used, the consultant or independent assessor might work for the program manager (the utility, for example).

¹³ The terms *energy audit, evaluation*, and *inspection* are also used. This report uses energy assessment.

¹⁴ Bob Knight noted that in California the general contractor bears all the liability, and he never heard of a liability claim against an independent rater who advised the owner and contractor about what to do. Even so, RESNET offers professional liability insurance to raters and some integrated general contractors also use such insurance. ¹⁵ Some programs might consider this a conflict of interest and prevent any such referrals.

Many professionals operating in this model recommend specific contractors in whom they have confidence and can charge referral fees to the trade contractors that are hired to perform the upgrade. When programs are present, the practice of charging referral fees is sometimes viewed as a conflict of interest and is not allowed (e.g., in Energy Upgrade California¹⁶).

3.2 General Contractor

The general contractor¹⁷ performs a comprehensive building science-based home assessment, develops a work scope, and sells the job. Also, they subcontract all the trades involved in the upgrade. If a program is involved, the general contractor processes the paperwork involved and tests the house after the upgrade was performed. Table 4 lists the advantages and disadvantages of the general contractor model.

Low start-up cost (similar to the consultant Select	
 model) Low overhead Reduced liability (shared or transferred to subcontractors) Not bound to specific installers No employees to manage The network of subcontractors can be a good lead source Profit Profit Profit Profit Mana challe Prometer 	cting good installers may be challenging. Its have to be shared with installers uction scheduling is more complicated, use the work has to be accommodated by ontractors' schedules. Ity control and quality assurance are more ult to manage. aging service and call-backs can be enging e to customer confusion/dissatisfaction with e many trades and people on the job.

Table 4. Advantages and Disadvantages of the General Contractor Model

The investment to start is similar to that of the consultant model.

3.3 Trade Contractor

The trade contractor provides a comprehensive building science-based home assessment and develops the work scope and offers some, but not all, of the services required to perform comprehensive whole-house work. The services depend on their original trade, usually adding services to their original services. Many trades could be involved, but more typical ones are HVAC and insulation. After all the services are performed, the contractor usually tests the house to verify its performance after the upgrade. Table 5 lists the advantages and disadvantages of the trade contractor model.

¹⁶ See <u>https://energyupgradeca.org/statewide_for_contractors</u>

¹⁷A general contractor is usually a builder or remodeler who performs much of the work, hiring specialty contractors as needed. For our purposes, such a contractor would be accommodated by the trade contractor model.

Advantages	Disadvantages	
 Provides a point of entry to home performance contracting that allows for a phased approach to delivering whole house services. Services delivered in house provide greater control over quality. There is higher profitability on in-house work. Easier to schedule in-house jobs. Easier to manage service on in-house jobs than in general contractor model. Subcontractors can be a valuable lead source. 	 Selecting good installers may be challenging. Profits have to be shared with installers. Production scheduling is more complicated, because the work has to be accommodated by subcontractors' schedules. Whole-house performance is more difficult to ensure. Managing service and call-backs can be challenging.¹⁸ 	

Table 5. Advantages and Disadvantages of the Trade Contractor Model

Alliances of different trades and remodelers who add energy efficiency upgrades to their offerings usually work under this model. Efforts are in place to understand how to transition HVAC and remodeling contractors to whole-house energy upgrade contractor (see Appendix A).

3.4 Whole-House Energy Upgrade Contractor

This model is the full-service, or home performance contractor. Services offered include insulation, air sealing, and HVAC services, all with installers and technicians who are employees. In some cases, the company also offers window and door installation services. Table 6 lists the advantages and disadvantages of the whole-house energy upgrade contractor model.

Advantages	Disadvantages
It has the highest profit potential.	• There is a higher overhead.
 Most control over quality of work 	There are more employees to manage
 Easier to schedule and coordinate multiphase projects. Easier to manage service and callbacks. The diversity of services provided helps to even out the natural demand cycles. One stop service from a customer perspective Prone to higher satisfaction. 	• There is less flexibility in mix of jobs. Unless the field staff is cross-trained, a backlog needs to be maintained for all services delivered. ¹⁹

Table 6. Advantages and Disadvantages of the Whole-House Energy Upgrade Contractor Model

¹⁸ Because of multiple contractors involved, good documentation is necessary to identify who performed the work that created issues to prompt call-backs.

¹⁹ Many contractors in this field also do other work, such as simple HVAC installations or repairs, so there may be more flexibility than one might expect.

4 Technical Barriers, Gaps, and Opportunities

Our main objective is to identify technical barriers, gaps, and opportunities that are associated with the home energy upgrade market delivery approaches. Classifying them as technical and nontechnical (for example, operational) is sometimes challenging. For this report, gaps, barriers, and opportunities²⁰ are considered technical if they can be either addressed or developed by the Building America program participants (national laboratories and teams). Nontechnical barriers, gaps, and opportunities were identified and are listed in Appendix C. These also need to be addressed for the success of home energy upgrades, but are beyond the scope of this report. It is important to note that many professionals who were interviewed for this report believe the nontechnical issues are more urgent than the technical gaps and barriers.

The barriers, gaps, and opportunities listed here were identified through interviews with individuals representing organizations that work directly on home energy upgrades: contractors, assessors, manufacturers, researchers, consultants, trade organizations, etc. (see the Acknowledgements section).

The technical barriers and gaps that affect all the approaches are identified in Section 3.

Table 7 lists the technical barriers, gaps, and opportunities associated with energy assessment; Table 8 lists those elements for energy upgrades.

²⁰ In some cases, barriers and gaps may be non-technical but have associated technical opportunities, so they are included in the report. Such case include discussions.

Technical Barrier or Gap	Opportunities	Description
Software-based energy analysis of inefficient existing homes tends to over- predict pre-upgrade energy use and resulting energy savings. There are significant uncertainties in the energy use and energy saving predictions estimated by software tools, caused by the inputs collected at the energy assessment and the algorithms used in the tools. Particularly in inefficient existing homes, energy use predictions tend to be higher, causing the prospective energy savings from a home energy upgrade to be over-predicted (Polly et al. 2011). Investors may be reluctant to invest in the home energy upgrade industry when uncertainties are present. The estimated	Address software inaccuracy issues	Develop research to identify and address software inaccuracy issues. This involves inputs and the algorithms related to analysis tools. To address input issues, investigate and improve the energy assessment process (data collection, questions asked to the homeowner, utility consumption data, etc.). Software models and solution processes can be improved by isolating specific issues and comparing them with laboratory experiments and field tests. Large-scale comparisons between predictions and actual energy use and savings in upgraded houses are necessary to continuously improve tools. ²¹ Determine the minimum requirements for the initial energy assessment to make it cost
energy savings from a home energy upgrade are uncertain even when the simulations are calibrated using prior year's energy use.	type and vintage, and other characteristics.	effective. It is important to determine if an initial assessment is needed. Require safety measures and create a risk management approach to face issues that are less likely to have catastrophic effects. Expand the certification procedures,
	building energy simulation tools.	particularly adding empirical base tests to build trust in software predictions. Stakeholders are more interested in large-scale comparisons with empirical data than in software-to-software comparisons.

Table 7. Energy Assessments: Technical Barriers, Gaps, and Opportunities

²¹ It is important to note that comparing predictions to actual energy use for asset improvements also presents issues.

Technical Barrier or Gap	Opportunities	Description
Building characteristics and utility billing data from actual houses have not been available in large scale for comparing software predictions with metered data. Building energy simulation tool developers have limited access to energy use data from properly characterized houses to compare the predictions made using their tools with the actual energy use of the houses. This gap prevents software tool developers from improving their products based on actual houses. ²²	Build a data-driven actuarial-based performance standard to test and verify savings accuracy.	A specific certification procedure could be created where an actuarial-based performance standard for savings predictions could be built. Instead of a pass/fail test, the standard would lead to accuracy uncertainties based on error propagation of all the elements of the prediction.
	Obtain data from very well-instrumented houses	To address specific issues in building energy software tools, very well-instrumented and very well-characterized laboratory houses may be necessary. Side-by-side test houses where specific issues can be tested would provide additional data for improving house diagnostics and energy saving predictions.
	Investigate the possibility of displaying the Residential Energy Consumption Survey data by major climate zone	Currently the RECS data are displayed by regions (West, Midwest, South, and Northeast) that include multiple climate zones. Displaying the data by climate zone (Building America) would make the survey results more useful, because climate is a major driver for energy use. Bars stacked side by side show distribution of use by zone and the zone-to- zone comparison of total and end use.
	Expand NREL's Field Data Repository	Continue to collect building characteristic and energy use data to feed into the Field Data Repository in development at NREL, where field data for many residential buildings are collected and stored. The information collected in the field includes the building characteristics that are relevant to energy analysis, as well as metered utility data. The range and resolution of the field data are determined according to established field data collection procedures from labeling, rating, scoring, and upgrade

²² It was pointed out that, while not a technical barrier, utility data confidentiality poses difficulties to obtain data.

Technical Barrier or Gap	Opportunities	Description
		efforts. This information must cover a wide range of residential building types and occupants and span each DOE climate region. When energy improvements are made, building descriptions and utility bill data also cover pre- and post-upgrade conditions (Polly et al. 2011).
	Create open data repositories where homeowners can add the characteristics and energy use of their homes	This could be an expansion of EPA's Home Energy Yardstick, but metrics could be more local if data are available. ²³ There may be privacy issues, but the availability of energy use per neighborhood of similar houses may indicate whether a house consumes a lot of energy. If people have an incentive to add their houses to the repository and quality control to make sure data entry errors can be corrected, professionals and homeowners can identify issues with large energy use. It is important to keep homeowner input data separate from data gathered by professionals.
Building energy simulation tools cannot be updated immediately when a new technology is developed.	Investigate alternatives not involving building energy simulation tools to evaluate new technologies.	An example is the use of actual energy bills before and after the installation of new technologies to justify their implementation.
Many energy ratings are based on building energy simulation tools, so new technologies that are not currently modeled by the tools are not given proper credit and the ratings do not reflect associated energy improvements. This barrier may discourage investment in and adoption of new technologies.	Develop collaborations between industry and software developers to create software solutions in parallel with the development of new products and technologies.	Investigate ways to foster collaboration between innovators and software developers to develop software solutions for new technologies as soon as issues related to intellectual property are no longer present. The development of simulation tools can take place in parallel with third party testing to make sure their use is safe and advantageous.

²³ Home Energy Saver Pro user input data could also be used here.

Technical Barrier or Gap	Opportunities	Description
Nonenergy benefits are not easily monetized.	Investigate ways to monetize nonenergy benefits	In commercial buildings, comfort has been associated with workers' productivity
Because energy benefits can be monetized, a return-on-investment calculation is usually performed and often becomes the central piece on selling upgrades. Usually, however, upgrades are driven by benefits that are not energy-related. Because they are difficult to monetize, they do not register in a return-on- investment comparison. Additionally, comprehensive energy upgrades often require investments that are not directly attributed to the energy savings technology. (i.e., roof replacement or electrical rewiring at time of insulation). When these costs get rolled into investment analysis this makes the energy improvement appear to be a poor investment if only the energy savings are considered.		(Clements-Croome and Baizhan 2000), so comfort could be monetized. Houses may have other proxies that could be developed for measuring nonenergy benefits in dollars. Determining metrics to address other benefits of saving energy, such as environmental, health, livability, durability, etc. would be of interest There is also some evidence in the new construction market indicating higher values for green houses, which may become a leading indicator for home energy upgrades.
Initial house assessment is time- consuming and expensive. Performing a house assessment involves a series of tests and evaluation of the utility bills to determine where energy is used and if there are safety and durability issues that need to be addressed. A big part of the assessment is the post-data collection effort to estimate the best upgrade scopes, run the model, and submit the analysis for approval. While contractors have different ways to conduct the assessment, it is usually	Work with utilities to create energy use metrics available by specific territories	Privacy issues may limit the availability of specific house energy use, but creating overall energy use metrics by territory (ZIP codes, neighborhoods, etc.) could provide enough information for professionals and homeowners to identify larger than normal energy use. Examples are minimum, maximum, and average energy consumption by fuel per neighborhood, square footage, house type (one- or two-story), and age of a home. These metrics could be published as part of utility bills or available online.
expensive and, as expected, not every assessment results in contracts to perform upgrades.	Develop alternative means of home assessment that require less effort, such as smart meter data and surveys to identify major savings opportunities.	Conduct research to determine the useful information that can be extracted from frequent (e.g., 15-minute interval) data, such as high energy users, large energy uses, and high baselines. Determine how to couple gas metering to electricity smart meters and other technologies.

Technical Barrier or Gap	Opportunities	Description
	Focus on larger neighborhoods with fewer house models	Some neighborhoods have a limited number of models that are representative of multiple houses. ²⁴ Conduct a detailed assessment on a few houses in a neighborhood, identify the specific upgrades and issues that are likely common, and approach each house type as if the issues identified are common. This would limit the number of comprehensive assessments that need to be conducted.

²⁴ Dick Kornbluth pointed out that the "larger neighborhoods with small number of house models" tend to be newer housing stock: neighborhoods with older and more varied housing stock have the most energy-inefficient houses. On the other hand, Duncan Prahl noted that in many parts of the country production builders have been operating since the early 1900's.

Technical Barrier or Gap	Opportunities	Description
Comprehensive energy efficiency upgrades require large initial capital investment. ²⁵ Some jobs that include air sealing, insulation, windows, and equipment replacement may cost tens of thousands of dollars. Also, the real estate transaction process as it currently exists does not typically result in increased values for houses with comprehensive home energy upgrades, possibly discouraging some homeowners from installing energy efficiency measures.	Create plans for staged energy upgrades instead of an all-or-nothing approach	Rather than offering only an all-or-nothing approach, there is an opportunity to create an upgrade plan for the house with deeper energy savings in mind. This is related to an event- driven plan: a series of events are predicted during the life of a house, including mechanical equipment failures and external siding and window replacements. Such events should be accounted for in the home energy upgrade plan. Ideally, the plan should be somehow attached to the house, not to the homeowner, so when the house changes ownership, the new owners can consider the plan. There is an opportunity to create this connection: house manual that is part of the house closing, Internet, stickers on major appliances, windows and siding, etc. HVAC contractors could benefit significantly, because they make frequent visits to the house to perform
	Create module/packages/components that can stand alone	maintenance.Related to the plan for staged energy upgrades, packages of measures could be created that would go as deep as one can afford at a given moment, keeping in mind the goal of deeper savings. This should also consider the event-driven replacements (broken air conditioner, furnace, water heater, damaged roof, siding, etc.). Wigington (2010) discussed this opportunity in detail.

Table 8. Energy Upgrades: Technical Barriers, Gaps, and Opportunities

²⁵This is not a technical barrier per se, but some related technical opportunities are presented later. Opportunities related to financing the upgrade are not presented because they are nontechnical. For information about financing efforts, refer to Appendix A.

Technical Barrier or Gap	Opportunities	Description
Specific housing types in certain areas are challenging for upgrade solutions Neighborhoods are typically developed in waves over time. An area may have been developed in an era when typical construction was such that upgrades may be challenging. For example, masonry walls were usually not insulated, so trying to add insulation creates dilemmas for the contractor and the homeowner (space constraints inside and appearance outside). Other examples include air sealing of split-level homes, how to deal with crawlspaces, slabs, and foundations.	Develop technical solutions for specific housing types and issues with clear recommendations based on climate	Many viable solutions have not been documented and tested in large scale. Issues considered here are the ones that, if resolved, could significantly enable some of the home energy upgrade market delivery approaches. The opportunity is to identify major issues that are barriers in specific regions and create a process to address the issues so the improvement can be included in a home energy upgrade.
Recently installed mechanical equipment prior to a deep energy upgrade When deep energy upgrades are being considered for a house that had mechanical equipment recently installed, issues may arise: with significant air sealing and insulation increase, the equipment may be oversized, atmospherically vented appliances are risky with significant air sealing jobs, systems are installed in locations that are not within the home's thermal/pressure boundary in heating climates. Replacement is usually a difficult option to discuss with the homeowner, who recently paid for the equipment installation. Contractors expressed interest in alternatives that would involve changes to the installed equipment without replacing it. This problem is less significant with variable speed ²⁶ , two-stage gas furnaces that can adapt to reduced load, but a problem with other equipment.	Investigate the best solutions to accommodate recently installed equipment after an aggressive enclosure upgrade is executed	Determine if there are practical ways to downsize equipment after an upgrade takes place: for example, can it be done to an air conditioner in a hot and humid climate, so it does not short-cycle after the cooling load is significantly reduced? Identify packages of measures that need to be included in an energy upgrade when the air conditioner is not replaced (for example, is a dehumidifier necessary?).

²⁶ However, the ducts and register do not vary in size, which may create comfort problems

Technical Barrier or Gap	Opportunities	Description
Air sealing existing homes is challenging There are no standard practices to air seal existing homes to very low infiltration levels (to the point that mechanical ventilation becomes necessary) when the upgrade is not a gut rehab. With no access to the cavity, comprehensive air sealing tends to be limited to the attic: it reduces infiltration in the house, but not sufficiently. Even experienced contractors using infrared, a blower door, and dense pack insulation techniques do not always get two- and three-story homes down to the level where ventilation is recommended. This is due in part to three-dimensional interstitial air leakage between interior and exterior walls and floors (Wigington 2010).	Investigate solutions and develop protocols for deep air sealing existing homes	Investigate solutions to air seal existing homes to very low infiltration levels. Document the necessary steps that need to be followed to achieve such infiltration levels.
There are no common acceptable practices to install additional insulating sheathing when residing a house. Installing external foam insulation before residing a house is a great opportunity to improve enclosure efficiency,27 but it lacks common acceptable practices that have been tested and documented. For example, manufacturers of cladding systems and exterior insulation materials often limit thicknesses to 1½ in. with their warranties, which may be an issue in cold climates when ideally the levels of external insulation could be over twice that thickness. Additionally, contractors need standard practices to deal with openings (windows and doors) when installing additional siding.	Develop solutions to install additional board insulation prior to residing a house	Investigate solutions for attaching foam board externally to the framing, including protocols for installation. In developing solutions, one should consider how to attach the cladding to the insulation and how the water management of the assembly will be accomplished. Work with the siding manufactures to include specifications for external insulation that exceeds the current standards and incorporation of standard practices for windows and doors when extended insulation material thickness exceeds 1-1/2".

²⁷ Insulating sheathing maintains the structural elements of the home at a warmer temperature reducing the risk of condensation and freeze thaw (masonry walls).

Technical Barrier or Gap	Opportunities	Description
Reducing miscellaneous electric loads is challenging.	Use miscellaneous electric loads as an opportunity to address the effects of occupant behavior on energy consumption Develop better load monitoring and automated controls, such as smart occupancy-sensing shutoffs on plug strips, for miscellaneous	Energy use from miscellaneous electric loads is directly related to home occupant behavior. High energy consumption creates an opportunity to discuss the effect of that behavior in the utility bill and ways to reduce it. Identify commercially available plug load controls and field test them to document their benefit. Field tests of solutions are necessary
There are no common practices for homeowners to convert garage spaces into living spaces. Homeowners are choosing to use their attached garage spaces as living space and often do so with little to no change in the physical structure to improve the thermal envelope. These homes rank among the highest energy users and often accommodate space heating portable with resistance electric wall heaters. Furthermore occupants have been found to be in a dangerous combustion safety environment and don't know it.	electric loads. Investigate solutions and develop protocols for appropriate conversion of garage spaces to living space	to document their effectiveness. Beyond homeowner education on how expensive and potentially dangerous it is to live in a garage space without proper envelope treatment; contractors need a set of common standards for how to best convert garage spaces into livable space. Recommendations for how to best seal the space as well as assure indoor air quality, health and safety are both important especially when water heaters are located in the garages.

5 Conclusions and Next Steps

This report identifies technical gaps, barriers, and opportunities that are related to market delivery of home energy upgrades. These were identified through literature search and interviews with subject matter experts and they will support the DOE planning process.

Key conclusions from this work include:

- Major barriers have been identified for large-scale market delivery of home energy upgrades. This report concentrates on the technical barriers and gaps, recognizing that many barriers are nontechnical. Addressing the technical barriers identified in this report would support the goals of delivering large-scale home energy upgrades to the market. Building America will coordinate closely with other programs to ensure that all issues are addressed.
- The majority of the technical barriers and gaps occurred in two areas: energy assessment and energy upgrade. Along with these barriers and gaps, opportunities were identified in the literature or suggested by professionals during interviews, with the vast majority of them being the latter.
- Issues associated with energy assessment are on:
 - a. Software-based energy analysis related to the Analysis Methods and Tools Standing Technical Committee.
 - b. Access to building characteristics and utility billing data related to the Implementation Standing Technical Committee.
 - c. Assessment needs related to three standing technical committees: Analysis Methods and Tools, Testing Methods and Protocols, and Implementation.
- Gaps and barriers associated with upgrades are centered on specific measures, such as:
 - a. Mechanical equipment related to Hot Water Standing Technical Committee and Space Conditioning Standing Technical Committee.
 - b. Air sealing and insulating sheathing related to Envelope Standing Technical Committee.
 - c. Miscellaneous electric loads related to two standing technical committees: Lighting, Appliances, Miscellaneous Electric Loads and Home Energy Management.
- Four key contractor market delivery approaches were identified:
 - Consultant or independent rater
 - Trade contractor
 - General contractor
 - Whole-house energy upgrade contractor.

There are variants and hybrids of these approaches and a combination of approaches may be necessary to deliver home energy upgrades.

• Since a home energy upgrade involves both an energy assessment and the upgrade itself, the barriers and gaps identified in this report apply to all the market delivery contractor approaches.

These findings will serve as a resource to the Building America teams conducting research in the area of home energy upgrade market delivery (see Appendix A). It will also provide input into the Building America Strategic Plan. Specific items that are associated with Standing Technical Committees will be communicated to them directly for further consideration.

6 References

Barbour, E. (2011). Personal communication.

Booz & Company and RW Ventures. (2009). Chicago Retrofit Strategy: Supply Side Constraint Sub Team. Final Report and Recommendations, Presentation to the Whole Home Retrofit Working Group.

Building America. (2010). "Building America Best Practices Series: Retrofit Techniques & Technologies. Air Sealing: A Guide for Contractors to Share with Homeowners," Pacific Northwest National Laboratory & Oak Ridge National Laboratory, Accessed May 31, 2011 at http://apps1.eere.energy.gov/buildings/publications/pdfs/building_america/ba_airsealing_report.pdf.

Building Energy Data Book, 2010. Accessed June 27, 2011 at <u>http://buildingsdatabook.eren.doe.gov/default.aspx</u>.

Burdick, A. (2011). "Final Expert Meeting Report: Transitioning Traditional HVAC Contractors to Whole House Performance Contractors." DOE/GO-102011-3381. Building America website. Accessed September 30, 2011 at

http://apps1.eere.energy.gov/buildings/publications/pdfs/building_america/expt_mtg_hvac_contr .pdf

Clements-Croome, D. and Baizhan, L. (2000). Productivity and Indoor Environment. Proceedings of Healthy Buildings 2000, Vol 1, pp. 629-634. Accessed September 13, 2011 at <u>http://senseair.com/Articles/A8_104.pdf</u>.

Climate Change Capital. (2009). Delivering Energy Efficiency to the Residential Sector: The Case for an Accelerated National Energy Efficiency Scheme. Accessed July 11, 2011, at www.climatechangecapital.com/media/2156/National%20Energy%20Efficiency%20Programme %20Final%2021-05-09.pdf.

Collins, J. (2001). Good to Great: Why Some Companies Make the Leap... and Others Don't. HarperCollins Publishers, Inc., New York, NY.

Fei Liu, H. and Emrath, P. (2008). The Direct Impact of Home Building and Remodeling on the U.S. Economy. HousingEconomics.com. Accessed September 27, 2011 at http://www.nahb.org/fileUpload_details.aspx?contentTypeID=3&contentID=103543&subContentID=171242&channelID=311.

Frantzis, L.; Graham, S.; Katofsky, R.; Sawyer, H. (2008). Photovoltaics Business Models. Golden, CO: National Renewable Energy Laboratory. NREL/SR-581-42304. Accessed May 31, 2011 at <u>www1.eere.energy.gov/solar/pdfs/42304.pdf</u>.

Fuller, M.C.; Kunkel, C.; Zimring, M.; Hoffman, I.; Lindgren Soroye, K.; Goldman, C. (2010). Driving Demand for Home Energy Improvements: Motivating Residential Customers To Invest In Comprehensive Upgrades That Eliminate Energy Waste, Avoid High Bills, and Spur the Economy. Berkeley, CA: Lawrence Berkeley National Laboratory. Report 3960E. Accessed June 27, 2011 at http://eetd.lbl.gov/EAP/EMP/reports/lbnl-3960e-print.pdf.

Granade, H.C.; Creyts, J.; Derkach, A.; Farese, P.; Nyquist, S.; Ostrowski, K. (2009). Unlocking Energy Efficiency in the U.S. Economy, McKinsey & Company. Accessed June 28, 2011 at www.mckinsey.com/en/Client_Service/Electric_Power_and_Natural_Gas/Latest_thinking/~/

media/McKinsey/dotcom/client_service/EPNG/PDFs/Unlocking%20energy%20efficiency/US_e nergy_efficiency_full_report.ashx.

Hinkle, B.; Schiller, S. (2009). New Business Models for Energy Efficiency. California Clean Energy Fund Innovations. Accessed May 31, 2011 at www.calcef.org/innovations/activities/EEbizModels_0309.pdf.

Home Energy. (2006). "Profiting from Home Performance Contracting: A Business Development Guide." Home Energy, Home Performance Special Issue.

Home Energy. (2009). "Home Performance Contractor's Business Development Guide," Home Energy, Home Performance Special Issue, September/October 2009.

Home Performance Resource Center. (2010). Best Practices for Energy Retrofit Program Design: Business Models Recommendations. Accessed June 21, 2011 at www.hprcenter.org/sites/default/files/ec_pro/hprcenter/best_practices_business_models.pdf.

Impetus Consulting. (2009). The Case for Including Energy Efficiency Investment in the Fiscal Stimulus Package. A report for Greenpeace, 30 March 2009. Accessed July 11, 2011, at www.greenpeace.org.uk/files/EE_fiscal_stimulus_Impetus_Report.pdf.

James, M. (2004). "His Own Brand of Marketing," Home Energy, July/August 2004.

Knight, R.; Thomas, G. (2000). Whole House Contractor Team Accreditation: Development of a Feasible Model and Implementation Process. Report WA #2000-17, Contract 400-96-019, Energy Efficiency Division, California Energy Commission. Accessed August 23, 2011 at www.energy.ca.gov/reports/2004-09-09_400-00-031.PDF.

Knight, R.; Thomas, G. (2004). "Strategies for Success: What Business Practices Do Whole-House Contractors Need to Consider Adopting in Order to See Strong Growth in the Coming Year?" Home Energy, March/April 2004, pp. 24–29.

Knight, R. (2006). Business Models for Retrofit Home Performance Delivery. Presented at the 2006 ACI National Conference, May 22–26, 2006, Austin, TX. Accessed June 21, 2011 at www.affordablecomfort.org/images/Events/15/Courses/416/Knight1_TFDHP.pdf.

Knight, R.; Lutzenhiser, L.; Lutzenhiser, S. (2006). "Why Comprehensive Residential Energy Efficiency Retrofits Are Undervalued," ACEEE Summer Session 2006. Accessed June 28, 2011 at www.affordablecomfort.org/images/Uploads/j_aceee_06_neb_final.pdf.

Kornbluth, R., 2011, Personal communication.

Martel, J.C. (2011.) "A Review of Residential Retrofit Programs Offered by Utilities in the Southwest," Accessed September 9, 2011 at <u>www.swenergy.org/publications/</u> <u>documents/Review_of_Residential_Retrofit_Programs_in_SW.pdf</u>.

Middle Class Task Force. (2009). "Recovery Through Retrofi.," Accessed July 11, 2011 at www.whitehouse.gov/assets/documents/Recovery_Through_Retrofit_Final_Report.pdf.

Milken Institute. (2010). Financing the Residential Retrofit Revolution. Financial Innovations Lab Report. Accessed May 31, 2011 at

www.milkeninstitute.org/pdf/FILab_Res_Retrofit_April_20.pdf.

NERI. (2011). Promoting Nationwide Scalability and Sustainability in the Residential Energy Efficiency Sector. National Energy Retrofit Institute, University of Central Missouri. Accessed

September 11, 2011 at <u>www.ucmo.edu/neri/resources/documents/2011.05.05</u> NERI_Promoting_Retrofit_Industry_Whitepaper.pdf.

Plympton, P.; Boman, S.; Logee, T.; MacRae, L.; Pollock, E.; Norton, P.; Hawkins, J. (2008). "Home Performance with ENERGY STAR: Accelerating Energy Efficiency Improvements in Existing Homes," 2008 ACEEE Summer Study on Energy Efficiency in Buildings. Accessed May 31, 2011 at <u>http://eec.ucdavis.edu/ACEEE/2008/data/papers/2_52.pdf</u>.

Polly, B.; Kruis, N.; Roberts, D. 2011. Assessing and Improving the Accuracy of Energy Analysis for Residential Buildings. Golden, CO: National Renewable Energy Laboratory. NREL/TP-5500-50865. Washington, DC: U.S. Department of Energy, DOE/GO-102011-3243. Accessed at <u>www.nrel.gov/docs/fy11osti/50865.pdf</u>.

Riley, D.R. (2011). Personal communication.

Rogers, M. (2004). "Home Performance Contracting – An Important Opportunity." Home Energy, July/August 2004, page 7.

Sweatman, P.; Managan, K. (2010). Financing Energy Efficiency Building Retrofits: International Policy and Business Model Review and Regulatory Alternatives for Spain. Climate Strategy and Partners. Accessed June 28, 2011 at <u>www.climatestrategy.es/index.php?id=19</u>.

Thomas, G.; Knight, R.; Scruton, C. (2004). Charting the Home Performance Contractors Territory. Accessed June 21, 2011 at <u>www.psdconsulting.com/vision/knowledgebase/</u>2004_08_charting_hp_territory.

U.S. Department of Energy. (2009)., National Residential Energy Efficiency Business Model Summit, Summary of the Findings. Accessed June 15, 2011, at www.sentech.org/energysummit/documents/5 Proceedings.pdf.

Wigington, L. (2010). "Staged Approaches for Deep Energy Reductions in Existing Homes." 2010 ACEEE Summer Study on Energy Efficiency in Building. Accessed June 15, 2011 at <u>http://eec.ucdavis.edu/ACEEE/2010/data/papers/2299.pdf</u>.

Appendix A – Current Status of Research and Related Efforts

This appendix provides an overview of the research performed by Building America teams on home energy upgrade market delivery and the many efforts conducted by others in related areas.

A.1 Building America Teams

Building America²⁸ is part of the DOE, Office of Energy Efficiency and Renewable Energy, Building Technologies Program. The Building America program focuses on conducting the systems research required to improve the efficiency of the 500,000–2,000,000 new homes built each year, as well as the approximately 116 million existing homes.

Research from this program accelerates the development of reliable and effective whole-house packages of measures for highly energy efficient new and existing homes that are tailored for each major U.S. climate region. This research can be broadly implemented to reduce risks, increase durability, and provide a reasonable return on investment. These improvements are accomplished through multiscale research, systems development, systems integration, large-scale field implementation and evaluation, and effective communication of key research results and system-based strategies. Recently, the near- and long-term performance targets for Building America have been updated to help guide the energy efficiency of homes past updated code requirements and current standard practices.

Since July 2010, Building America research teams have begun projects that help dramatically improve the energy efficiency of American homes. These highly qualified, multidisciplinary teams work to deliver innovative energy efficiency strategies to the residential market and address barriers to bringing high-efficiency homes within reach for all Americans.

A number of Building America projects are directly related to the technical gaps highlighted in this report:

- IBACOS Transitioning HVAC Contractors to Home Performance Contractors: The team is conducting a research effort to understand business impacts and change management strategies for HVAC companies. IBACOS researchers believe that HVAC companies can implement these strategies to quickly transition from a "traditional" heating and cooling contractor to a service provider for whole-house energy upgrade contracting. Because they have service contracts, which create opportunities for frequent interaction with homeowners, IBACOS researchers believe that HVAC companies are ideally positioned in the marketplace to resolve homeowner comfort issues through whole-house energy upgrades. (Burdick 2011).
- NAHBRC Evaluation of Retrofit Delivery Practices: The NAHB Research Center Industry Team's strategic approach is to identify business models for the remodeling industry that foster remodelers' adoption of energy efficiency services. Remodeling contractors often need additional technical, marketing, and other resources to successfully provide energy upgrades to their customers. The goal is to develop and assemble a set of operating and marketing guidelines and resources for remodelers, similar to the business startup kit, to increase their

²⁸ Visit the Building America website for more information about Building America teams, projects, partners and tools: <u>www.buildingamerica.gov</u>

likelihood for success in expanding their current services to include a comprehensive menu of energy upgrade options. An awareness program is recommended for the future deployment of these resources to hasten the development of this emerging energy upgrade business. During 2011, the NAHB Research Center conducted market research with remodelers to determine the gaps and ways to add energy efficiency upgrades into remodeling projects.

 NELC – Audit Processes and Upgrade Delivery Systems: The National Energy Leadership Corps (NELC), lead by the Pennsylvania State University, researches new approaches to home and homeowner energy audits and assessments that facilitate multiple levels of energy efficiency measures for existing homes including modest and low-cost improvements, extensive energy retrofits, occupant interactions, and the introduction of advanced energy controls and renewable energy technologies. Nontraditional audits types, such as the self and assisted audit, may help mitigate the cost of whole house evaluations.

A.2 Related Efforts

This report focuses on the technical gaps, barriers, and opportunities. Many other efforts are being made to identify market delivery approaches and aspects related to them that are not necessarily technical. They relate to programs, policy, and funding mechanisms for large-scale home energy upgrades.

The contracting industry can thrive only when program, business, and customer goals align. Table 10 shows the potential drivers for actions in upgrades from the perspective of the homeowner, contractor, and program. The Home Performance Resource Center published a report (Home Performance Resource Center 2010) highlighting ways for programs to support private business in home performance. There, it is stated that

"Programs that can best facilitate industry growth will give the industry maximum flexibility to innovate and develop efficient business models; provide consistency and flexibility so businesses (which often work within, outside of, and across programs) are not constantly forced to adapt their business practices to disparate program environments; and include provisions to help companies launch and reduce unneeded barriers to entry."

Table 5. Fotential Drivers for Actions in Opgrades		
Homeowner	Contractor	Program
Healthy house	 Business growth 	Energy savings
Comfortable house	 Diversification 	 Reduced greenhouse gas
 Money savings 	 Mining of client base and 	emissions
 Equipment reliability 	marketing capabilities	• Jobs
Durable house	Callback reduction on all jobs	Minority employment
 Energy use reduction 	• Green	 Reduced peak demand
Smaller carbon footprint		Healthy houses
 Increased appraisal value 		 Improved neighborhood

Table 9. Potential Drivers for Actions in Upgrades

Many efforts related to programs in the literature are underway. DOE invited 75 energy efficiency experts from across the country to participate at the National Residential Energy Efficiency Business Model Summit on May 27–28, 2009, in Washington, D.C. (DOE 2009). The summit provided an overview of how the established program models address known obstacles

to residential energy efficiency, what is or is not working, and whether these models are scalable. Fuller et al. (2010) wrote an overview on what works and does not work in program models. They focused on the program side, but also identified several aspects of home energy upgrades that apply to market delivery approaches, such as:

- Comfort
- Practical investment
- Self-reliance
- Social norm
- Health
- Community engagement
- Contractors (and programs) should target prospective customers carefully.
- Avoid meaningless or negatively-associated words such as *retrofit* and *audit*.²⁹
- Demands on homeowners, particularly around time and effort, must be minimized. Consolidate the number of steps required. Participants drop out with each step and with each time delay.

Hinkle and Schiller (2009) highlighted the need for aggregation to unlock the potential of energy efficiency. These include financial aggregation of projects to improve investor returns, technological aggregation to address multiple upgrade opportunities simultaneously, and geographic aggregation to access the broadest possible range of buildings, engage local support to drive upgrades aggressively, and develop the workforce to make upgrades possible at the scale contemplated by the authors.

The Climate Change Capital (2009) published a briefing note on delivering energy efficiency to the residential sector, making policy proposals in the United Kingdom to upgrade the existing housing stock using a whole-house approach. They proposed the creation of a National Energy Efficiency Program to provide funding, reduce waste in the energy system, and put more money into consumer pockets. It would also lower the cost of meeting 2020 renewable energy targets and insulate the United Kingom against volatile energy prices to meet energy security concerns.

Sweatman and Managan (2010) wrote about financing energy efficiency building upgrades. They proposed an aggregated investments model with four key design features: the creation of a standardized energy efficiency asset, multi-channel origination, on-bill repayment, and the potential for securitization with (or without) government credit enhancement. Although the report concentrates on ideas and regulatory pathways for Spain, many findings may be applicable to the United States.

Milken Institute (2010) is dedicated to financing practices in home energy updates. The report suggests that a public-private collaboration and market acceptance by homeowners must be in place, along with an integrated program and financing design to effectively upgrade America's homes.

Home Performance with ENERGY STAR (HPwES) is a program jointly managed by DOE and EPA to significantly increase energy efficiency in existing homes (Plympton et al. 2008). It promotes whole-house improvements via home performance contracting, including

²⁹ This report uses the terms home energy upgrade and energy assessment instead of retrofit and audit.

comprehensive assessments and building-science based improvements where homeowners and the ENERGY STAR brand are protected by a robust quality assurance program. Additional information on HPwES can be found at

http://www.energystar.gov/index.cfm?fuseaction=hpwes_profiles.showSplash.

Launched in July 2010, BetterBuildings is an initiative to create a self-sustaining market for building energy efficiency upgrades. Forty-one local and state governments, reaching more than 50 communities, received 3-year awards ranging from \$1.5 million to \$40 million, totaling \$508 million. The awardees are investigating innovative models for single/multifamily building upgrades, as well as low income, small business, commercial, farms, and historic buildings. Information about the program can be found at

http://www1.eere.energy.gov/buildings/betterbuildings/.

On May 20, 2011, the BetterBuildings Program held the "What's Working in Residential Energy Efficiency Upgrade Programs Conference" in Washington, D.C. Details about the conference, including the presentations, can be found at

www1.eere.energy.gov/buildings/betterbuildings/whats_working_conference.html.

In addition to driving demand, financing, and workforce development initiatives, BetterBuildings is collecting data and performing evaluation of the different programs. Related to technical gaps, barriers, and opportunities that is the core of this report, BetterBuildings is:

- Collecting critical data to identify what works—and why—in the programs being conducted by the awardees.
- Evaluating estimated and actual energy savings.
- Identifying cost-effective packages.

The Better Buildings Operational Models Best Practices Guide combines the lessons-learned from Better Buildings grant recipients, data from research studies, and insights from private sources into operational models that pave the way to a sustainable energy efficiency market. These operational models can help inform Better Buildings grant recipients, program administrators, contractors, and retail companies seeking to expand their services in the home performance market.

Another initiative being conducted by DOE and EPA is the State and Local Energy Efficiency Action Network, a state and local effort facilitated by the federal government. It helps states, utilities, and other local stakeholders take energy efficiency to scale and achieve all costeffective energy efficiency by 2020. This initiative has engaged diverse stakeholders in the development and implementation of eight energy efficiency roadmaps, one of which is on "Residential Building Retrofits." Information about this working group can be found at www1.eere.energy.gov/seeaction/residential_retrofits.htm.

Efforts are also being made to mobilize a well-trained national energy upgrade workforce. DOE is working on Workforce Guidelines for Home Energy Upgrades to foster the growth of a highquality residential upgrade industry and a skilled and credentialed workforce. Details about this effort can be found at <u>www1.eere.energy.gov/wip/retrofit_guidelines.html</u>.

Appendix B – Supporting Material

This appendix provides information related to the market delivery approaches and may be useful for individuals conducting research related to the approaches. The supply and value chains and the elements of the approaches are included here.

B.1 Home Energy Upgrade Supply Chain and Value Network

Booz & Company and RW Ventures (2009) developed a value chain under a Chicago Retrofit Strategy, which was presented on June 25, 2009. Their objectives were to determine whether potential supply constraints were market barriers and to identify opportunities. They found that instead of supply constraints, there were demand-related challenges. The authors identified an upgrade value chain that they used to inform their approach.

Figure 2 shows the actions associated with a home energy upgrade from both demand and supply perspectives.

Figure 3 identifies the key players in each step. Many players are involved in the process, particularly from the demand perspective, and depending on the approach, the auditor (energy assessor), the contractor, and the subcontractors may be independent or part of the same entity...

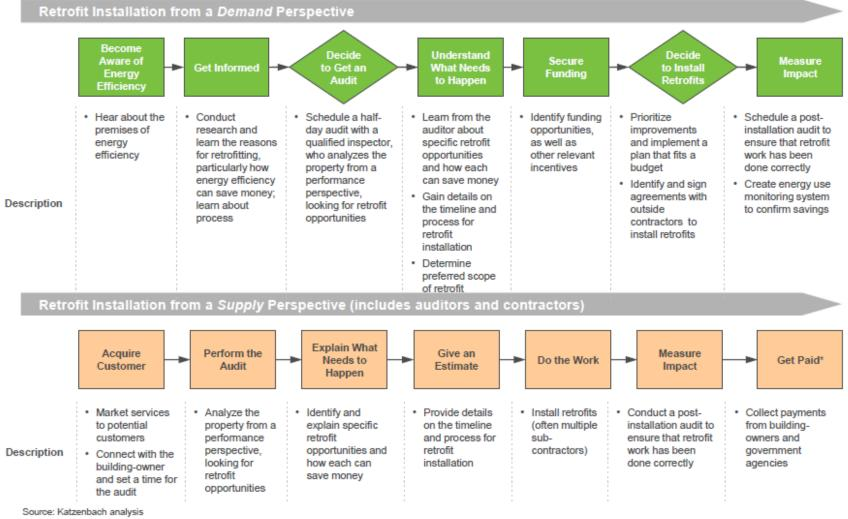
The NELC team (Penn State) developed a home energy upgrade information map and value chain (see Figure 4).

B.2 Elements of Home Energy Upgrade Market Delivery Approaches

The necessary elements of home energy upgrade market delivery approaches vary depending on how the business is structured. Here is a small compilation of the information that was made available in the literature or through interviews.

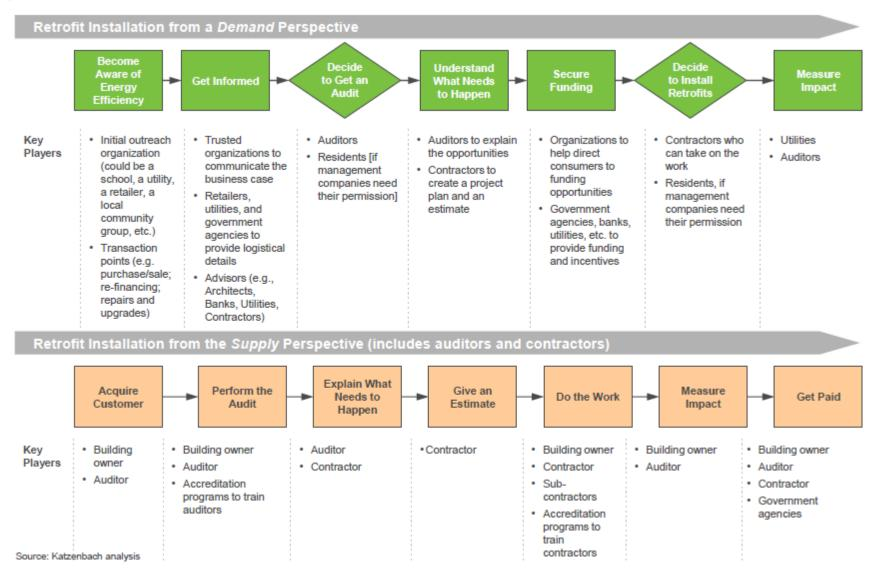
Thomas et al. (2004) described a typical home energy upgrade market delivery approach as one containing the following elements:

- Marketing
- Selling the inspection
- Conducting the inspection
- Making savings projections
- Making estimates of installation cost
- Reporting on findings and making recommendations
- Selling the job
- Installation
- Testing out.



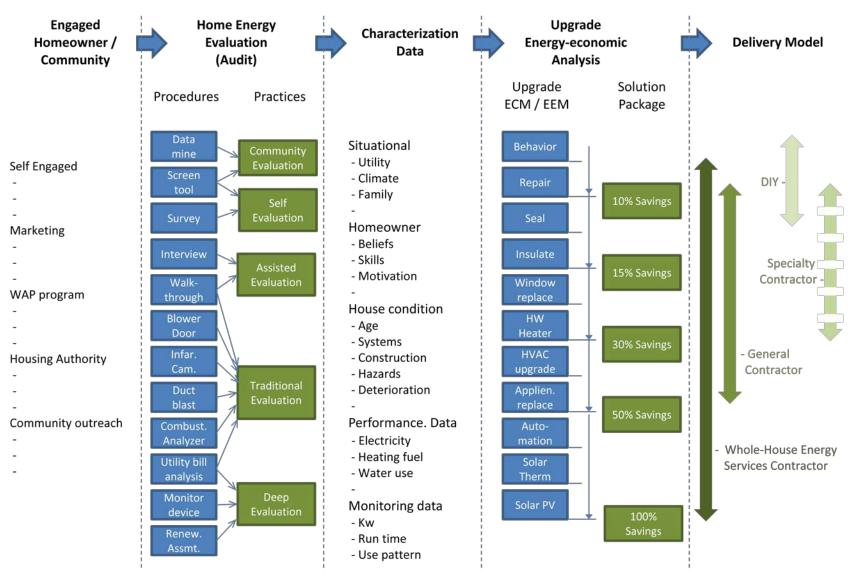
* Payment may happen at other points during the process, not necessarily as the last action in the sequence.

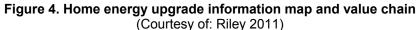
Figure 2. Actions associated with a home energy upgrade (Courtesy of: Booz & Company and RW Ventures 2009)











Barbour (2011) identified six required elements of market delivery approaches for a successful endeavor in the residential upgrade market:

- Marketing/consumer education creates demand using government and private resources to reach consumers.
- Financing enables consumers to pay for improvements (where applicable), including using "pipes and wires" charges to fund a revolving fund.
- Financial incentives for consumers and contractors to encourage upgrades, where programs are available.
- Products manufacturers supplying ample quantity to meet demand.
- Sales and installations companies installing energy efficiency technologies in homes.
- Ownership identifies who benefits from the market delivery approach and therefore will continue to invest long-term and be responsible for the continued success.

Burdick (2011) cites the following operational areas within a Whole House Energy Upgrade Contractor's business:

- Business planning/processes
- Marketing/customer contact
- Assessment
- Sales
- Contract administration
- Production
- Customer service

The National Energy Retrofit Institute (NERI 2011) highlighted the energy improvement designbuild process that is involved in a home energy upgrade. The process has four integrated phases:

- 1. Client Pre-Qualification Phase Inform homeowner about the home energy upgrade process and help secure funds for project
- 2. Design Phase Create a comprehensive plan of energy improvement measures from data collected from the homeowner and the energy audit.
- 3. Build Phase Implement energy improvement measures identified in design phase.
- 4. Project Closeout Phase Ensure quality and safety of work is completed.

Finally, Knight and Thomas (2000)³⁰ created a diagram (Figure 5) that represents the steps contractors must take to successfully evolve into whole-house contractors. The steps are based on analysis of successful whole-house contractors identified across the United States. The model dramatically demonstrates the broad scope of new requirements faced by contractors interested in transforming their businesses to building performance contracting.

³⁰ In August 2011 Bob Knight pointed out that the steps fail to acknowledge all the work and costs the contractor incurs in dealing with the sponsor's incentives and rules.

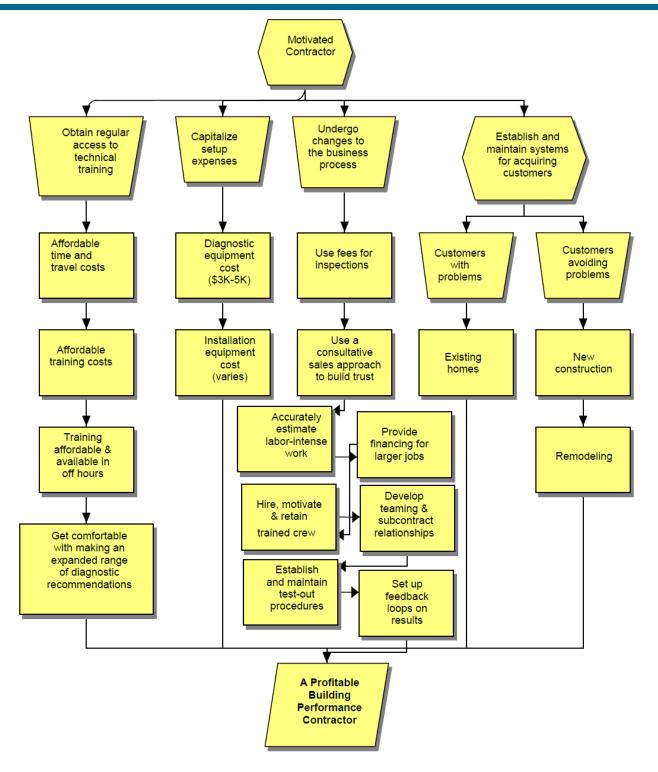


Figure 5. Steps to whole-house performance contracting (Courtesy of Knight and Thomas 2000)

Appendix C – Nontechnical Gaps, Barriers, and Opportunities

As we investigated the literature, we identified some nontechnical gaps, barriers, and opportunities. In fact, many professionals pointed out that the main barriers and gaps they face are not technical. Commonly cited are the lack of demand for home energy upgrades and the difficulty of obtaining financing.

This appendix captures some of the gaps, barriers, and opportunities mentioned by professionals. Table 10 lists operational gaps, barriers, and opportunities; Table 10, educational; and Table 12, program.

Table 10. Operational Gaps, Barriers, and Opportunities		
Gap or Barrier	Opportunity	Description
Lack of demand for home energy upgrades	Not identified.	
Many individuals expressed this as the greatest barrier for their businesses.		
Difficulty obtaining financing for homeowners to pay for home energy upgrades	Not identified.	
Lack of financing mechanisms to perform upgrades was mentioned as a significant barrier.		
Information transfer from initial house assessment to the staff performing the work is difficult ³¹ Usually the initial house assessment takes place many days before any improvement is	Create a hand-off process from the assessment to the implementation of energy upgrades	Use multiple tools to communicate and document the work scope in such a way that the workers implementing the solutions can follow them independently. Technology can be used to manage the process.
implemented and often the two are performed by different individuals. The hand-off process between assessment and execution is not clearly understood. When the work is performed by an individual who did not conduct the initial assessment, ensuring the work scope is properly communicated is a challenge.	Make a "Good to Great" effort	Collins (2011) examined the performance of 1,435 good companies over 40 years and identified 11 that became great, and compared these with good ones to identify the differences. Even with fewer home energy upgrade contractors and programs, a similar effort might be done on the business side of such contractors to identify common best practices.
Contractors do not see utilities as potential customers. Utilities might be interested in purchasing energy efficiency and demand response assets, but there is no developed market where such assets can be traded regularly.	Develop metrics of energy savings and demand response generated by home energy upgrades that can be sold to utilities	Metrics for energy savings and demand response can be created to address the needs of utilities. Establishment of a cap and trade market would provide the platform for home energy upgrades to be monetized and used in a white tag market.

Table 10. Operational Gaps, Barriers, and Opportunities

³¹ This is often technical information, related to specific measures, so some consider it a technical barrier.

Gap or Barrier	Opportunity	Description
Whole-house building science is complex.	Develop simple and clear educational campaigns targeting	Some argue that providing access to factual building science information, demand for home energy
This complexity affects contractors primarily, but is also a problem for homeowners struggling to understand the value of what the contractors is selling. Homeowners do not know how to proceed with all the information they may receive after an assessment is conducted. Contractors may lack full understanding of whole-house building science to identify issues with a house and act to address them. An example would be combustion safety testing, because there is so much variation in what people perceive as a worst-case depression among homes.	homeowners	upgrades would increase. There are challenges in striking the proper balance in this opportunity; homeowners are not interested in technical details, but in solutions to real problems, such as comfort deficiencies. The education needed is on the problems that can be solved with a home energy upgrade, because most homeowners do not realize that anything can be done other than reducing energy use. Individuals are notoriously high discounters of future benefits in justifying an immediate expense or commitments to make fixed payments. More public awareness could create a demand for financing options, which will spur entrepreneurship. Employ DOE, EPA, and Homeland Security resources to educate public on advantages of home energy upgrades
	Create public education videos, audio talks, and permanent or itinerant science museum exhibits showcasing the different aspects of building science	Although related to the previous opportunity, this is a very specific one that can leverage resources from the Building America program. Some team members have videos and demos that could be a starting point to create material and museum exhibits. Social media and YouTube should also be considered as potential distribution venues.
	Contractors should prioritize offering services to early technology adopters, who tend to be more educated and have more resources	Early technology adopters tend to be more open to performing home energy upgrades. Creating mechanisms to identify them, particularly if associated with large energy use, could be prioritized.
	Make the customer engagement process simple and trustworthy	Presenting home energy upgrades as thermal comfort solutions in as simple one stop shop manner by a trustworthy source, with options for how to finance and credentials behind the individuals performing the work, helps enable customers to take next step actions. Third party community based organizations that have the

Table 11. Educational Gaps, Barriers, and Opportunities

Gap or Barrier	Opportunity	Description
		trust of the homeowners are a good collaborative source to disseminate and promote market based solutions.
Specialization in the contractor community results in unfamiliarity with the full potential of energy efficiency technologies. Because whole-house building science is complex, traditional contractors are specialized in their trade. When facing a particular problem, they may rely on their specialization to try to solve it, when in many cases the best solution may be related to some other trade. Most do not understand the whole-house approach.	Expand trade contractor tasks instead of only trying to transform them into a whole-house energy upgrade contractor	Investigate the tasks conducted by the different trades (insulation, HVAC, window, siding, etc.) and identify home energy upgrade tasks that can improve energy efficiency and can be performed by that specific trade. Some professionals expressed concerns about this approach because it can break from a whole-house view of energy use, but others expressed the advantage of transforming the industry slowly and having results right away. So, when remodeling a kitchen, for example, identify home energy upgrade improvements that can be added to the job. Encourage contractor networking and referral among the contractor community for specialty services not provided by the contractor who owns the work scope.
	Develop continuous learning opportunities for contractors	In addition to traditional CEUs in conferences (e.g., ACI and EEBA), continuous learning opportunities could involve website-base mentoring and discussion forums on home energy upgrades. For example, upload accredited training and refresher videos on YouTube.
	Create apprenticeships for contractors	Instead of basing the training of contractors solely on one-week training classes, add an apprenticeship option where contractors can work under the supervision of experienced individuals, much as the plumbing and electrical trades do.
Professionals believe they know their field and do not need new information. Professionals involved in upgrades believe they know everything they need from their specific training and see the solutions only from this perspective. This is particularly true for seasoned installers who have not been trained in building science. There is a lack of understanding of the whole-house approach.	Develop continuous learning opportunities to contractors	In addition to traditional CEUs in conferences (e.g., ACI and EEBA), continuous learning opportunities could involve website-base mentoring and discussion forums on home energy upgrades. For example, upload accredited training and refresher videos on YouTube.
	Create apprenticeships for contractors	Instead of basing the training of contractors solely on one-week training classes, add an apprenticeship option where contractors can work under the supervision of experienced individuals, much as the plumbing and electrical trades do.

Gap or Barrier	Opportunity	Description
	Develop learning opportunities for contractors through the associations they belong to	Work with the local plumbers union, home builders association, carpenters union, window installers association, or local HVAC professional organizations like ACCA, or other trade organizations to bring whole house building science education and awareness to the contractor community. Present the opportunity of cross referral or incorporation of new skills to meet the needs of this market and the value for them to promote their specialty to the weatherization trade contractors.
After a minimum amount of training, individuals start a whole-house energy upgrade contracting business with absolutely no experience.	Develop continuous learning opportunities to contractors	In addition to traditional CEUs in conferences (e.g., ACI and EEBA), continuous learning opportunities could involve website-base mentoring and discussion forums on home energy upgrades. For example, upload
A short training provides an overview of the building science related to the home energy upgrades, but it is a complex topic and houses are different, so the training cannot provide all the possible issues that a contractor will face when assessing problems in a house. Because homes are	Create apprenticeships for contractors	accredited training and refresher videos on YouTube. Instead of basing the training of contractors solely on one-week training classes, add an apprenticeship option where contractors can work under the supervision of experienced individuals, much as the plumbing and electrical trades do.
so different, experience is needed to diagnose atypical issues in homes. A basic training in building science (one week at the most) is not sufficient to provide the tools to diagnose and address problems. There is currently no continuous feedback mechanism for new contractors to have their questions answered. In many cases a contractor may have some trained and certified employees, but some field crews performing the work may not be trained.	Create mentoring opportunities for contractors	Establish market mechanisms or find and establish a method for local professionals that do whole house work to mentor and assist those getting started. Fund appropriate organizations to support new contractors and or conduct on-site installation mentoring and quality control.

Gap or Barrier	Opportunity	Description
Trained and qualified contractors often	Identify and inform homeowners and	The value of certifications is not clear to the
compete against those who perform poor	other stakeholders about good	homeowner making decisions about whom to hire.
work.	certifications for contractors	There is an opportunity to communicate with
Most homeowners are not qualified to evaluate the quality of contractors. Multiple certifications create confusion and low		homeowners and other stakeholders the differences between the available certifications.
bidders that perform substandard work may be successful.	Establish homeowner guides or best practices in selecting a contractor	Include information on what credentials to look for, what happens when cheapest bid is the only goal, encourage homeowners to seek references and ensure the contractor has adequate insurance and appropriate licensing for the work being performed.

Gap or Barrier	Opportunity	Description
Contractors face significant challenges to comply with programs. For the most part, programs create incentives for home energy upgrades, but some have elements that impose difficulties to contractors. Intense documentation is usually cited as a common problem, but others include incentives on initial house assessment for contractors who offer them for free as part of their approach.	Identify areas where programs (government or utility) are in place and create materials that have synergy with the program objectives	Individual contractors already explore this option, but there is an opportunity to create literature that identifies different objectives of typical programs that can be addressed by home energy upgrades. This could provide much better and more detailed information transfer (and analysis, data, recommendations, and standards) for programs around the country.
Contractors have to work with multiple programs with diverse requirements in a given territory. Programs that take place in adjacent territories covered by a single contractor may have very different requirements. Contractors have to create mechanisms to comply with all the programs in the territory they serve, including using multiple software tools and producing specific documentation for each program.	Work with program developers in a territory to coordinate common requirements	When new programs are considered in a territory, work with the program managers of the territory to create common requirements in documentation, software, etc., as much as possible. Martel (2011) highlighted that utility collaboration enables customers and contractors to receive higher incentive amounts. It can also facilitate deeper home energy upgrade projects that involve both gas and electric building systems. She also noted that in the case where utilities implement a joint program (as opposed to separate but coordinated efforts), utilities can benefit from sharing administrative and marketing costs.
	Programs targeted at whole-house improvements need to design requirements in a manner that encourage contractor interaction	No program will be successful if contractors and or customers find its requirements too hard, confusing or timely to comply with. In order for a program to be of value it must consider the contractors who would be driving business under it and their needs.

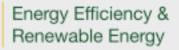
Table 12. Program Gaps, Barriers, and Opportunities



Gap or Barrier	Opportunity	Description
	Programs operating in a market of multiple funding sources for home improvement or multiple utilities need to be mindful of the fit with the offers already available in the market	Programs best serve synergy when the installation specifications and data requirements are consistent. To maximize homeowner participation all efforts should aim to have participation rules consistent with those already in existence, and minimize a contractor's duplication of services. Contractors who find a program's requirements too cumbersome will not utilize the programs services in the course of improving a customers home.

EERE Information Center 1-877-EERE-INFO (1-877-337-3463) www.eere.energy.gov/informationcenter





DOE/GO-102011-3443 • November 2011

Printed with a renewable-source ink on paper containing at least 50% wastepaper, including 10% post-consumer waste.