

June 2012

SURFACE TRANSPORTATION

Financing Program Could Benefit from Increased Performance Focus and Better Communication





Highlights of GAO-12-641, a report to congressional committees

Why GAO Did This Study

Created in 1998, the TIFIA program is designed to fill market gaps and leverage substantial nonfederal investment by providing federal credit assistance to help finance surface transportation projects including highway, transit, rail, and intermodal projects. Since 2008, demand for the program has surged, annually exceeding budget resources for the program by a factor of more than 10 to 1. Given the increased demand and recent proposals to expand and modify the program, GAO was asked to review (1) the characteristics of TIFIA projects and how DOT tracks progress toward the program's goals, (2) the process DOT used to evaluate and select projects that submitted LOIs to apply for credit assistance in fiscal years 2010 and 2011, (3) the factors that affect project sponsors' decisions about whether to seek TIFIA credit assistance, and (4) the options proposed to modify the program. GAO reviewed laws and program guidance; interviewed DOT officials, project sponsors, and advisors involved in procuring credit assistance; and surveyed all state departments of transportation and other recent applicants about the TIFIA program.

What GAO Recommends

GAO recommends that DOT develop and use program performance measures to better assess progress in meeting TIFIA's goals and objectives. DOT should better disclose information on how it selects projects to apply for TIFIA assistance through program guidance or other means to help ensure that the program is more transparent to Congress, applicants, and the public. DOT said it would consider the study's results.

View GAO-12-641. For more information, contact Susan Fleming at (202) 512-2834 or flemings@gao.gov.

SURFACE TRANSPORTATION

Financing Program Could Benefit from Increased Performance Focus and Better Communication

What GAO Found

Projects that received credit assistance through the Transportation Infrastructure Finance and Innovation Act (TIFIA) program, administered by the Department of Transportation (DOT), tend to be large, high-cost highway projects. As of April 2012, DOT has executed 27 TIFIA credit agreements for 26 projects with project sponsors such as state DOTs and transit agencies. Overall, DOT has provided nearly \$9.1 billion in credit assistance through 26 loans and one loan guarantee. By mode, there are 17 highway, 5 transit, and 4 intermodal projects. Most projects have a total cost of over \$1 billion. DOT monitors individual credit agreements but does not systematically assess whether its TIFIA portfolio as a whole is achieving the program's goals of leveraging federal funds and encouraging private co-investment. DOT has identified goals and objectives for the TIFIA program, but its limited use of performance measures makes it difficult to determine the degree to which the program is meeting these goals and objectives. Given that DOT already collects project data, it could use these data to better evaluate the program's overall progress toward meeting its goals.

In fiscal years 2010 and 2011, DOT used a competitive two-step process to evaluate and invite projects to apply for TIFIA credit assistance to address the considerable increase in demand for the program. First, a multimodal team scored and grouped letters of interest (LOI) using statutory criteria. Second, a group of senior DOT staff reviewed the LOIs based on the criteria and other factors, like available budget authority, and invited a subset to apply—the next step in securing TIFIA assistance. While recent applicants were satisfied with many aspects of the process, they also indicated, along with legal and financial advisors, that the selection process lacks transparency and creates uncertainty in their ability to implement projects. For example, some recent applicants told us it is difficult to understand what characteristics DOT uses to measure how well a project meets each criterion. DOT officials said the agency is taking steps to improve its evaluation process, but since many of the changes were initiated in 2012, it is too soon to tell if they will address recent applicants' concerns.

Several factors influence whether project sponsors seek TIFIA assistance. More than 30 of 36 recent applicants we surveyed cited TIFIA's repayment options (like deferring repayments for 5 years after project completion), low interest rate, and flexible structure (i.e., ability to subordinate TIFIA repayment) as important in their decision to seek assistance. To date, sponsors from 17 states have never sought TIFIA assistance. State DOT respondents from these states cited various reasons for this, including lack of eligible projects and state-imposed borrowing restrictions. Many of these state DOTs indicated that regardless of options for modifying the program, they have no plans to seek TIFIA assistance.

Several options to change the TIFIA program have been proposed by, among others, Congress and DOT; these options include increasing the program's funding, increasing the portion of costs that may be covered by TIFIA from 33 percent to 49 percent of project costs, and modifying the selection process. Each option has advantages and disadvantages and, if adopted, some could alter the original goals of the program—to leverage public funds and encourage private co-investment.

Contents

Letter		1
	Background	4
	TIFIA Projects Are Mostly Large Highway Projects; Performance	
	Measures Are Needed to Better Evaluate Program Outcomes	12
	DOT Used a Competitive Process to Evaluate Projects, but This	01
	Process Could Benefit from Increased Transparency Flexible Repayment Terms and Other Factors Influence whether	21
	States and Other Sponsors Seek TIFIA Assistance; Future	
	Demand Is Difficult to Gauge	31
	Options Proposed to Modify the TIFIA Program	37
	Conclusions	46
	Recommendations for Executive Action	47
	Agency Comments	48
Appendix I	Scope and Methodology	49
Appendix II	Projects Receiving TIFIA Credit Assistance	55
Appendix III	Responses to Questions from GAO's Survey on TIFIA	58
Appendix IV	GAO Contact and Staff Acknowledgments	69
Tables		
	Table 1: DOT Definitions and Clarifications of TIFIA Statutory Criteria	10
	Table 2: Number of LOIs, by Fiscal Year and Outcome of	20
	Multimodal Team's Assessment	23
	Table 3: Number of LOIs Invited to Apply, by Fiscal Year and Mode Table 4: Status of Projects Invited to Apply, by Fiscal Year	$\frac{25}{26}$
	Table 5: Top Factors That Affected Recent Applicants' Decisions to	
	Seek TIFIA Assistance	32
	Table 6: Other Factors That Affected Recent Applicants' Decisions to Seek TIFIA Assistance	33
	Table 7: Factors That Affected State DOTs' Decisions to Not Seek	
	TIFIA Assistance	34

Table 8: Summary of Proposed Changes to the TIFIA Program	38
Table 9: List of Interviewees—Sponsors, Financial and Legal	
Advisors, All Others	51
Table 10: List of Survey Recipients and Respondents, by Type of	•
Organization	53
Table 11: Projects with TIFIA Credit Agreements	55
Table 12: How Important or Unimportant Were Each of the	
Following Factor(s) in Your Organization's Decision to	
Seek TIFIA Credit Assistance for Projects in Federal Fiscal	
Year 2010 or 2011?	58
Table 13: How Satisfied or Dissatisfied Were You with Each of the	
Following Aspects of the Process for Submitting a Letter	
of Interest (LOI) for the TIFIA Program in Federal Fiscal	
Year 2010 or 2011?	59
Table 14: Thinking about the Amount of Effort Your Organization	
Spent, How Much of a Burden, if at All, Were the	
Following Aspects of Submitting an LOI?	60
Table 15: For Federal Fiscal Year 2010 or 2011, Did You Receive	
Any Feedback from DOT TIFIA Staff on Any Letters of	
Interest for TIFIA Credit Assistance?	60
Table 16: If You Received Feedback on Any of the Following	
Topics, How Useful, if at All, Was the Feedback You	
Received from DOT TIFIA Staff?	60
Table 17: How Much Do You Support or Oppose the Following	
Proposed Changes to the TIFIA Program?	61
Table 18: Do You Support Modifying the TIFIA Selection Criteria?	61
Table 19: How Much, if at All, Did Each of the Following Factors	
Impact Your State DOT's Decision to Not Submit an LOI to	
the TIFIA Program?	62
Table 20: In Your Opinion, How Much, if at All, Does Each of the	
Following Proposed Changes Increase the Likelihood That	
Your Organization Would Seek TIFIA Credit Assistance in	
the Future?	63
Table 21: In Your Opinion, How Much, if at All, Does Each of the	
Following Proposed Changes Increase the Likelihood That	
Your Organization Would Seek TIFIA Credit Assistance in	
the Future?	64
Table 22: Do You Support Modifying the TIFIA Selection Criteria?	64
Table 23: In the Next 5 years, Approximately How Many Projects	~
Do You Anticipate Will Be Undertaken in Your State That	
Have a Total Cost of	65
	00

Table 24: Of the Projects Identified in Table 23, for About How	
Many Do You Anticipate That Your Organization Will Seek	
TIFIA Credit Assistance?	65
Table 25: Does Your State DOT Have the Legislative Authority to	
Use Any of the Following Tools for Transportation	
Projects?	66
Table 26: Does Your State Have Access to Any of the Following	
Revenue Sources, at Either the State or Local Level, That	
Could Be Used to Repay a TIFIA Loan?	66
Table 27: Does Your State DOT Have Either Bonding Authority OR	
Have Access to the Bond Market through Another State	
Entity?	66
Table 28: Which, if Any, of the Following Legislative Restrictions	
on Conducting Bond Issuances for Capital Projects Apply?	67

Figures

Figure 1: Requests for TIFIA Credit Assistance, Fiscal Years 1999-	
2012	8
Figure 2: Four Stages of TIFIA Credit Assistance	9
Figure 3: Location of Projects with TIFIA Credit Agreements	13
Figure 4: States That Had Submitted TIFIA Letters of Interest,	
through Fiscal Year 2012	15
Figure 5: TIFIA LOI Evaluation and Selection Process for Fiscal	
Years 2010 and 2011	22

Abbreviations

AASHTO American Association of State Highway and Transpor Officials	tation
ARTBA American Road and Transportation Builders Associat	ion
DOT department of transportation FCRA Federal Credit Reform Act	
FHWA Federal Highway Administration	
FRA Federal Railroad Administration	
FTA Federal Transit Authority	
GAN Grant Anticipation Note	
GARVEE Grant Anticipation Revenue Vehicle	
ITS intelligent transportation system	
LOI letter of interest	
MAP-21 Moving Ahead for Progress in the 21st Century Act	
NOFA Notice of Funding Availability	
OMB Office of Management and Budget	
OST Office of the Secretary of Transportation	
RRIF Railroad Rehabilitation and Improvement Financing	
SAFETEA-LU Safe, Accountable, Flexible, Efficient Transportation E Act: A Legacy for Users	quity
SANDAG San Diego Association of Governments	
SEP-15 Special Experimental Project Number 15	
TIFIA Transportation Infrastructure Finance and Innovation	Act
TIGER Transportation Investment Generating Economic Rec	overy

This is a work of the U.S. government and is not subject to copyright protection in the United States. The published product may be reproduced and distributed in its entirety without further permission from GAO. However, because this work may contain copyrighted images or other material, permission from the copyright holder may be necessary if you wish to reproduce this material separately.



United States Government Accountability Office Washington, DC 20548

June 21, 2012

The Honorable Barbara Boxer Chairman The Honorable James M. Inhofe Ranking Member Committee on Environment and Public Works United States Senate

The Honorable Max Baucus Chairman The Honorable David Vitter Ranking Member Subcommittee on Transportation and Infrastructure Committee on Environment and Public Works United States Senate

The Transportation Infrastructure Finance and Innovation Act (TIFIA) program provides federal credit assistance in the form of direct loans, loan guarantees, and lines of credit to finance surface transportation projects including highway, transit, rail, port access, and intermodal projects. Created in 1998 as part of the Transportation Equity Act for the 21st Century (TEA-21),¹ the program is designed to fill market gaps and leverage substantial private and other nonfederal investment to help advance projects of regional and national significance. For most of its history, the TIFIA program was underutilized. Beginning in fiscal year 2008, however, interest in the program increased substantially because of several factors, including the growing demand for infrastructure investment relative to available transportation funding and the economic downturn. For the past 3 years, demand for credit assistance has exceeded the program's budget resources by a factor of more than 10 to 1. In part because of to this oversubscription, Members of Congress and others have offered reauthorization proposals to greatly expand and modify various aspects of the program.

The Federal Highway Administration (FHWA) within the U.S. Department of Transportation (DOT) administers the TIFIA program. DOT awards

¹Pub. L. No. 105-178, 112 Stat. 107 (1998) (codified as 23 U.S.C. ch.6).

credit assistance to eligible project sponsors, such as state departments of transportation, transit agencies, tolling authorities, and private entities. To receive assistance, projects must meet several eligibility requirements—such as having a total cost of at least \$50 million²—and sponsors must submit a letter of interest (LOI) and a formal application. Since the program's inception, 26 projects in 12 states, the District of Columbia, and Puerto Rico have received about \$9.1 billion in TIFIA credit assistance through direct loans and one loan guarantee, and over a dozen more projects are working toward receiving credit assistance.

In response to your request, this report addresses the following questions: (1) What are the characteristics of TIFIA projects and how does DOT track progress toward the program's stated goals? (2) How did DOT evaluate and select projects to apply for TIFIA credit assistance for fiscal years 2010 and 2011? (3) What factors affect states' and other project sponsors' decisions about whether to apply for TIFIA credit assistance? (4) What are the proposed options to modify the TIFIA program?

To address these objectives, we reviewed DOT program guidance for TIFIA, relevant legislation and regulations, and DOT's biennial reports to Congress on the TIFIA program. We also reviewed documents developed by DOT to capture the evaluation and scoring decisions for projects seeking credit assistance in fiscal years 2010 and 2011. We analyzed data from DOT on LOIs submitted to the program since its creation and on projects in the TIFIA portfolio-projects with credit agreements-to describe the characteristics and results of the TIFIA program. We assessed the reliability of the data by reviewing DOT's data documentation, interviewing knowledgeable officials, and conducting independent validation through use of our web survey of states and recent applicants. We found the data to be sufficiently reliable for our purposes. In addition, we interviewed DOT officials on TIFIA program goals and performance measures, the selection and evaluation of projects, the demand for the program, and proposed options to modify TIFIA. We also interviewed project sponsors, including those that received credit assistance in California, Colorado, Florida, Texas, and Virginia, the 5 states with the most TIFIA awards; the state DOTs in North

²Intelligent transportation systems (ITS) projects must have a total cost of at least \$15 million.

Carolina and Iowa; private concessionaires, private sector entities that have entered into agreements with public agencies to allow greater private sector participation in the delivery and financing of transportation projects; and legal and financial advisors that have been involved in securing TIFIA credit assistance to learn about their experience with the TIFIA program, including the application process, oversight and monitoring of credit assistance, future demand for the program, and proposed options to change the program.

In addition, we surveyed all state departments of transportation and all recent applicants that submitted an LOI to the TIFIA program in fiscal years 2010 and 2011 using a web-based survey.³ The survey recipients fell into four categories: (1) state DOTs from states from which no sponsor had ever applied to the TIFIA program, (2) state DOTs from states for which a sponsor had applied to the TIFIA program but not in recent years—that is, 2010 or 2011, (3) state DOTs who had recently applied to the TIFIA program, and (4) other non-state DOT organizations, such as transit agencies, who had recently applied to the TIFIA program. Survey respondents were presented with different questions in the survey depending on their past experience with the TIFIA program and whether they were state DOTs. In general, the survey topics included the factors contributing to organizations' decisions about whether to seek TIFIA assistance, satisfaction with the process for submitting an LOI to the TIFIA program, opinions on proposed modifications to the TIFIA program, potential future demand for the TIFIA program, and characteristics of the state DOTs. We distributed a link for the survey to 83 organizations by email and also subsequently e-mailed and telephoned nonrespondents to encourage a higher response rate. We received completed surveys from 66 respondents (80 percent). Of the 66 completed responses, 16 were state DOTs from states with no TIFIA experience, 14 were from state DOTs from states with no recent TIFIA experience, 12 were from state DOTs that were recent applicants, and 24 were from non-state DOT organizations that were recent applicants.

To determine options that had been proposed to change the TIFIA program, we reviewed the American Energy and Infrastructure Jobs Act

³These two groups were not mutually exclusive, in that some state DOTs are also recent TIFIA applicants. For the purposes of this report, our definition of state DOTs includes those from the 50 states, the District of Columbia, and Puerto Rico.

of 2012,⁴ as reported out by the House Committee on Transportation and Infrastructure, and the Moving Ahead for Progress in the 21st Century Act (MAP-21),⁵ as passed by the Senate. We also reviewed other reauthorization proposals and documents prepared by, among others, DOT and the American Association of State Highway and Transportation Officials (AASHTO). In interviews, we discussed these and other options with DOT, select project sponsors, legal and financial advisors, and private concessionaires with investments in transportation infrastructure, all familiar with or recipients of TIFIA assistance.

We conducted this performance audit from July 2011 to June 2012 in accordance with generally accepted government auditing standards. Those standards require that we plan and perform the audit to obtain sufficient, appropriate evidence to provide a reasonable basis for our findings and conclusions based on our audit objectives. We believe that the evidence obtained provides a reasonable basis for our findings and conclusions based on our audit objectives. For more information on our scope and methodology, see appendix I.

Background

Most federal highway transportation funds are distributed as grants to states as part of the federal aid highway program through a set of complex formulas that take into account a number of factors, including the estimated share of taxes highway users in each state contributes. The Highway Trust Fund is the principal source of funding for federal aid highway programs and is funded through motor fuel and other highway use taxes.⁶ Grants for transit projects are distributed as part of the federal transit program through a collection of formula-based and discretionary programs and are funded primarily by the Mass Transit Account of the Highway Trust Fund.⁷ Supplementing these federal programs is a collection of financing methods that allow project sponsors—such as state DOTs and transit agencies—to borrow money through bonds, loans, or other mechanisms. State DOTs and other project sponsors can raise money in the bond market through, for example, revenue bonds backed

⁴H.R. 7, 112th Cong. (Feb. 13, 2012).

⁵S. 1813, 112th Cong. (Feb. 6, 2012).

⁶23 U.S.C. §§ 104, 105.

⁷49 U.S.C. ch. 53.

by anticipated project revenues like tolls; bonds backed by future federal transportation funds, such as Grant Anticipation Revenue Vehicles (GARVEE) or Grant Anticipation Notes (GAN); or general obligation bonds backed by the full faith and credit of a state or municipality. Project sponsors may also seek private investment through bank debt, private equity, or private activity bonds. Through TIFIA, DOT provides loans or other credit assistance to sponsors of surface transportation projects. Declining Highway Trust Fund revenues and states' budget constraints, as well as the high cost and size of major transportation projects, have prompted project sponsors to seek alternative methods of funding transportation infrastructure.

TIFIA Goals	The TIFIA program's primary goal is to leverage limited federal resources and stimulate private capital investment in transportation infrastructure by providing credit assistance to projects of national or regional significance. Underlying the TIFIA program is the notion that the federal government can perform a constructive role in financing large transportation infrastructure projects by supplementing, but not supplanting, existing capital finance markets. In this role, DOT identifies five key objectives for the TIFIA program:
	facilitate projects with significant public benefits;
	encourage new revenue streams and private participation;
	fill capital market gaps for secondary (subordinate) capital;
	 be a flexible, "patient" investor willing to take on investor concerns about investment horizon, liquidity, predictability, and risk; and
	 limit federal exposure by relying on market discipline.
TIFIA Credit Assistance Terms and Eligibility Requirements	DOT provides TIFIA credit assistance in three forms: direct loans, loan guarantees, and standby lines of credit. The maximum maturity for all types of TIFIA credit assistance is 35 years after substantial completion of a project. Lines of credit can supplement project revenues during the first 10 years of project operations. In addition, DOT can defer the first TIFIA repayment until 5 years after substantial completion of a project, and most project sponsors avail themselves of this option. Other credit assistance terms include that (1) TIFIA assistance may provide no more

than 33 percent of total project costs,⁸ (2) senior debt has an investmentgrade credit rating (Baa3/BBB- or higher),⁹ and (3) TIFIA assistance can be subordinate to the project's senior debt, meaning that senior creditors may receive project revenues ahead of DOT. According to DOT officials, the TIFIA program is one of the few federal credit programs in which federal assistance routinely takes a subordinate position to other, nonfederal lenders with respect to cash flows. However, to protect taxpayers, TIFIA loans may not be subordinated to the claims of other creditors with respect to the loan recipients' bankruptcy, insolvency, or liquidation.¹⁰

Both public and private entities are eligible to receive TIFIA assistance for a range of surface transportation-related projects including highway, transit, railroad, intermodal freight, and port access. Borrowers can include entities like state DOTs, toll authorities, transit agencies, and private concessionaires.¹¹ Other eligibility requirements include that a project

- must have total costs of at least \$50 million (or \$15 million for intelligent transportation systems projects);¹²
- must be included in state and local transportation plans; and
- must have dedicated revenues, like tolls, user fees, or pledged taxes, for repayment.

Through the Safe, Accountable, Flexible, Efficient Transportation Equity Act: A Legacy for Users (SAFETEA-LU), Congress amended and

⁸23 U.S.C. §§ 603(b)(2), 604(b)(2).

 $^{^{9}}$ 23 U.S.C. §§ 601(a)(3), 603(a)(4), 604(a)(4). In order to receive TIFIA assistance, the senior debt obligations funding the project (i.e., those obligations having a lien senior to that of the TIFIA credit instrument on the pledged security) must achieve an investment grade rating.

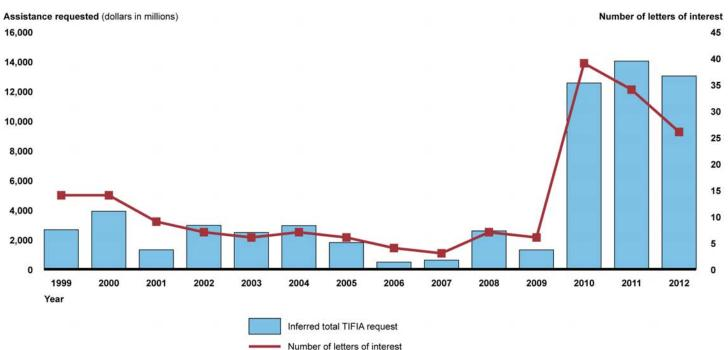
¹⁰23 U.S.C. §§ 603(b)(6), 604(b)(8).

¹¹Private concessionaires are private sector entities that have entered into agreements with public agencies to allow greater private sector participation in the delivery and financing of transportation projects.

¹²ITS encompasses a broad range of electronics and communication technologies to enhance the capacity and efficiency of surface transportation systems, including traveler information, public transportation, and commercial vehicle operations.

	reauthorized the TIFIA program, authorizing budget authority of \$122 million for each of fiscal years 2005-2009 from the Highway Trust Fund for the program's credit subsidy cost and administrative expenses. ¹³ The credit subsidy is the estimated long-term cost to the government of providing assistance. ¹⁴ Extensions of SAFETEA-LU have authorized budget authority of \$122 million for the TIFIA program for each subsequent fiscal year. Any uncommitted budget authority remains available for obligation in subsequent years, unless Congress chooses to reprogram or rescind these amounts. According to DOT, \$10 million in TIFIA budget authority can generally be leveraged to provide \$100 million in credit assistance. ¹⁵
TIFIA Program History	In fiscal year 2008, total requests for TIFIA assistance exceeded DOT's available budgetary resources for the first time. Prior to this, when there was lower demand for the program, DOT allowed project sponsors to seek TIFIA assistance on a "first come, first served" basis defined by the sponsor's schedule. ¹⁶ Figure 1 shows the number and amount of credit assistance requested each fiscal year.
	¹³ Pub. L. No. 109-59, § 5309(j), 119 Stat. 1144, 1584 (2005).
	¹⁴ Budgeting for the cost of credit programs, including the TIFIA program, is governed by the Federal Credit Reform Act (FCRA) of 1990, Pub. L. 93-344, Title V, as amended (codified at 2 U.S.C. §§ 661-661f), which requires federal agencies to receive budget authorities to cover the estimated long-term cost to the government (which includes defaults, delinquencies, and interest subsidies) of providing credit assistance, calculated on a net present value basis and excluding administration costs. The amount of budget authority DOT may use is subject to annual obligation limitations in annual appropriations acts. Of the \$122 million in budget authority that has been authorized per year, DOT has the authority to use up to \$2.2 million annually to administer the program, and to collect and spend fees, subject to authority being provided in appropriations acts, to cover expenses related to reviewing, negotiating, and servicing credit agreements.
	¹⁵ Actual TIFIA lending capacity is subject to the calculation of the estimated subsidy cost for each credit assistance transaction. The amount varies based on the risk profile of the project and the repayment stream. According to DOT, actual original subsidy rates have ranged from less than 1 percent to over 15 percent of the TIFIA credit assistance received.
	¹⁶ For fiscal years 1999, 2000, and 2001, DOT used a fixed-date solicitation process for the TIFIA program but used the open, first-come first-served process after these initial years.





Source: GAO analysis of DOT data on letters of interest.

Note: Not all letters of interest included a total project cost or TIFIA assistance request. To calculate a dollar estimate of the total TIFIA request for each fiscal year, we multiplied the number of letters of interest in a year by the average TIFIA request that year. We refer to this estimate as the inferred total TIFIA assistance request. Of the 182 letters of interest submitted to the program, 16 did not include an estimate of TIFIA assistance.

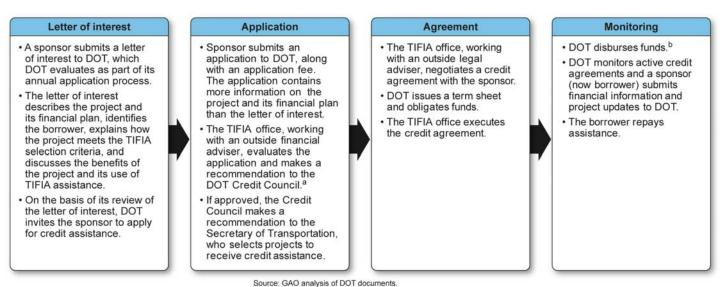
In its 2010 report to Congress on TIFIA, DOT attributed the increased demand for TIFIA assistance to several factors, including the growing demand for infrastructure investment relative to other sources of funding (like declining fuel tax receipts), the economic downturn and difficulty accessing capital markets, and the increasing use of innovative approaches, like public-private partnerships, to finance and deliver projects. After demand exceeded available budget resources, DOT terminated the open application process and instituted an annual, fixed-date solicitation process for sponsors to submit LOIs for credit assistance. In fiscal year 2010, DOT began evaluating and competitively selecting

projects based on how well they align with the TIFIA selection criteria and the availability of budget resources.¹⁷

Primary Stages for Securing a TIFIA Credit Agreement

As shown in figure 2, there are four primary stages for securing TIFIA credit assistance. For each project, the amount of time needed to complete each stage varies. For instance, in its 2002 report to Congress, DOT stated that the length of credit agreement negotiations is affected by the complexities and uncertainties of large infrastructure projects as well as the learning curve of both project sponsors and DOT as they encounter unique legal and financial issues with projects.

Figure 2: Four Stages of TIFIA Credit Assistance



Notes: Sponsors of highway projects may seek waivers from the usual TIFIA application process through FHWA's Special Experimental Project Number 15 (SEP-15). SEP-15 allows for the modification of FHWA policy and procedure to facilitate public-private partnerships and other types of innovation in the federal aid highway process. Specifically, sponsors can seek waivers from FHWA procedures and policy, including those that apply to TIFIA.

¹⁷Though the program was oversubscribed in fiscal year 2008, DOT did not institute the fixed-date process until fiscal year 2010 because it reserved most of its anticipated fiscal year 2009 and fiscal year 2010 appropriations for existing applicants.

^aThe Credit Council provides policy direction to the TIFIA program and recommends projects to receive credit assistance. The DOT Credit Council is composed of the following DOT officials: the Deputy Secretary of Transportation, who serves as chair; Assistant Secretary for Budget and Programs, who serves as vice-chair; Under Secretary of Transportation for Policy; General Counsel; Assistant Secretary for Transportation Policy; and the Director of the Office of Small and Disadvantaged Business Utilization. The Federal Highway Administrator, Federal Transit Administrator, Federal Railroad Administrator, and Maritime Administrator also sit on the Credit Council. Finally, there can be up to three at-large members.

^bFor loan guarantees, DOT disburses funds to the guaranteed lender only when there is a payment default by the borrower. Any funds that the guaranteed lender draws from the loan guarantee initiate a loan between DOT and the borrower.

After determining that a project meets the eligibility requirements, DOT uses eight statutory criteria¹⁸ weighted by regulation¹⁹ to select projects to receive credit assistance. Beginning in fiscal year 2010, DOT defined the statutory criteria in the notice of funding availability (funding notice), which included clarification of the national or regional significance and environment criteria. (See table 1.)

Table 1: DOT Definitions and Clarifications of TIFIA Statutory Criteria

Criterion (weight)	Definition	2010 and 2011 clarifications
National or regional significance (20%)	Extent to which project is nationally or regionally significant in terms of generating economic benefits, supporting international commerce, or otherwise enhancing	Livability Economic
	 national transportation system. It includes livability—providing transportation options linked with housing and commercial development to improve the economic opportunities and quality of life for people in communities across the United States, 	competitiveness Safety
	 economic competitiveness—contributing to the economic competitiveness of the United States by improving long-term efficiency and reliability in the movement of people and goods, and 	
	 safety—improving the safety of U.S. transportation facilities and systems and the communities and populations they affect. 	
Environment (20%)	Extent to which the project helps maintain or protect the environment. It includes	Sustainability
	 sustainability—improving energy efficiency, reducing dependence on oil, reducing greenhouse gas emissions and other transportation-related impacts on ecosystems through use of tolling or pricing structures to reduce congestion and encourage the use of alternative transportation options, and 	State of good repair
	 state of good repair—improving the condition of existing transportation infrastructure with particular emphasis on projects that minimize life cycle costs and use environmentally sustainable practices and materials. 	

¹⁸23 U.S.C. § 602(b)(2)(A).

¹⁹47 C.F.R. § 80.15(a).

Criterion (weight)	Definition	2010 and 2011 clarifications
Private participation (20%)	Extent to which TIFIA assistance would foster innovative public-private partnerships and attract private debt or equity investment.	
Project acceleration (12.5%)	Likelihood that TIFIA assistance would enable a project to proceed at an earlier date than the project would otherwise be able to proceed.	
Creditworthiness (12.5%)	The creditworthiness of the project, including a determination by the Secretary of Transportation that any financing for the project has appropriate security features to ensure repayment, such as rate covenants.	
Use of new technologies (5%)	Extent to which project uses new technologies, including intelligent transportation systems, to enhance project efficiency.	
Reduced federal grant assistance (5%)	Extent to which TIFIA assistance would reduce the contribution of federal grant assistance to the project.	
Consumption of budget authority (5%)	Amount of budget authority required to fund the federal credit instrument made available under TIFIA.	

Source: GAO analysis of DOT documents.

Note: On the basis of both the funding notices for fiscal years 2010 and 2011, DOT did not consider two criteria—creditworthiness and consumption of budget authority—when evaluating LOIs as DOT did not believe project sponsors would have sufficient details regarding these criteria at the time of the LOI submission. Per the funding notice issued on November 3, 2011, DOT considered all eight criteria in its evaluation of LOIs beginning in fiscal year 2012.

In addition, projects that received funding through DOT's Transportation Investment Generating Economic Recovery (TIGER) grant program were eligible for TIFIA credit assistance. Specifically, project sponsors could use TIGER grant funds for TIFIA credit assistance, known as a TIGER TIFIA payment. In each of the four rounds through which DOT TIGER grants have been available, a portion of the funds could be used to support the credit subsidy and administrative costs of projects eligible for federal credit assistance. When a project sponsor is offered a TIFIA award through the TIGER program, the project goes through the regular TIFIA process, including the TIFIA credit evaluation, credit agreement negotiation, and oversight and monitoring.²⁰

DOT implements and manages the program using internal staff and a pool of external financial and legal advisors. There are nine internal TIFIA office staff who are responsible for assisting with reviewing LOIs, selecting projects to apply for credit assistance, negotiating credit

²⁰To date, six projects have been selected to receive TIGER grants to support TIFIA credit assistance. The sponsors for two of these projects have executed credit agreements and the sponsors for the remaining four projects are working with DOT to apply for and negotiate a credit agreement.

agreements, monitoring loan disbursements and the financial performance of executed credit agreements, and tracking credit subsidy calculations. Currently, DOT supplements its internal staff with a pool of five financial and legal advisors, contracted for 5-year periods, who assist in the review of applications and negotiation of credit agreements.²¹

TIFIA Projects Are Mostly Large Highway Projects; Performance Measures Are Needed to Better Evaluate Program Outcomes

TIFIA Projects Are
Concentrated in Five
States and Tend to Be
Large Highway ProjectsSince the TIFIA program was created in 1998, DOT has executed 27
credit agreements for 26 projects.²² To date, assistance has been
provided through 26 loans and one loan guarantee. Of the 26 projects, 17
are located in 5 states—California, Colorado, Florida, Texas, and Virginia
(see fig. 3).

²¹To avoid conflicts of interest, DOT prohibits key external personnel (financial and legal advisors) from also representing TIFIA applicants. The TIFIA office is currently conducting a new solicitation for its advisors.

²²The number of TIFIA credit agreements and projects differs because one project, the Miami Intermodal Center, has three credit agreements for two loans, one of which was amended. See appendix II for a full list of the TIFIA credit agreements and projects.

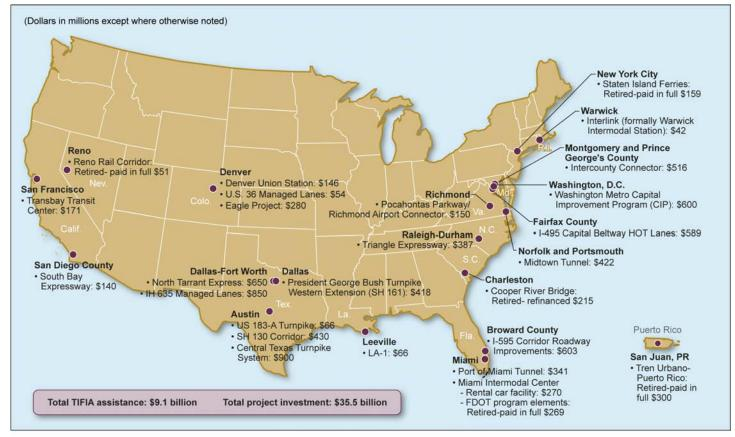


Figure 3: Location of Projects with TIFIA Credit Agreements

Sources: DOT and Map Resources.

Note: Dollar values indicate the amount of TIFIA assistance each project received, in millions of dollars.

Overall, sponsors from 33 states, the District of Columbia, and Puerto Rico have submitted LOIs for projects that vary by mode and purpose, but most have high total costs. Highway projects account for a majority of all LOIs submitted to TIFIA program. According to DOT data, highway projects—such as building new roads and replacing bridges—accounted for about 60 percent of the 182 LOIs submitted to the TIFIA program from 1999 to 2012. Transit and intermodal projects—such as building new transit systems and constructing parking garages and facilities linking various transport modes near airports—account for 18 percent and 10 percent of all LOIs, respectively. In addition, rail, ferry, and ITS projects account for 4 percent, 2 percent, and 1 percent of LOIs during this time, respectively.²³ However, no projects in these three modes have received TIFIA assistance to date. Over the history of the program, the average total cost of projects seeking TIFIA assistance has been \$1.2 billion. Through fiscal year 2012, no sponsor in the other 17 states has submitted an LOI to the TIFIA program.²⁴ (See fig. 4.)

²³Other projects, such as construction of visitors' centers and truck technology systems, account for 7 percent of all LOIs.

²⁴Though no sponsor from Mississippi has submitted an LOI, the Mississippi DOT submitted an application for TIFIA in September 2008. The Mississippi DOT met the LOI requirement through FHWA's SEP-15 program.

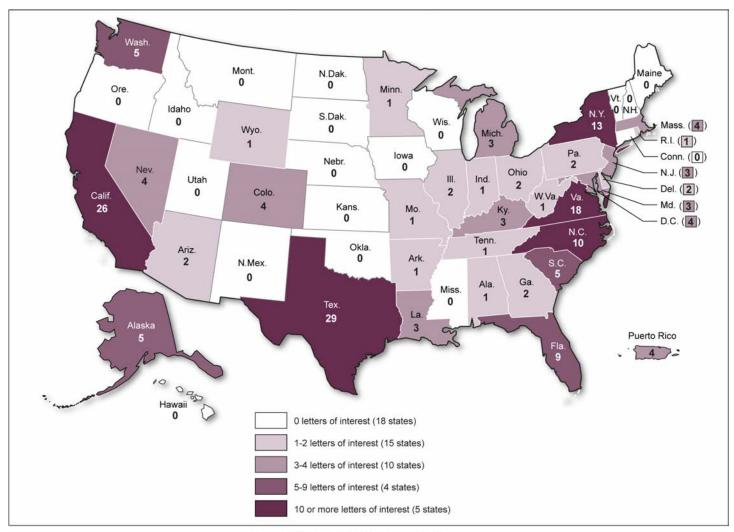


Figure 4: States That Had Submitted TIFIA Letters of Interest, through Fiscal Year 2012

Note: Counts include duplicate LOIs submitted for the same project in different years.

According to DOT data, TIFIA credit agreements have been used mostly for large, high-cost highway projects. Overall, DOT has provided TIFIA assistance to 17 highway projects. Some of these projects—like the President George Bush Turnpike-Western Extension (SH 161) in Texas were to construct new roads, and others—like the I-595 Corridor Roadway Improvements project in Florida—to reconstruct and expand existing roads. Projects receiving credit assistance also tend to have high

Sources: GAO analyis of DOT information and Map Resources.

total costs. Of the 25 projects, 20 projects cost more than \$500 million and 16 projects cost more than \$1 billion. The average total cost of projects receiving TIFIA credit assistance is \$1.4 billion.²⁵ According to DOT, TIFIA assistance can help advance large-scale projects that otherwise might be delayed or deferred because of size or complexity, and as such, TIFIA projects to date have mainly been large-scale projects. On average, TIFIA assistance accounts for 24 percent of total project costs, about 9 percent less than the 33 percent currently permitted by law.

To a lesser extent, TIFIA has also been used for transit and intermodal projects. Four intermodal projects have received credit assistance, including the Reno ReTRAC project in Nevada, which includes rail and roadway improvements to improve freight capacity and address environmental and safety concerns. Five transit projects have received TIFIA assistance. The Tren Urbano project in Puerto Rico, for example, constructed a new, fixed-guideway transit system to relieve congestion in the San Juan area. DOT officials told us that the balance of projects is becoming more diverse in terms of mode. They noted that sponsors of transit projects have been slower to use TIFIA assistance in the past. primarily because transit projects have access to low-cost municipal debt and do not generate revenue in excess of their operating costs to repay assistance. Moreover, it can be difficult to integrate TIFIA assistance with federal funding for transit provided through the New Starts program.²⁶ However, in fiscal years 2010 and 2011, DOT invited the sponsors of 12 projects to apply for TIFIA assistance, which is the next stage in securing TIFIA assistance, 4 of which were transit projects.²⁷

Projects financed with TIFIA credit agreements also have other attributes. According to DOT data, roughly one-third of projects are public-private partnerships that include private equity investments. For these projects,

²⁷During this time, transit projects composed about 18 percent of submitted LOIs, while highway projects composed about 73 percent of submitted LOIs.

²⁵To date, the smallest TIFIA project cost \$267 million and received a loan for \$42 million (Interlink). The largest TIFIA project cost \$3.3 billion and received a loan for \$900 million (Central Texas Turnpike System).

²⁶The Federal Transit Administration's (FTA) New Starts program, part of the Capital Investment Grant program, is the federal government's primary financial resource for supporting new major transit capital projects that are locally planned, implemented, and operated, such as light rail and bus rapid transit.

the private equity accounts for about 17 percent of total project costs. Defining private participation more broadly, 17 projects with active credit agreements include either private equity or debt. The average private investment for projects with active credit agreements, including equity and debt, is 37 percent of total project costs.²⁸ The North Tarrant Express, for example, is a public-private partnership between the Texas Department of Transportation and a private concessionaire-NTE Mobility Partnersto design, build, finance, operate, and maintain a 13-mile section of highway in the Dallas-Fort Worth area. Project funds include \$426 million in equity from NTE Mobility Partners and \$398 million from private activity bonds. These two sources of private investment account for about 40 percent of the project's total cost. Projects with credit agreements typically pledge user fees or dedicated tax revenue to repay TIFIA assistance. For 16 credit agreements, user fees like tolls are pledged to repay assistance, while for 8 credit agreements, tax-backed revenue streams like local sales taxes are pledged to repay assistance. The remaining 3 credit agreements use other dedicated revenues, like availability payments,²⁹ to repay assistance,³⁰

As of April 2012, DOT reported that it has provided nearly \$9.1 billion— \$8.5 billion through direct loans and \$600 million in loan guarantees—to projects at a budgetary cost of about \$654 million. The budgetary cost of TIFIA assistance is the total credit subsidy for all projects, with the credit subsidy, as noted earlier, being the estimated long-term cost to the government of providing assistance calculated on a net present value

²⁸In calculating this figure, we used DOT's convention from its 2002 report to Congress on TIFIA. Namely, (1) the project must feature investor-held debt or equity and (2) the investment return must be derived from project-generated revenues or other revenues levied specifically to support the project. We only included active credit agreements—those for which sponsors had not repaid or refinanced their credit agreements—as we did not have complete information on the funding sources for all the retired credit agreements.

²⁹An availability payment is a payment made by the public sponsor of a project to the private concessionaire for its responsibility to design, construct, operate, or maintain a project. The payment is based on particular project milestones or facility performance standards, irrespective of usage of the asset, such as ridership or toll revenue. Typically, the private sector concessionaire is the TIFIA borrower when availability payments are pledged to repay assistance.

³⁰One project—the Miami Intermodal Center—received two loans. The sponsor pledged different forms of revenue to repay each loan—user fees from rental car users and fuel tax revenues. See appendix II for a full list of the revenues pledged to repay assistance for all projects with TIFIA credit agreements.

	basis, excluding administrative costs. As such, the credit subsidy reflects the estimated risk of the loan or assistance. According to DOT, the original credit subsidy cost for credit agreements ranges from less than 1 percent to over 15 percent of the amount of TIFIA assistance. Projects that pledge user fees tend to have higher subsidy costs and, thus, generally entail greater risk to the federal government because actual usage and fees for a project (such as traffic and toll revenue on a new road) may not meet projections, particularly early in its operation. In such cases, where repayment of TIFIA assistance relies solely on revenues from user fees, poor performance—such as less than projected use of a facility—could result in nonpayment.
Most Sponsors Are Drawing Funds for Projects	Project sponsors are actively drawing funds from DOT for about half of the projects with TIFIA credit agreements. ³¹ Many of these projects—14 of 26 projects—are currently under construction. As a result, many sponsors are drawing and not yet repaying TIFIA loans. Six project sponsors have retired their TIFIA credit agreements through early repayment, by refinancing the loan, or because of expiration of the credit agreement in the case of a loan guarantee. For example, the Puerto Rico Highway and Transportation Authority refinanced its TIFIA loan for the Tren Urbano project with tax-exempt debt about 3 years after DOT fully disbursed the loan. The sponsor paid back the TIFIA loan 32 years ahead of schedule and anticipated saving about \$31.7 million in interest payments to DOT by refinancing the TIFIA loan.
	The sponsor of one TIFIA project—the South Bay Expressway in San Diego County, California—declared bankruptcy in 2010 but has not defaulted on any TIFIA payments. At the time of the bankruptcy filing, the outstanding balance of the TIFIA loan was \$172 million, including interest. The Plan of Reorganization ordered by the U.S. bankruptcy court reduced the value of the loan's principal. DOT's unsecured claim was \$73 million, or 42 percent of the outstanding loan balance. Following the sale of the project to and the assumption of the TIFIA loan by the San Diego Association of Governments (SANDAG) in December 2011, DOT expects
	³¹ All but one of the TIFIA credit agreements are for loans. Each credit agreement includes

³¹All but one of the TIFIA credit agreements are for loans. Each credit agreement includes an annual disbursement schedule and outlines the conditions and forms for drawing funds. For loans, DOT will disburse funds as often as monthly on a reimbursement basis as costs are incurred for eligible project purposes. For the one loan guarantee made to date, no funds were drawn for the project before the credit agreement expired.

to recover the original loan value through higher interest rates charged on the restructured loan.

TIFIA Program Could Benefit from Use of Performance Measures to Evaluate Progress toward Goals	While DOT tracks certain aspects of a project, such as monitoring whether the project is meeting its construction timeline and comparing actual and projected receipts of the revenue pledged to repay TIFIA assistance, the agency does not systematically assess whether its portfolio as a whole is achieving the program's goals of leveraging federal funds and encouraging private co-investment. The Secretary of Transportation is required to report biennially to Congress on the financial performance of projects that are receiving or have received TIFIA assistance and whether the goals of the TIFIA program are best served by continuing the program under the authority of the Secretary, establishing another entity to administer to program, or phasing out the program. ³²
	As DOT administers a growing portfolio of TIFIA credit agreements, decision making and program implementation could be aided by additional use of performance measures to assess how well the agency is meeting its goals. Moreover, knowing the degree to which the agency is meeting its goals could augment the information DOT uses to fulfill the above stated requirement to make recommendations to Congress. According to our work on leading performance management practices, agencies should have plans for managing their programs that identify goals, strategies, time frames, resources, and stakeholder involvement in decision making. ³³ Though DOT has identified goals and objectives for the TIFIA program, its limited use of performance measures makes it difficult to determine the degree to which the TIFIA program is meeting these goals and objectives. Other programs administered by DOT do have performance measures. Programs administered by the Federal Railroad Administration (FRA) and the Federal Motor Carrier Safety Administration, for example, have created a set of performance goals and

³²23 U.S.C. § 609.

³³In the past, we also recommended that a Department of Energy credit assistance program develop performance measures to evaluate program progress. See GAO, *Department of Energy: New Loan Guarantee Program Should Complete Activities Necessary for Effective and Accountable Program Management,* GAO-08-750 (Washington, D.C.: July 7, 2008).

measures to address program performance.³⁴ For example, FRA set goals to reduce the rate of train accidents in its proposed fiscal year 2013 budget, and FRA tracks these goals and actual accident rates over time to measure whether or not it is meeting its safety goals. Also, for FHWA's Express Lanes Demonstration program, DOT developed performance measures to evaluate projects' performance along four program goals such as travel, traffic, and air quality—and uses information collected annually from project sponsors to report to Congress on the projects' performance.³⁵

In its first report to Congress in 2002, DOT examined the extent to which projects approved to receive assistance collectively met key TIFIA goals and objectives. For instance, DOT calculated that the amount of private co-investment in projects totaled \$3.1 billion, or about 20 percent of the projects' total costs.³⁶ DOT also calculated that TIFIA had a federal leverage ratio of 4.8, meaning that every dollar of federal investment in projects approved to receive assistance—including TIFIA as well as other federal funds—represented nearly \$5 in total infrastructure investment. However, DOT has not presented similar data on its progress in meeting the program's goals in any of the subsequent reports to Congress. In these reports, DOT provides only broad descriptive information on the financial status of the projects and highlights project innovations, such as reporting on the use of new revenue sources like availability payments to repay assistance. DOT provides information on each project with a TIFIA credit agreement that describes each project and lists funding sources. but DOT does not aggregate this information for the portfolio of projects on its website or in other program documents. Given that the agency collects such data on projects that received TIFIA assistance, it could use these data—in particular, the amount of federal and nonfederal funding and financing, as well as the amount of private equity and debt-to better evaluate the progress toward meeting program goals and objectives, like

³⁴GAO, Rail Transit: FTA Programs Are Helping Address Transit Agencies' Safety Challenges, but Improved Performance Goals and Measures Could Better Focus Efforts, GAO-11-199 (Washington, D.C.: Jan. 14, 2011).

³⁵GAO, *Traffic Congestion: Road Pricing Can Help Reduce Congestion, but Equity Concerns May Grow,* GAO-12-119 (Washington, D.C.: Jan. 12, 2012).

³⁶The projects selected to receive TIFIA assistance as of 2002 had a total cost of \$15.4 billion. The private co-investment in these projects consisted of about \$3 billion in debt and \$100 million in equity.

leveraging limited federal resources and stimulating private capital investment in transportation infrastructure.

DOT Used a Competitive Process to Evaluate Projects, but This Process Could Benefit from Increased Transparency	
DOT Developed a Competitive, Two-Step Process to Evaluate and Select Projects Using the Statutory Criteria	In response to increased program demand and the uncertain budget environment, DOT used a competitive, two-step process to assess LOIs and select projects to apply for credit assistance in fiscal years 2010 and 2011. ³⁷ DOT officials told us that they began using the current evaluation process—focusing on the LOIs to pre-assess a project's alignment with TIFIA's statutory criteria—to address the significant increase in demand for the program coupled with the current uncertain and limited budgetary environment due in part to a lack of a long-term surface transportation reauthorization bill. These circumstances, according to DOT, required the agency to establish a process that allows the agency to choose amongst best-qualified projects in each fiscal year instead of accepting eligible projects on a first-come, first-served basis as was the case when the program was undersubscribed.
	DOT's process for competitively selecting amongst LOIs involved two steps; first, DOT convened a multimodal team to assess, score, and group projects using statutory criteria, and second, DOT used a team of senior-level staff—called the executive leadership team—to review the multimodal team's assessments and invite select project sponsors to submit an application for credit assistance (see fig. 5).

³⁷DOT officials told us that they also used a competitive, two-step process in fiscal year 2012.

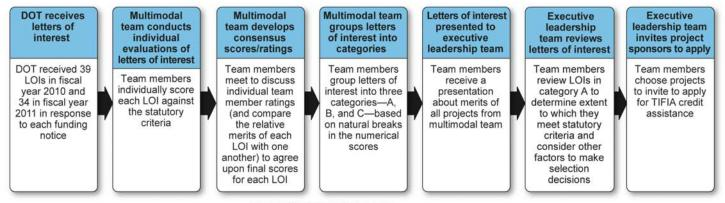


Figure 5: TIFIA LOI Evaluation and Selection Process for Fiscal Years 2010 and 2011

Multimodal Team

The multimodal team—composed of staff from different DOT modal administrations³⁸—individually assessed each LOI against the statutory criteria to assign preliminary scores. Multimodal team members read and assigned each LOI a numeric score of 0 to 4 for each of the six criteria, with 0 indicating that a project was not consistent with a criterion and 4 indicating that a project was most consistent with a statutory criterion.³⁹ While the funding notices defined each of the statutory criteria, they did not describe specific project qualifications or benefits that would merit a higher or lower score. Additionally, multimodal team members did not use any guidance beyond the funding notices to delineate what the possible range of scores signified in terms of project qualifications and benefits. DOT officials said that evaluators relied primarily on content in the

Source: GAO analysis of DOT documents

³⁸The multimodal team comprised five members representing the Federal Transit Administration, Federal Highway Administration, and the Office of the Secretary of Transportation (OST). This team design meant that LOIs were reviewed by members with subject matter expertise from several transportation modes.

³⁹As noted earlier, the eight statutory criteria are National or Regional Significance, Creditworthiness, Private Participation, Project Acceleration, Use of New Technologies, Consumption of Budget Authority, Environment, and Reduced Federal Grant Assistance; however, DOT did not consider the Creditworthiness and Budget Authority criteria when evaluating LOIs in fiscal years 2010 and 2011, since it did not believe project sponsors would have sufficient information regarding these two criteria at the time of the LOI submission. Further, for these two fiscal years, DOT provided additional clarification on two of the criteria through funding notices; specifically, livability, safety, and economic competitiveness for National or Regional Significance and sustainability and state of good repair for Environment.

submitted LOIs, as well as their own modal expertise as necessary, to evaluate projects. Each LOI contained information to describe the project and its proposed financial plan, identify the proposed borrower, explain how the TIFIA statutory selection criteria are met, and describe the benefits of the proposed project and its use of TIFIA assistance.

To finalize their individual scores for each LOI, multimodal team members compared LOIs with one another to determine the relative merits of each project when assigning scores. For example, if an LOI received a preliminary score of 3.5 for the private participation criterion, but when compared with other projects in its cohort appeared less well aligned with the private participation criterion, its score would be lowered to reflect its relative rank among the LOIs. Also, multimodal team members met over several weeks to discuss and compare LOIs in an effort to help ensure reliability in scoring across team members. To arrive at a final score for each LOI, individual team members' final scores were combined for each criterion and a cumulative weighted total score based on assigned weights in regulation was calculated for each project.

Last, the multimodal team rank ordered the LOIs by the total score and grouped them into three categories—A, B, and C. DOT officials said that the multimodal team grouped LOIs based on natural breaks in the numerical scores. LOIs placed in category A were those that scored the highest numerically, and thus were considered to be the most consistent with the statutory criteria. Table 2 details the category grouping for LOIs by fiscal year.

Fiscal year	Number of LOIs in category A	Number of LOIs in category B	Number of LOIs in category C	Total
2010	7	17	15	39
2011	21	6	5	32 ^a

Table 2: Number of LOIs, by Fiscal Year and Outcome of Multimodal Team's Assessment

Source: GAO analysis of DOT data.

^aDOT did not assign a category for two additional LOIs in 2011, as these projects had received TIGER grants to cover the subsidy cost of a TIFIA loan.

As shown in table 2, there was a threefold increase in the number of category A LOIs from fiscal year 2010 to fiscal year 2011. DOT officials attributed this increase to higher-quality LOI submissions as well as improved project readiness of resubmitted projects. For projects that submitted an LOI in fiscal year 2011, 10 of the 34 had previously

submitted an LOI in 2010. For projects that submitted an LOI in fiscal year 2012, 16 of 26 had applied in either fiscal year 2010 or 2011.

After the multimodal team grouped LOIs and provided a briefing about its Executive Leadership Team assessment of all projects to the executive leadership team,⁴⁰ this second team reviewed the projects and selected a subset of the category A projects to advance. According to DOT officials, in its review of projects, the executive leadership team was not aware of the scoring or ranking distinctions amongst LOIs in the category because numerical scores assigned by the multimodal team were removed. Instead, only basic project information, including high-level project summaries and category groupings (A, B, or C), were provided to the executive leadership team.⁴¹ Similar to the multimodal team evaluation, the executive leadership team did not use any guidance beyond the funding notice in its review of LOIs and relied primarily on content in the LOIs to score projects. However, in some cases, the team sought clarification from DOT staff, including FHWA division offices in various states, to gather additional information on a project's readiness, like its status in the environmental review process.

The executive leadership team reviewed the LOIs to determine the extent to which they met statutory criteria and, to choose projects to advance from among category A LOIs, considered other factors including available budget authority and geographic diversity.⁴² In making final selections, the executive leadership team had to consider projects that could be funded within TIFIA's limited budget authority. Further, with limited budget authority, DOT officials said that project acceleration—which

⁴²In the fiscal year 2012 funding notice DOT further clarified that it would use factors like budget authority and geographic dispersion to select from amongst highly rated projects.

⁴⁰The executive leadership team is composed of the Deputy Secretary, Under Secretary for Policy, Assistant Secretary for Budget and Program and Chief Financial Officer, and the General Counsel (in 2010 only), all of whom sit on the DOT Credit Council.

⁴¹In 2010, the executive leadership team invited all seven sponsors with LOIs in category A to give an oral presentation on their projects. In 2011, DOT officials said sponsors were not invited to give presentations because (1) the number of projects in category A increased and (2) the executive leadership team developed familiarity with several projects that had submitted in successive solicitation rounds. According to DOT officials, the executive leadership team relied more heavily on the modal administrations, in particular FHWA division offices and FTA regional offices, to collect additional information on projects in 2011.

encompasses factors like the project's progress in completing environmental review requirements—was an important consideration in picking among projects that were consistent with the statutory criteria, particularly in 2011, when there were a higher number of category A LOIs. As a result of its review, the executive leadership team invited 4 projects in fiscal year 2010 and 8 projects in fiscal year 2011 to submit a full TIFIA application.⁴³ (See table 3.)

Table 3: Number of LOIs Invited to Apply, by Fiscal Year and Mode

Fiscal year	Total number of projects	Highway	Transit	Intermodal	Other
2010					
Invited to apply	4	2	1	0	1
Total	39	29	5	3	2
2011					
Invited to apply	8	4	3	1	0
Total	34	24	8	1	1

Source: GAO analysis of DOT data.

Note: Other includes projects like those for truck technology systems and multimodal transportation improvements.

Overall, this two-step process ensured that projects invited to apply were from among the highest-scoring LOIs overall—that is, from category A but did not ensure that the projects selected were those that scored the highest numerically by the multimodal team. According to DOT officials, relying on numerical scores alone could provide a false sense of precision in selecting projects to advance. To date, because only category A projects are forwarded, no category B or C projects from the multimodal team evaluation have advanced over category A projects in the executive leadership team evaluation. DOT officials said that while there are no specific requirements to do so, the executive leadership team has only considered advancing LOIs in category A.

⁴³The fiscal year 2010 funding notice stated that the TIFIA program had a limited amount of credit assistance for new applicants that year. According to the *Transportation Infrastructure Finance and Innovation Act 2010 Report to Congress*, DOT reserved part of its fiscal year 2010 appropriation to cover the 2008 oversubscription to the program. As a result of DOT's invitations, the TIFIA program's fiscal years 2010 and 2011 budget authority is fully committed.

After the executive leadership team has invited the sponsors of projects to apply for credit assistance, project sponsors must submit a full TIFIA application, after which DOT conducts a full evaluation of the application and makes a recommendation to the Credit Council. Then, the Secretary of Transportation makes the final decision on whether to approve a project to receive TIFIA credit assistance. Six of the 12 of the project sponsors that were invited to apply in fiscal years 2010 and 2011 have not yet submitted an application to DOT but all are still pursuing TIFIA loans. (See table 4.)

Fiscal year	Total number invited to submit a full application	Number with an executed credit agreement	Number with an application under review	Number for which DOT is awaiting an application
2010	4	1	2	1
2011	8	1	2	5

Table 4: Status of Projects Invited to Apply, by Fiscal Year

Source: DOT, as of April 2012.

DOT officials and project sponsors that had executed TIFIA credit agreements said that the amount of time it takes for sponsors to complete the application and negotiation process varies by project. Several factors—such as the status of a project's environmental review, the complexity of the project's finance and delivery approach, and changes to the project-can influence the length of these processes. According to DOT, sponsors of four invited projects that have not yet submitted an application are completing work to comply with federal environmental requirements. Also, some project sponsors we spoke with said that the TIFIA application and negotiation processes can be longer for projects that have more complex financial plans, such as having a less frequently used revenue stream or relying on future state appropriations. For example, after being invited to apply, one sponsor we interviewed had to complete the process to select a private concessionaire for the project; then, since submitting the TIFIA application, the sponsor has been working with the TIFIA office regarding uncertainty around appropriations from the state legislature before beginning the negotiation process.

For projects not invited to apply, staff from the TIFIA office provided feedback to sponsors on their LOIs upon request. According to DOT officials, the primary aim of feedback is to explain how the LOI performed against each criterion. In addition, feedback included information on how a project sponsor could improve an LOI for resubmission, such as explaining that it needs to provide more details on specific project

	benefits. However, through this feedback, a project sponsor is not informed about the numeric scoring or ranking of its LOI relative to other LOIs. In some cases, DOT officials said that the feedback provided indicated that there was nothing "wrong" with a project's LOI but that it was not invited to apply given the strength of the pool of LOIs submitted in that round.
TIFIA Selection Process Could Benefit from Greater Transparency	While project sponsors and other stakeholders we interviewed were satisfied with many aspects of DOT's selection process, they cited two areas of the TIFIA selection process that they found to be less satisfactory—DOT's application of selection criteria and the uncertainty of the timing of the process. Twenty-seven of the 36 recent TIFIA applicants that responded to our survey indicated that they were satisfied with DOT's explanation of the application process in funding notices, and 28 of the recent applicants reported that the LOI format allowed them to provide sufficient detail about their project. ⁴⁴ In addition, several applicants told us that the TIFIA selection process was fairly simple to understand and not overly burdensome, and many applicants and advisors we interviewed told us that they found the TIFIA staff to be very cooperative and helpful. Moreover, many recent applicants told us that they appreciated that DOT gave feedback to the sponsors of unsuccessful LOIs.
	Recent applicants we surveyed and interviewed, however, expressed two primary concerns about the process: the lack of transparency with which DOT applies statutory criteria to select LOIs to advance, and the uncertainty of the timing of the process. Only 7 of the recent applicants that responded to our survey were satisfied with the transparency of DOT's project selection decisions. In addition, some recent applicants we interviewed and surveyed indicated that clarifications made to two criteria—national or regional significance and environment ⁴⁵ —are highly subjective, and that it is difficult to understand what characteristics DOT is using to determine the extent to which a project does or does not meet these criteria. For example, one survey respondent indicated that it is

 $^{^{\}rm 44}We$ received completed surveys from 36 of 46 recent applicants (78 percent).

⁴⁵DOT provided these clarifications beginning in fiscal year 2010 in the annual TIFIA funding notices. The livability, economic competitiveness, and safety clarifications are part of the National or Regional Significance criterion and sustainability and state of good repair clarifications are part of the Environment criterion.

unclear how one qualified project is selected over another in the competitive process. In addition, one recent applicant we interviewed said that it does not know what characteristics DOT looks for or uses to determine if a project does or does not meet a criterion, particularly for the livability clarification in national or regional significance. Some recent applicants also indicated that the LOI evaluation and selection process remained unclear, even after receiving feedback from DOT. Of the 21 recent applicants that indicated they received feedback, 8 reported that it was slightly or not at all useful in understanding the scoring of their LOIs—the primary aim of feedback.

Several financial and legal advisors as well as private concessionaires we interviewed also said that there is a lack of transparency in the application of the criteria. These advisors indicated that DOT could be more transparent about the selection criteria and scoring process it uses to select projects. As we reported previously regarding competitively selected funding programs, were DOT to make additional information on its selection decisions publicly available, potential applicants would have better information on how to create and submit well-developed projects.⁴⁶ When such information is not made available, DOT may invite speculation that projects were selected for reasons other than merit.

In addition, recent applicants and financial and legal advisors we interviewed said the timing of the LOI evaluation and selection process is inconsistent from year to year and therefore creates uncertainty. Specifically, several applicants and advisors we interviewed told us that the inconsistent timing in both the dates of the release of DOT's funding notice and LOI submission deadline, as well as the announcement of the outcome of the selection process, contributes to this uncertainty.⁴⁷ Because TIFIA projects are typically high-cost projects with multiple funding and financing streams, the uncertainty about when a project can

⁴⁶GAO, Surface Transportation: Competitive Grant Programs Could Benefit from Increased Performance Focus and Better Documentation of Key Decisions, GAO-11-234 (Washington, D.C.: Mar. 30, 2011), and Intercity Passenger Rail: Recording Clearer Reasons for Awards Decisions Would Improve Otherwise Good Grantmaking Practices, GAO-11-283 (Washington, D.C.: Mar. 10, 2011).

⁴⁷In fiscal year 2010, the funding notice was released on December 3, 2009, and in fiscal year 2011, the funding notice was released January 19, 2011; for both these fiscal years, LOIs were due in March after an extension. For fiscal year 2012, the funding notice was released on November 3, 2011, with a December 30, 2011, deadline.

	submit an LOI and more importantly, when a project can count on a TIFIA credit agreement to fill a funding gap, can affect the financial feasibility of these projects. For example, one financial advisor said that because the
	current LOI process occurs only once per year, it makes it difficult to plan and to coordinate with other vital project planning pieces, like state budget cycles, environmental reviews, and private investors' timelines. If a project sponsor misses the solicitation for a particular year, it has to wait another year to submit an LOI. The uncertainty as to when the outcome of the selection process will be announced can also affect projects. According to one financial advisor, project delays can affect construction costs or public support for the project, among other things. DOT officials said that the timing of the annual solicitation is due, in part, to receiving budget authority for the TIFIA program on a year-to-year rather than a multiyear basis. On the basis of feedback from fiscal year 2010 applicants, DOT has also tried to shorten the LOI evaluation and selection process in subsequent years so that applicants learn outcomes sooner. For fiscal year 2010, this process, measured from the date LOIs were due to the announcement of which LOIs were invited to apply, took about 6 months, but for fiscal years 2011 and 2012, the process took 5 months and 4 months, respectively.
DOT Is Taking Steps to Improve the LOI Evaluation Process	DOT has made changes to try to improve the LOI evaluation process since returning to a competitive fixed-date selection process. In particular, DOT officials said that they are applying best practices from other DOT discretionary programs such as the TIGER program and learning from past rounds of TIFIA solicitations. The changes include the following:
	• In fiscal year 2011, DOT increased its documentation of key decisions for the LOI evaluation and selection process. For each LOI, the multimodal team summarized its deliberations on the extent to which a project met each statutory criterion in a standard form. In addition, to aid in providing feedback to unsuccessful applicants, TIFIA office staff produced an internal memo to document the multimodal team's rationale for LOI scores and grouping as well as the executive leadership team's concurrence with these evaluations.

- In fiscal year 2012, DOT made changes to the LOI evaluation process at the multimodal team level.⁴⁸ Specifically, the team assigned qualitative scores—"not aligned," "somewhat aligned," "well aligned," and "very well aligned"—rather than numeric scores to LOIs for each criterion. According to DOT officials, these changes facilitate discussion within the team and accelerate progress to consensus on project scores and impressions. In addition, DOT officials said the qualitative scores are more reflective of the actual evaluation process than the numeric scoring system used in past rounds of solicitation and prevent the team from focusing too heavily on the numeric scores.
- In fiscal year 2012, DOT further clarified the TIFIA funding notice. In particular, DOT included the two statutory selection criteria that had not been considered as part of the LOI selection process for fiscal year 2010 or 2011—creditworthiness and consumption of budget authority. It also stated that in selecting LOIs to advance, it may give priority to projects that enhance the geographic diversity of the TIFIA portfolio and may consider the project's readiness and timeline to proceed to financial close. DOT officials said it did so as part of its efforts to improve its communication of the criteria and selection process to applicants through the funding notices over time.
- For fiscal year 2012, DOT invited the sponsors of five projects to apply for TIFIA credit assistance. In addition, in response to concerns raised by project sponsors as well as the lack of certainty about future funding levels associated with the TIFIA program because of the absence of a long-term surface reauthorization, DOT officials said that an expedited review process would be created for additional highlyrated projects if TIFIA budgetary resources are significantly increased based on the President's Budget Request for fiscal year 2013.⁴⁹

Since many of DOT's changes to the selection process occurred in the fiscal year 2012 TIFIA solicitation, it is too soon to know whether these

⁴⁸In fiscal year 2012, DOT considered all eight statutory criteria in its evaluations. On the basis of its experience in 2010 and 2011, DOT officials believe applicants can provide sufficient information on the creditworthiness and consumption of budget authority criteria that will enable them to be scored in the LOI evaluation process.

⁴⁹The President's Budget Request for fiscal year 2013 and the current reauthorization proposals include significant increases in the amount of authorized budget authority for the TIFIA program.

changes will address the transparency and uncertainty concerns raised by recent applicants and financial and legal advisors. DOT officials said that they will continue to explore other changes to the process, such as creating additional internal guidance on scoring projects or changing feedback. Additionally, DOT officials said that the variety of TIFIA projects by size and mode could make it difficult for DOT to specify how particular benefits translate to a score for an LOI. For instance, in 2010 sponsors submitted LOIs for projects that varied greatly in terms of benefits, size, and mode, as exemplified by the \$360 million Southeast Waterfront project—a 5-mile bus, auto, bicycle, and pedestrian corridor that is part of a redevelopment project in San Francisco—and the \$1.5 billion Goethals Bridge project—the replacement of a existing bridge connecting New York and New Jersey. DOT officials said that the current LOI selection process was developed in response to the combination of high demand and uncertain budgetary environment, and indicated that it would likely modify the evaluation and selection process in response to an increase in TIFIA's budget authority.

Flexible Repayment Terms and Other Factors Influence whether States and Other Sponsors Seek TIFIA Assistance; Future Demand Is Difficult to Gauge The TIFIA program's flexibility and low interest rates are the predominant reasons why sponsors seek TIFIA assistance. TIFIA's flexibility extends to both repayment terms and debt structuring. For states that have not sought TIFIA assistance, state DOTs indicated that a variety of factors contributed to their decision not to use TIFIA, such as a lack of projects that met the eligibility requirements or the availability of other financing options. Looking ahead, future demand for TIFIA is difficult to gauge because it is influenced by a number of factors such as changes to interest rates or state fiscal conditions.

A Number of Factors Influence whether States and Sponsors Seek TIFIA Assistance

As shown in table 5, most recent applicants we surveyed cited TIFIA's repayment terms and options, low interest rate, and ability to serve as subordinate debt as very or somewhat important in their decision to seek assistance in fiscal years 2010 and 2011.⁵⁰

	Very or somewhat important	Neither important nor unimportant	Very or somewhat unimportant	Don't know/not applicable/ missing	Total
Repayment terms and options offered by TIFIA credit assistance	34	0	0	2	36
Low interest rate of TIFIA relative to other financing options	34	0	1	1	36
Ability of TIFIA credit assistance to serve as subordinate debt in a project finance plan ^a	32	0	3	1	36

Table 5: Top Factors That Affected Recent Applicants' Decisions to Seek TIFIA Assistance

Source: GAO survey of recent TIFIA applicants.

^aTIFIA assistance can be subordinate to a project's senior debt in a project finance plan, meaning that senior creditors may receive project revenue ahead of DOT, except in the event of a borrower's bankruptcy, insolvency, or liquidation.

In addition to recent applicants we surveyed, other project sponsors, financial and legal advisors, and private concessionaires we interviewed consistently cited TIFIA's flexible terms as a major benefit of the program. According to DOT officials, the major benefits of TIFIA are that it can be a patient, flexible lender and can help a sponsor secure a portion of the project's lending to attract other financing. For example, one project sponsor said that deferring payment for 5 years after substantial completion is very important for new toll road projects to allow time for usage to grow and thus revenues to ramp up after opening. Beyond favorable repayment terms, TIFIA assistance can be subordinate to other debt, meaning that this other debt may receive project revenue ahead of DOT except in the case of bankruptcy, insolvency, or liquidation.⁵¹ All six of the private concessionaires we interviewed said that this structure is a

⁵⁰As noted previously, we received completed surveys from 36 of 46 recent applicants (78 percent). Recent applicants include both state DOTs and other non-state DOT organizations, such as transit agencies, that submitted LOIs to the TIFIA program in fiscal year 2010 or 2011. See appendix III for a complete list of responses to this and other survey questions.

⁵¹In the event of bankruptcy, insolvency, or liquidation, DOT's claim would be on parity with senior creditors.

key benefit of the program, as it can help improve their ability to raise senior debt. Many project sponsors we spoke to also cited TIFIA's relatively low interest rate as a main benefit of the program. The interest rate of TIFIA assistance is based on U.S. Treasury securities of a similar maturity and, since 2008, these Treasury rates have been lower than municipal bond interest rates.

To a lesser extent, recent applicants we surveyed cited several other factors as important in their decision to seek TIFIA assistance in fiscal years 2010 and 2011. (See table 6.)

	Very or somewhat important	Neither important nor unimportant	Very or somewhat unimportant	Don't know/not applicable/missing	Total
Availability of user fees to repay TIFIA credit assistance	27	2	4	3	36
Ability to accelerate delivery of project through use of TIFIA credit assistance	27	4	3	2	36
Lack of other funding options	26	5	4	1	36

Table 6: Other Factors That Affected Recent Applicants' Decisions to Seek TIFIA Assistance

Source: GAO survey of recent TIFIA applicants.

For instance, survey responses indicate that the TIFIA program can provide financing to projects that is unavailable in the financial markets, particularly for projects with unproven revenue streams. For example, one project sponsor we interviewed that received a TIFIA loan said that obtaining subordinate debt in the financial markets would have been prohibitively expensive, since the project was a new toll road. In addition, the ability of TIFIA to help accelerate the delivery of projects was also important among recent applicants. Officials from the Florida Department of Transportation estimated that its TIFIA loan helped accelerate completion of the Miami Intermodal Center by 10 years. Two other project sponsors we interviewed said TIFIA plays an important role in accelerating not only the projects for which they received assistance but other major capital projects too, as TIFIA assistance helps free up funds for other projects.

However, our survey also indicated that some states have neither sought nor plan to seek TIFIA assistance. In states where sponsors have never sought TIFIA assistance, the extent to which certain factors affected state DOTs' decisions to not seek credit assistance varied, but many of these state DOTs indicated that they have not submitted LOIs because they (1) do not have projects that meet the eligibility requirements including the required cost threshold, (2) get financing from other source(s), or (3) have state restrictions on borrowing funds for transportation projects.⁵² (See table 7.)

Table 7: Factors That Affected State DOTs' Decisions to Not Seek TIFIA Assistance

	Very great or great impact	Moderate impact	Some or little to no impact	Don't know/not applicable/missing	Total
A lack of either user fees or dedicated revenues to repay assistance	8	1	6	1	16
No projects in the state met the required cost threshold (\$50 million)	6	1	7	2	16
Other financing options were available	8	2	5	1	16
State is subjected to restrictions on borrowing ^a	6	0	9	1	16

Source: GAO survey of recent TIFIA applicants.

Notes: For the remaining factors on the survey, at least 9 of 16 state DOTs indicated that the factor had some or little to no impact on its decision not to submit an LOI. See appendix III for a table of the survey results for this question.

^aThese restrictions include, among others, that states do not have authorizing legislation to allow its governments or public agencies to borrow funds, or that states require legislative approval to borrow funds through bonds and other financing tools.

Regarding lack of eligible projects, one state DOT indicated in the survey that a lack of dedicated revenues or private investment prevents TIFIA from being a viable option for rural states now and in the future. Several financial and legal advisors we interviewed also said that some states lack projects that are large enough to benefit from the TIFIA program. For the TIFIA program, a sponsor must pay a \$50,000 application fee if invited to apply after the LOI stage. Then, if selected to receive assistance, the TIFIA borrower must pay a transaction fee, typically between \$300,000 and \$400,000, to cover the costs incurred by DOT to negotiate and execute the credit agreement, like costs for external advisors. Borrowers can also incur additional costs from hiring their own advisors and obtaining a credit rating for the project. Therefore, the cost of applying for TIFIA may outweigh the benefits of TIFIA for lower-cost projects.

⁵²We received completed surveys from 16 of 18 state DOTs from states where a sponsor has never submitted an LOI (89 percent).

	Moreover, DOT officials as well as several financial advisors, a private concessionaire, and an industry association we spoke to said that the TIFIA program may be better suited to states with more urban populations and a greater need for large-scale projects. States with sponsors that have never sought TIFIA assistance tend to have a smaller portion of their population living in urban areas—that is, areas with a total population of 50,000 or more—than states with sponsors that have sought TIFIA assistance. ⁵³ DOT officials said that to date, TIFIA projects have been located in states with large urban areas that have major transportation needs and can more easily charge tolls or generate other project revenues.
	Based on our survey, it is unlikely that many of the states that have not sought TIFIA assistance will seek such assistance in the future. Of the 16 state DOTs from states that have never sought assistance that responded to our survey, only 1 indicated that it anticipated seeking TIFIA assistance in the next 5 years. In addition, most of these state DOTs indicated that changes to the program—such as making more funds available for the program or increasing the portion of project costs that TIFIA assistance could cover—would have somewhat or little to no increase on the likelihood that they would seek TIFIA assistance. ⁵⁴
Future TIFIA Demand Exists, but Its Magnitude Is Difficult to Gauge	According to our interviews with DOT, project sponsors, advisors, and private concessionaires, overall demand for the TIFIA program is likely to continue. However, the magnitude of this demand is difficult to estimate because it is influenced by a variety of external factors like changes to interest rates, use of public-private partnerships, and state fiscal conditions.
	 ⁵³A metropolitan statistical area (metro area) is a geographic entity defined by the Office of Management and Budget (OMB) for use by federal statistical agencies in collecting, tabulating, and publishing federal statistics. A metro area contains a core urban area of 50,000 or more population, and it includes the counties containing the core urban area, as well as any adjacent counties that have a high degree of social and economic integration (as measured by commuting to work) with the urban core. ⁵⁴For all but the option to add separate eligibility requirements and terms to encourage rural infrastructure projects, half or more of the 16 state DOTs indicated the changes would have somewhat or little to no increase on the likelihood that they would seek TIFIA credit assistance. For this one other option, five state DOTs indicated that the change would significantly or greatly increase the likelihood that that they would seek TIFIA credit assistance in the future. See appendix III for survey results for this and other questions.

Changes to the TIFIA interest rate relative to municipal debt interest rates could considerably affect the demand for TIFIA credit assistance. For the last 3 fiscal years, sponsors submitted LOIs for credit assistance totaling more than 10 times what the program's current budget authority can support. Several legal and financial advisors we interviewed said that many project sponsors sought TIFIA in recent years because of depressed market conditions and attractive TIFIA interest rates, relative to interest rates on municipal debt, and a few of these advisors and one industry association said that demand for TIFIA will likely decrease if TIFIA interest rates become less attractive relative to municipal debt interest rates. The relatively low TIFIA interest rates made the program attractive to a greater number of sponsors, even those with access to other financing options. For example, one recent applicant we interviewed said that in the past, TIFIA was a more expensive finance option than issuing its own debt, and its interest in TIFIA during the last few years is primarily driven by the program's relatively low interest rates. The applicant noted that should interest rates on TIFIA loans increase in the future, it will likely seek financing in the private capital markets.

Two other factors will influence the demand for TIFIA assistance.

- Greater use of public-private partnerships and other alternative project delivery approaches could result in a greater demand for TIFIA credit assistance. Many private concessionaires we interviewed said that TIFIA is an important financing tool for public-private partnerships. According to DOT officials, TIFIA credit assistance has been part of the financing package for most large-scale public-private partnership projects in the United States in recent years. In addition, some states, like Colorado and Virginia, have set up offices to facilitate publicprivate partnerships, so sponsors in such states may be more likely to use this approach given this support.
- State-specific conditions will also influence the demand for TIFIA assistance. As federal and state fuel taxes may not be a sustainable long-term source of transportation funding, state DOTs may make greater use of finance tools like TIFIA to deliver projects. We have previously reported that state and local governments face persistent and long-term fiscal pressures.⁵⁵ At the same time, estimates to

⁵⁵GAO, State and Local Governments' Fiscal Outlook April 2011 Update, GAO-11-495SP (Washington, D.C.: Apr. 6, 2011).

	repair, replace, or upgrade aging transportation infrastructure—as well as expand capacity to meet increased demand—top hundreds of billions of dollars. As a result, DOT anticipates more demand for the TIFIA program as states and localities look to leverage limited funds. One state we interviewed, for example, said that pay-as-you-go funding—a more traditional means of funding transportation infrastructure whereby a sponsor builds projects in phases or increments as funds are available—no longer keeps pace with infrastructure needs. Therefore, the state DOT has turned to TIFIA to help finance big, high-cost projects that need federal assistance to advance. Looking ahead, 15 of the 42 state DOTs that responded to our survey indicated that they have projects for which they will likely seek TIFIA in the next 5 years. Most of these state DOTs (13) have sought TIFIA for 1-5 projects, while a few indicated that they are likely to seek TIFIA for 6-10 projects. ⁵⁶
Options Proposed to Modify the TIFIA Program	With the pending reauthorization of the surface transportation programs, the tight budgetary environment, and the increase in demand for TIFIA, government and industry officials have proffered options to modify the program. We reviewed surface transportation reauthorization bills—H.R. 7, the American Energy and Infrastructure Jobs Act as reported by the House Committee on Transportation and Infrastructure, and S. 1813, Moving Ahead for Progress in the 21st Century Act (MAP-21) as adopted by the Senate, respectively—to identify proposed changes to the program. Based on our interviews with select project sponsors, financial and legal advisors, and others, as well as our survey of state DOTs and recent applicants, we identified several recurring options that have been proposed to modify the TIFA program. Some options require congressional action to implement, while others would require DOT to change program-level policies. Each option has advantages and disadvantages, and thus implementing any of these options would require policy trade-offs. Moreover, some options could affect the overall demand for the program and the sphere of projects that could apply for or benefit from TIFIA.

⁵⁶Of the remaining 27 state DOTs, 21 state DOTs indicated that they have no projects for which they will likely seek TIFIA in the next 5 years, 5 state DOTs did not know, and 1 did not respond to that item.

Table 8 provides a list of proposed options to modify the TIFIA program in the surface transportation reauthorization bills and the President's fiscal year 2013 budget.

Table 8: Summary of Proposed Changes to the TIFIA Program

Proposed change	Fiscal year 2013 President's budget	American Energy and Infrastructure Jobs Act of 2012 ^a	MAP-21 ^ª
Increase authorized budget authority	✓	\checkmark	✓
Increase funding for program administration	\checkmark	\checkmark	\checkmark
Explicitly allow any project sponsor to pay subsidy cost		\checkmark	
Increase the portion of costs covered by TIFIA (from 33% to 49%) ^b		\checkmark	√
Allow exceptions to the nonsubordination clause		\checkmark	✓
Remove all selection criteria		\checkmark	√
Return to a rolling application process		\checkmark	√
Allow program of projects to apply ^c		\checkmark	√
Decrease the required total project costs required for rural infrastructure projects		\checkmark	✓
Expand eligible costs (e.g., development phase and preconstruction costs)		\checkmark	
Offer lower interest rates to rural infrastructure projects			√
Require two credit ratings agencies to rate senior debt		\checkmark	✓
Require DOT to notify applicants on the status of their applications within mandated timeframes		\checkmark	

within mandated timeframes

Source: GAO analysis of proposals and legislation.

^aThis analysis is based on H.R.7 The American Energy and Infrastructure Jobs Act of 2012 as reported to the House of Representatives by the House Committee on Transportation and Infrastructure (H.R. 7, 112th Cong. (Feb. 13, 2012)) and S. 1813 the Moving Ahead for Progress in the 21st Century Act (MAP-21) as adopted by the Senate (S.1813, 112th Cong. (Feb. 6, 2012)).

^bIn MAP-21, TIFIA lines of credit may not exceed 33 percent of the anticipated eligible project costs.

^cCurrently only individual projects with dedicated revenues may apply for credit assistance through the TIFIA program. This proposed change would allow a set of related projects that will be phased in over a period of several years to apply and be approved under a single master credit agreement. As with individual projects, a program of projects would have to meet other statutory requirements before entering into a master credit agreement.

Increase the Number of Projects the TIFIA Program Can Support

Two proposed changes, increasing the amount of authorized budget authority and allowing project sponsors to pay fees to contribute to the credit subsidy cost, could potentially allow the TIFIA program to provide more assistance to projects.

Increase amount of authorized budget authority. Members of Congress, DOT, and others have proposed increasing the amount of authorized budget authority to cover the subsidy costs for the TIFIA program. Proposals vary from increasing this amount to \$1 billion, as in the reauthorization bills, to a smaller increase of \$500 million proposed in DOT's fiscal year 2013 budget. Congressional support for an increase in authorized budget authority for TIFIA is rooted in the program's ability to leverage funds and stretch federal dollars further than a traditional grant program. These proposals represent significant increases to TIFIA's current annual authorized budget authority of \$122 million. Proposals to increase the amount of authorized budget authority for the TIFIA program occur during an austere federal budget environment. The Budget Control Act of 2011 places limits on discretionary spending for the next 10 fiscal years.⁵⁷ As a result, an increase in one area of discretionary spending, like the TIFIA program, requires a decrease in another area of discretionary spending.

Increasing the amount of authorized budget authority is strongly supported by recent applicants we surveyed as well as legal and financial advisors we interviewed. For example, 32 out of 36 recent applicants that responded to our survey strongly support expanding funding for the TIFIA program. An increase in funding would likely allow the program to provide more credit assistance, in terms of the number of projects receiving credit assistance or the amount of credit assistance provided to each project. An increase in funding could also allow the program to come closer to meeting the current demand for the program, which is more than 10 times what the current budget authority could support. However, DOT officials and other stakeholders told us that an increase in funding would need to be accompanied by an increase in administrative resources. According to project sponsors and other stakeholders, the TIFIA office has been very responsive and helpful, but a few said that response time has slowed in recent years. With increased funding, DOT would likely see an increase in the number of applications to review, credit agreements to negotiate, and credit agreements to monitor. DOT officials said they are prepared to adjust staffing levels in the event that Congress provides the TIFIA program with an increase in authorized budget authority as is proposed in the surface transportation reauthorization bills. Further, DOT officials said that an increase in TIFIA funding may require DOT to reexamine how it

⁵⁷Pub. L. No. 112-25, 125 Stat. 240 (2011).

manages the program—such as how it selects projects and negotiates credit agreements—and issue new regulations.

Allow sponsors to pay fees to contribute to the credit subsidy cost of assistance. H.R. 7 would mandate that DOT allow project sponsors to pay fees to reduce the credit subsidy cost of assistance if DOT funds run out.⁵⁸ According to DOT, current law allows but does not require DOT to let the approved sponsor pay a fee to reduce the credit subsidy cost of the project in the event that there is insufficient budget authority to fund credit assistance for a selected TIFIA project. Over the life of the TIFIA program, three project sponsors have paid fees to reduce the credit subsidy cost of their TIFIA assistance; all three cases occurred after the program became oversubscribed in fiscal year 2008.

Among recent applicants we surveyed and project sponsors we interviewed, many supported this program change.⁵⁹ Supporters of this option said that given the high demand for TIFIA credit assistance and limited budget authority, allowing project sponsors to pay fees to cover the credit subsidy cost when DOT's budget authority runs out would allow more eligible projects to be built and reduce the oversubscription of the program. However, DOT previously decided against instituting this option more broadly through a pilot program in 2010. DOT officials told us that while allowing project sponsors to pay fees to cover the credit subsidy cost provides flexibility, especially when demand outpaces budget authority, it complicates the negotiation of credit agreements. While DOT would have to follow its subsidy estimation methodology to determine a project sponsor's fee, the project sponsor may want to negotiate the fee. Project sponsors we interviewed said that for this option to work, DOT would need to provide them with more information on how the credit subsidy cost is calculated. Under FCRA, OMB is responsible for subsidy cost estimates. OMB may delegate this authority to the agency providing credit assistance, but the delegation should be based on the written guidelines or criteria developed by OMB.⁶⁰ OMB retains the responsibility

⁶⁰2 U.S.C. § 661b.

⁵⁸As noted earlier, budget authority is used to pay the credit subsidy cost and administrative expenses of TIFIA credit assistance. The credit subsidy cost, as required by the FCRA, is based on the estimated long-term cost to the government calculated on a net present value basis, excluding administrative costs.

⁵⁹Nineteen of the 36 recent applicants that responded to our survey supported allowing project sponsors to contribute to the subsidy costs of assistance.

	 and final approval of subsidy cost estimates. Given these complexities, this option may be difficult to implement, though it could be done relatively quickly. In addition, to the extent that DOT underestimates the initial subsidy costs and does not collect enough fees from borrowers, taxpayers will ultimately have to pay for any shortfalls.⁶¹ Allowing project sponsors to pay fees to cover the credit subsidy cost could remove the congressional limit on the size of the TIFIA program and thus increase the federal government's exposure. According to DOT, SAFETEA-LU removed the cap on the amount of credit assistance the TIFIA program could provide each year, so the only limit on the TIFIA program's size currently is the budget authority provided by Congress.
	DOT officials said that allowing project sponsors to pay the subsidy cost could allow the program to grow larger than Congress authorized through budget authority. DOT officials told us that for other DOT credit programs, such as the Railroad Rehabilitation and Improvement Financing (RRIF) program, project sponsors are required to pay fees towards the credit subsidies for loans because they do not have budget authority for this purpose, but the RRIF program has a statutory limit on total outstanding credit assistance. ⁶² When Congress imposes such a limit, it can control the government's exposure to financial losses. Moreover, if this proposed change were adopted in combination with other proposed changes to the program—requiring the Secretary to approve all qualifying applications—the total size and exposure of the TIFIA program could expand dramatically.
Increase the Portion of Costs Covered by TIFIA	Another option in the reauthorization bills would increase the portion of eligible project costs TIFIA assistance could cover from 33 percent to 49 percent. ⁶³ Among think tank and industry group proposals, project sponsors, and other stakeholders we interviewed, support for this option
	⁶¹ Under FCRA, DOT is required to update, or reestimate, the subsidy costs to reflect actual loan performance and changes in expected future loan performance. Shortfalls identified in annual reestimates are funded through a permanent indefinite appropriation and are not subject to the annual appropriations process.
	⁶² 45 U.S.C. § 822(d).
	⁶³ S. 1813 raises the portion of project costs TIFIA loans and loan guarantees may cover but retains the 33 percent limit for lines of credit. H.R. 7 increases the portion of project costs that may be covered by loans, loan guarantees, and lines of credit to 49 percent.

	varied. Those that support increasing the TIFIA share said it would reduce the burden on sponsors to find nonfederal sources of debt and allow them to borrow more funds on favorable terms. For example, several project sponsors said that for very large infrastructure projects, finding a combination of federal, state, and private financing can be difficult. Those that do not support this option expressed concern that it would reduce the incentive to find private and other nonfederal financing and potentially reduce market discipline that comes from other lenders to projects. For example, several stakeholders we interviewed said that increasing the percentage of total project costs that TIFIA can finance could result in project sponsors substituting TIFIA credit assistance for private debt or private equity investments. Others expressed concern that increasing the share of costs TIFIA covers would potentially reduce the availability of TIFIA assistance, especially if Congress does not increase budget authority for the TIFIA program.
	Moreover, increasing the portion of costs covered by TIFIA could decrease the program's ability to achieve one of its key goals—leveraging federal funds. DOT officials told us that changing the statute to increase the TIFIA share could reduce the number of projects supported (for a given amount of budget authority) and reduce the leveraging of federal funds as project sponsors seek more financing through TIFIA rather than other sources. Currently, DOT estimates that each \$10 million in budget authority can provide up to \$100 million in TIFIA credit assistance and leverage \$300 million in transportation infrastructure investment. If the limit on TIFIA assistance were increased to 49 percent, this same amount of budget authority could leverage about \$200 million in transportation infrastructure investment. ⁶⁴ This change could also increase the exposure of the federal government to the risk of loan defaults if the size of the credit assistance for each project increases.
Eliminate or Waive the Nonsubordination Clause	The reauthorization bills propose exceptions to the nonsubordination clause. For example, the Senate reauthorization bill, S. 1813, allows exceptions to the nonsubordination clause for certain types of

⁶⁴This estimate assumes that projects receive the maximum amount of credit assistance (either 33 or 49 percent of total project costs) and uses DOT's general rule of thumb that \$1 in budget authority can be leveraged to provide \$10 in credit assistance.

borrowers.⁶⁵ Specifically, public agencies that are financing ongoing capital programs and have senior bonds outstanding could be exempt from the nonsubordination clause if (1) the outstanding bonds are rated A or higher, (2) the TIFIA assistance and outstanding bonds are secured by revenues not affected by project performance (e.g., sales tax), and (3) the TIFIA assistance is 33 percent or less of the total project costs. Among recent applicants we surveyed, 22 out of 36 strongly or moderately support allowing waivers to the nonsubordination clause. Several legal and financial advisors and other project sponsors we interviewed support removing the nonsubordination clause altogether.

While there is general support for allowing waivers to or eliminating the nonsubordination clause, many of those we interviewed indicated that the clause does not pose an insurmountable challenge to negotiating a credit agreement, and that it provides needed protection for the federal government. Eliminating or waiving the nonsubordination clause could address some issues identified by financial advisors and credit ratings agencies we interviewed. For example, the TIFIA nonsubordination clause can be difficult to integrate with existing terms for outstanding bonds secured by the same revenue stream. If the nonsubordination clause is triggered due to project bankruptcy or insolvency, project sponsors must make special arrangements to ensure this bond covenant is not violated. However, despite these issues, many project sponsors and legal and financial advisors said that the nonsubordination clause provides an important protection to taxpayers. Moreover, few if any could point to instances where it prevented the closing of a credit agreement.

DOT officials said that the nonsubordination clause helps protect the federal government and taxpayers. For the TIFIA program, the nonsubordination clause is used to lessen the risk to the federal government.⁶⁶ While the nonsubordination clause can cause issues for

⁶⁵TIFIA credit assistance is designed with patient repayment terms to encourage private debt as part of the total financing package. To do this, TIFIA assistance can be subordinate to other debt, meaning that this other (senior) debt may receive project revenue ahead of DOT. However, TIFIA credit agreements include, pursuant to the TIFIA statute, a nonsubordination clause (also known as the springing lien), which states that in the event of a borrower's bankruptcy, insolvency, or liquidation, DOT's claims on project revenues will not be subordinate to the claims of other creditors.

⁶⁶OMB Circular A-129, Appendix B, II.3.c. (2) says that to protect the government's interest, the government's claims on assets should not be subordinated to the claim of other lenders in the case of a borrower's default.

	borrowers, DOT officials said that they can work with borrowers to try to address financial difficulties before they must legally invoke the clause. For example, DOT can defer invoking the nonsubordination clause for up to a year after a missed payment, but to date no sponsor has missed a payment. In addition, DOT officials told us that removing the nonsubordination clause would increase the federal government's risk because it would lower the likelihood of recovering funds. According to DOT officials, the nonsubordination clause facilitated its involvement in bankruptcy discussions for the South Bay Expressway and, as a result, DOT expects to recover, through the restructuring of the project's debt and assumption of the loan by SANDAG, up to 100 percent of the original loan value. Further, DOT officials said that without the nonsubordination clause, the credit subsidy cost required for a project would increase significantly, because of the increased risk to the federal government, and thus reduce the amount of assistance the TIFIA program could provide.
Modify the Selection Process	<i>Modify selection criteria</i> . Both the reauthorization bills propose eliminating TIFIA's selection criteria and adding to the current eligibility requirements. ⁶⁷ H.R. 7 would expand eligibility requirements to include creditworthiness, regional significance, beneficial effects, and project readiness. ⁶⁸ S. 1813 adds creditworthiness to the program's current eligibility requirements.
	Twenty-three of 36 recent applicants that responded to our survey support modifying the TIFIA selection criteria, but when asked how the criteria should be modified, these respondents most often indicated that they want more transparency in how selection criteria are applied. ⁶⁹
	⁶⁷ The TIFIA program has five statutory eligibility requirements for projects: (1) inclusion in transportation plans and programs; (2) application submitted by state or local government, public authority, or public-private partnership; (3) project costs of equal to or greater than \$50 million or \$15 million for intelligent transportation system projects; (4) dedicated revenue sources; and (5) public sponsorship of private entities.
	⁶⁸ In H.R. 7, the proposed regional significance eligibility requirement states that the project shall be regionally significant or otherwise significantly enhance the national transportation system. Currently, one of the statutory selection criteria is national or regional significance, which is the extent to which the project is nationally or regionally significant, in terms of generating economic benefits, supporting international commerce, or otherwise enhancing the national transportation system.
	⁶⁹ Sixteen respondents provided an open-ended response elaborating on that question, with 6 indicating that they wanted more transparency.

Project sponsors and advisors we interviewed said they would prefer more transparency in the evaluation of LOIs and a better explanation of how selection criteria are applied. Several project sponsors and advisors expressed concern about the definitions of some criteria—in particular, the livability and sustainability clarifications—as well as how the criteria are applied to LOIs.

However, altering or eliminating the selection criteria could modify the nature of the TIFIA program, changing it from a discretionary program where select projects receive assistance to more of an eligibility-based program where all eligible, creditworthy projects can receive assistance. DOT supports retaining the statutory criteria to use in selecting projects to receive credit assistance. In this way, the TIFIA program would continue to provide assistance to projects that meet DOT's national transportation goals. DOT officials added that just because a project is creditworthy does not ensure that it will have positive transportation benefits. Further, modifying or eliminating the selection criteria could be implemented in several ways, each entailing different trade-offs. For example, one of the new eligibility requirements in H.R. 7 is "beneficial effects," which collapses some existing statutory criteria and program goals-specifically, fostering public-private partnerships, attracting private debt or equity investment, enabling a project to proceed faster than without the credit assistance, and reducing federal grant assistance-into one category. While fostering public-private partnerships, for example, is one of the selection criteria for the current TIFIA program, projects without a publicprivate component are still eligible to apply. Depending on how the beneficial effects eligibility requirement, if enacted, is defined and implemented, it could render some projects-including some that recently received credit assistance-ineligible.

Return to an open application cycle. The reauthorization bills propose returning to an open application process and prohibiting a fixed-date solicitation. Several project sponsors as well as financial and legal advisors we interviewed support a return to an open application cycle. Some project sponsors said this would allow sponsors to seek TIFIA credit assistance according to a project's schedule, rather than trying to alter this schedule to fit the annual TIFIA solicitation. One state DOT said that the projects applying for TIFIA credit assistance are very complex and must manage multiple timelines for various financing stakeholders, which is further complicated by TIFIA's once-a-year solicitation. A few financial advisors and one project sponsor we spoke with also indicated that increasing the number of solicitations per year would be an improvement if DOT did not return to an open application cycle. Moreover, due to the fixed-date solicitation process, some project sponsors may be submitting LOIs for projects not yet ready to use TIFIA assistance. DOT previously reported that based on its use of an annual, fixed-date application process from 1999 to 2001, project sponsors may have been applying for assistance prematurely in response to the limited application window. DOT switched to an open application process to allow sponsors to apply based on a project's schedule. For example, one recent applicant told us it submitted an LOI early, as it planned and obtained permits for the project, to familiarize DOT with the project and improve its chances of obtaining TIFIA credit assistance in the next few years. DOT officials told us the fixed-date application cycle is currently a necessity because of limited resources; however, if they had more funds to pay the credit subsidy costs for credit assistance, they would prefer to use an open application system that allows a sponsor to seek TIFIA when it best fits a project's schedule.

Importantly, returning to an open application cycle removes the competitive nature of the TIFIA program. If the TIFIA program's authorized budget authority remains at current levels or does not meet total demand, a project's order in line would determine whether it receives assistance, not its relative merit. Further, if this option were adopted, DOT would have to reconsider its current two-step selection process and determine the extent to which it has the discretion to distribute assistance based on geographic location, project readiness, or other factors not included in the statutory eligibility requirements.

Conclusions

Until recently, the innovative credit assistance offered by the TIFIA program to finance the construction of large-scale surface transportation projects was underutilized. However, demand for the program surged, in part because of the tightening of commercial credit markets and low federal treasury interest rates. TIFIA is increasingly becoming a more recognized approach for filling funding and financing gaps for complex transportation projects that can help to mitigate mobility and other transportation issues in many congested urban areas in the United States. DOT, project sponsors, legal and financial advisors, and other stakeholders in the transportation industry have expressed strong support for the program, and Members of Congress have recently developed several reauthorization proposals aimed at greatly increasing the authorized budget authority for the program and modifying other aspects of the program to make it more accessible. DOT has taken some steps to monitor and assess the program through its project oversight and credit monitoring of individual TIFIA credit agreements and, early in the

	program's tenure, by tracking and reporting on the private investment and leveraging effect of TIFIA to gauge its progress in meeting program goals. However, since that time, DOT has not publicly reported on these or other measures to assess the program as a whole. Without other measures in place going forward, Congress will not have the complete and aggregated data needed to make informed decisions about the program's size and structure.
	Additionally, in response to increased demand for the program and multiple extensions of the surface transportation reauthorization over the last 3 years, DOT has had to adapt its process for selecting projects, focusing its review of projects on applicants' LOIs and selecting projects based on their relative merits. The new process, whereby DOT balances a limited program budget authority with selecting projects that are most consistent with the statutory selection criteria, is a work in progress. In response to feedback from applicants and lessons from this and other discretionary programs, DOT has taken steps to make the TIFIA selection process transparent by publicizing the selection criteria and other factors that contribute to project selection and providing feedback to unsuccessful applicants, and many think these steps have been useful. However, many recent applicants and financial and legal advisors that assist applicants in developing projects still feel that the process lacks transparency, making it difficult for them to advance well-developed LOIs. While federal agencies rarely publicly disclose the reasons for their selection decisions in a competitive review process, the considerable demand for TIFIA and changes to the selection process suggest that publicly disclosing additional information about how selection decisions are made would better enable potential applicants to identify how DOT is using the statutory criteria to select projects and develop effective LOIs.
Recommendations for Executive Action	To improve the implementation of the TIFIA program and enable Congress and DOT to better assess program performance, we recommend that the Secretary of Transportation further develop and define performance measures to monitor and evaluate progress toward meeting the program's goals and objectives.
	To ensure that future project selections in the TIFIA program are transparent to Congress, applicants, and the public, we recommend that the Secretary of Transportation better disclose information, through notices of funding availability or other program guidance, regarding how DOT evaluates and selects projects.

Agency Comments	We provided a draft of this report to DOT for review and comment. In response, DOT said it would carefully consider the results of our review but did not take a position on whether it agreed with our recommendations. DOT told us that it objectively evaluates applications for TIFIA participation using comprehensive, data-driven processes to identify the most highly qualified projects, and that DOT encourages strong communication with applicants and offers transparent discussion of applicants' submittals to ensure they are fully informed of the basis for program participation decisions. Further, the agency stated that it is continuously reevaluating its processes to ensure they are as effective as possible. The agency also provided technical comments, which we incorporated, as appropriate.
	As agreed with your offices, unless you publicly announce the contents of this report earlier, we plan no further distribution until 30 days from the report date. At that time, we will send copies to the Secretary of Transportation, the Administrator of the Federal Highway Administration, and appropriate congressional committees. In addition, the report will be available at no charge on the GAO website at http://www.gao.gov.
	If you have any questions about this report, please contact me at (202) 512-2834 or flemings@gao.gov. Contact points for our Offices of Congressional Relations and Public Affairs may be found on the last page of this report. Major contributors to this report are listed in appendix IV.
	Susce q Their
	Susan Fleming Director, Physical Infrastructure Issues

Appendix I: Scope and Methodology

To address our objectives, we reviewed Department of Transportation (DOT) program guidance for the Transportation Infrastructure Finance and Innovation Act (TIFIA) program, relevant legislation and regulations, and DOT's biennial reports to Congress on the TIFIA program. To describe the characteristics and results of the TIFIA program, we analyzed DOT data on past letters of interest (LOI) and applications for assistance to describe the projects that sought credit assistance. We also analyzed data on the projects receiving TIFIA credit agreements through April 2012 to describe these projects, including mode of transport, total cost, amount of TIFIA assistance, amount of private investment, and geographic location. For mode of transport, we used DOT's available characterizations for all projects with credit agreements and for LOIs for fiscal year 2011, while for the remaining LOIs we determined the mode for projects by applying DOT's characterization scheme. When considering the amount of private investment, we followed DOT's convention established in its 2002 report to Congress on TIFIA. Namely, (1) the project must feature investor-held debt or equity and (2) the investment return must be derived from project-generated revenues or other revenues levied specifically to support the project. We only included active credit agreements-those for which sponsors had not repaid or refinanced their credit agreements—as we did not have complete information on the funding sources for all the retired credit agreements. We assessed the reliability of the data by reviewing DOT's data documentation, interviewing knowledgeable officials, and conducting independent validation through use of our web survey. We found the data to be sufficiently reliable for our purposes. In addition, we interviewed DOT officials to learn about the program's goals and the tools DOT uses or plans to use to track and evaluate the performance of credit agreements and the program.

To describe and assess DOT's process for evaluating and selecting projects to invite to apply in fiscal years 2010 and 2011, we examined legislation, regulations, and agency guidance, including notices of funding availability, to describe the statutory and regulatory criteria DOT uses to select projects for credit assistance. We also analyzed and summarized data and documents provided by DOT—including scores assigned and reviewers' assessments of project letters of interest—and interviewed DOT officials to describe the decision-making processes used by the agency to select projects for credit assistance. We focused on federal fiscal years 2010 and 2011, the years for which DOT used a fixed-date competitive solicitation for projects after demand for credit assistance exceeded the program's budget authority and for which the evaluation and selection processes were complete. To assess DOT's process for

selecting projects, we compared DOT's process with statute, regulations, and guidance; GAO's *Standards for Internal Control in the Federal Government*; and, as appropriate, past GAO work on federal credit assistance and grant programs.

In addition, we gathered and analyzed data on state-level characteristics, such as federal highway apportionments and whether states have legislative restrictions on borrowing, to determine whether such characteristics were correlated to past demand for the TIFIA program. To explore the potential future demand for TIFIA credit assistance, we analyzed data from DOT on interest in the program in the last 2 fiscal years. To identify the options proposed to modify the TIFIA program, we reviewed reauthorization proposals for surface transportation programs from congressional committees, DOT, and industry and research organizations.

We also interviewed a variety of stakeholders to inform our objectives. We interviewed select current and potential project sponsors (such as state DOTs and transit agencies) to learn about their experiences with the TIFIA selection process and the factors that influenced whether they sought TIFIA assistance. In particular, we interviewed project sponsors in the 5 states—California, Colorado, Florida, Virginia, and Texas—that constitute the majority of TIFIA awards to date, as well as a few states that have had little or no experience with the program-North Carolina and lowa-that varied in terms of geographic location and legislative authority to borrow and use public-private partnerships. In each of these states, we interviewed the state DOT and all project sponsors that received TIFIA credit assistance as of April 1, 2012. In addition, we interviewed legal and financial advisors that help sponsors apply for TIFIA credit assistance and private concessionaires that invest in large infrastructure projects to learn about their experiences with the TIFIA program, including the selection process. We also interviewed credit rating agencies and industry associations such as the American Association of State Highway and Transportation Officials (AASHTO) and the American Road and Transportation Builders Association (ARTBA), to learn about their experiences with the TIFIA program and to gain additional information about the types of projects that have sought or received TIFIA credit assistance. In our interviews, we also asked about the factors that would influence future demand for the program as well as options to modify the program and the potential trade-offs of implementing such changes to the TIFIA program. Table 9 lists the organizations we interviewed.

Table 9: List of Interviewees—Sponsors, Financial and Legal Advisors, All Others

AASHTO
ARTBA
Nossaman LLP
White and Case LLP
Jeffrey Parker and Associates
KPMG
Mercator Advisors
Public Financial Management
Cintra
Macquarie
Meridiam
Transurban
Miami Access Tunnel LLC
ACS Infrastructure
Fitch Ratings
Moody's
Standard and Poor's
California DOT
Central Texas Regional Mobility Authority
Colorado DOT
Denver Union Station
Florida DOT
Iowa DOT
Los Angeles County Metropolitan Transportation Authority
North Carolina DOT
North Texas Tollway Authority
Denver Regional Transportation District
Riverside County Transportation Commission
San Diego Association of Governments
Southern California Association of Governments
Texas DOT
Transbay Joint Powers Authority
Virginia DOT

Source: GAO.

In order to gather opinions of the TIFIA program from the users' standpoint, we designed and administered a web-based survey. The

survey was administered to the state DOTs in all 50 states, the District of Columbia, and Puerto Rico, as well as to all recent applicants that submitted an LOI to the TIFIA program in fiscal years 2010 and 2011.¹ The survey population consisted of four unique groups of respondents: state DOTs from states from which no sponsor had ever applied to the TIFIA program; state DOTs from states from which a sponsor had applied to the TIFIA program but not in recent years—that is, 2010 and 2011; state DOTs who had recently applied to the TIFIA program; and other, non-state DOT organizations who had recently applied to the TIFIA program. Survey respondents were presented with different questions in the survey depending on their past experience with the TIFIA program, and whether or not they were from a state DOT. In general, the survey topics included the following:

- factors contributing to organizations' decision to seek, or not to seek, TIFIA assistance;
- satisfaction with the process for submitting an LOI to the TIFIA program;
- opinions on proposed modifications to the TIFIA program;
- potential future demand for the TIFIA program; and
- characteristics of the state DOTs.

In developing the survey, we took steps to ensure the accuracy and reliability of responses. We cognitively tested the survey with representatives from 5 state DOTs and one other organization included in the respondent population to ensure that questions were clear, comprehensive, and unbiased, and to minimize the burden the survey placed on respondents. On the basis of feedback from the six pretests we conducted, we made changes to the content and format of some survey questions. We obtained contact information for the survey recipients from two sources. First, we obtained contact information for the state DOTs from AASHTO, specifically, from its Standing Committee on Finance and Administration. Second, we obtained contact information for recent

¹These two groups were not mutually exclusive, in that some state DOTs are also recent TIFIA applicants. For the purposes of this report, our definition of state DOTs includes those from the 50 states, the District of Columbia, and Puerto Rico.

applicants from DOT. We also contacted all of the survey recipients in advance, by e-mail, to ensure that we had identified the correct respondents and to request their completion of the questionnaire.

The survey was administered between January 25, 2012, and April 4, 2012. We distributed a link for the survey to the 83 organizations by email and also subsequently e-mailed and telephoned nonrespondents to encourage a higher response rate. Because this was not a sample survey, there are no sampling errors. However, the practical difficulties of conducting any survey may introduce errors, commonly referred to as nonsampling errors. For example, difficulties in how a particular question is interpreted, in the sources of information that are available to respondents, or in how the data were analyzed can introduce unwanted variability into the survey results. We took steps in the development of the questionnaire, the data collection, and the data analysis to minimize these nonsampling errors. Most of the survey questions included close-ended response categories; however, a few survey questions asked respondents to provide a written response to an open-ended question. When analyzing written responses, one analyst read the responses and assigned them to different categories, while a second analyst reviewed this categorization. We received completed surveys from 66 respondents for an overall response rate of 80 percent. The survey response rates for the four groups of respondents are presented in table 10 below:

Type of recipient	Number of responses	Total number of recipients	Response rate
State departments of transportation	42	52	81%
No TIFIA experience	16	18	89
No recent TIFIA experience	14	19	74
Recent applicant/TIFIA experience	12	15	80
Other organizations with recent TIFIA experience	24	31	77
All respondents	66	83	80

Table 10: List of Survey Recipients and Respondents, by Type of Organization

Source: GAO.

We conducted this performance audit from July 2011 to June 2012 in accordance with generally accepted government auditing standards. Those standards require that we plan and perform the audit to obtain sufficient, appropriate evidence to provide a reasonable basis for our findings and conclusions based on our audit objectives. We believe that

the evidence obtained provides a reasonable basis for our findings and conclusions based on our audit objectives.

Appendix II: Projects Receiving TIFIA Credit Assistance

DOT has awarded 27 TIFIA credit agreements to projects through 26 loans and one loan guarantee. Table 11 provides information on each credit agreement, including the name and location of the project receiving assistance, the amount of credit assistance, and the status of the credit agreement.

Table 11: Projects with TIFIA Credit Agreements

Dollars in millions						
Active credit agreements						
Project (location)	Mode	Total project cost	Type of assistance	Amount of assistance	Primary revenue pledge	Status of assistance
Miami Intermodal Center (Miami, FL) ^a	Intermodal	\$1,664	Direct loan	\$270	User charges ^b	Drawing funds
Central Texas Turnpike System (Austin, TX)	Highway	3,278	Direct loan	900	User charges	Repaying partial interest
South Bay Expressway-formerly SR 125 South (San Diego County, CA) ^c	Highway	658	Direct loan	140	User charges	Repaying principal and interest
183-A Turnpike (Austin, TX)	Highway	305	Direct loan	66	User charges	Repaying principal and interest
LA 1 Improvements (Leeville, LA)	Highway	372	Direct loan	66	User charges	Deferring interest
Interlink-formerly Warwick Intermodal Station (Warwick, RI)	Intermodal	267	Direct loan	42	User charges	Repaying interest
Pocahontas Parkway/Richmond Airport Connector (Richmond, VA)	Highway	597	Direct loan	150	User charges	Deferring interest
I-495 Capital Beltway HOT Lanes (Fairfax County, VA)	Highway	1,938	Direct loan	589	User charges	Drawing funds
SH 130 Segments 5-6 (Austin, TX)	Highway	1,328	Direct loan	430	User charges	Drawing funds
Intercounty Connector (Montgomery and Prince George's County, MD)	Highway	2,566	Direct loan	516	User charges	Drawing funds
I-595 Corridor Roadway Improvements (Broward County, FL)	Highway	1,834	Direct loan	603	Availability payments ^d	Drawing funds
Triangle Expressway (Raleigh- Durham, NC)	Highway	1,172	Direct loan	386.662	User charges	Drawing funds
Port of Miami Tunnel (Miami, FL)	Highway	1,073	Direct loan	341.037	Availability payments	Drawing funds
North Tarrant Express (Dallas- Fort Worth, TX)	Highway	2,047	Direct loan	650	User charges	Drawing funds

Dollars in millions

Active credit agreements

		Total project	Type of	Amount of	Primary	Status of
Project (location)	Mode	cost	assistance	assistance	revenue pledge	assistance
Transbay Transit Center (San Francisco, CA)	Transit	1,189	Direct loan	171	Real estate tax increment	Not yet drawing funds
IH 635 Managed Lanes (Dallas- Fort Worth, TX)	Highway	2,615	Direct loan	850	User charges	Disbursing
Denver Union Station Project (Denver, CO)	Intermodal	519	Direct loan	145.6	Sales tax/real estate tax increment	Drawing funds and repaying partial interest
President George Bush Turnpike Western Extension-SH 161 (Dallas, TX)	Highway	1,268	Direct loan	418.4	User charges	Not yet drawing funds
U.S. 36 Managed Lanes/Bus Rapid Transit Project: Segments 1 and 2 (Denver, CO)	Highway	307	Direct loan	54	User charges	Not yet drawing funds
Eagle Project (Denver, CO)	Transit	2,047	Direct loan	280	Tax revenues	Not yet drawing funds
Downtown Tunnel/Midtown Tunnel/MLK Extension (Hampton Roads, VA	Highway	2,089	Direct loan	422	User charges	Drawing funds
Total		\$29,524		\$7,490.70		
Retired credit agreements						
Washington Metro Capital Improvement Program (Washington, DC)	Transit	2,324	Guarantee	600	Interjurisdictional funding agreements	Retired
Tren Urbano (San Juan, PR)	Transit	2,250	Direct loan	300	Tax revenues	Retired
Cooper River Bridge Replacement (Charleston, SC)	Highway	675	Direct loan	215	Infrastructure bank loan repayments	Retired
Staten Island Ferries and Terminals (New York City, NY)	Transit	482	Direct loan	159.225	Tobacco settlement revenues	Retired
Reno Transportation Rail Access Corridor-ReTRAC (Reno, NV)	Intermodal	280	Direct loan	50.5	Room and sales tax	Retired
Miami Intermodal Center (Miami, FL)	Intermodal	e	Direct loan	269.076	Tax revenues	Retired
Total		\$6,011		\$1,593.80		

Source: GAO analysis of DOT data as of April 16, 2012.

^aThis loan, originally for \$170 million in credit assistance, was closed on April 25, 2005. An additional \$100 million was requested and approved, and the loan was amended on August 1, 2007.

^bUser charges include tolls and rental car customer facility charges.

^cUnder the plan of reorganization approved by the bankruptcy court in April 2011, the restructured principal amount of the loan is \$93 million; see project fact sheet for details

^dAn availability payment is a payment made by the public sponsor of a project to the private concessionaire for its responsibility to design, construct, operate, or maintain a project. The payment is based on particular project milestones or facility performance standards, irrespective of usage of the asset, such as ridership or toll revenue.

^eProject cost included in first listing of the Miami Intermodal Center.

Appendix III: Responses to Questions from GAO's Survey on TIFIA

We distributed a survey to all state departments of transportation,¹ as well as the organizations who have submitted a letter of interest for TIFIA assistance during federal fiscal years 2010-2011, to gain insight into their experience with and opinions regarding the TIFIA program. In total the survey went to 83 recipients, and we received completed surveys from 66 of 83 recipients for a response rate of 80 percent. Tables 12-28 below show responses to questions from the survey related to the TIFIA program and project finance. We also provided examples and definitions for certain terms used in the questions, which are reprinted below. Survey respondents were presented with different questions in the survey depending on their past experience with the TIFIA program, and whether or not they were from a state DOT. For example, we only asked organizations that submitted an LOI in 2010 or 2011 (recent applicants) about their experience with the TIFIA evaluation and selection process. For more information about our methodology for designing and distributing the survey, see appendix I.

Responses to Questions for Recent Applicants to the TIFIA program

Table 12: How Important or Unimportant Were Each of the Following Factor(s) in Your Organization's Decision to Seek TIFIA Credit Assistance for Projects in Federal Fiscal Year 2010 or 2011?

	Very important	Somewhat important	Neither important nor unimportant	Somewhat unimportant	Very unimportant	Don't know/not applicable	Total
Availability of user fees to repay TIFIA credit assistance	20	7	2	-	4	3	36
Availability of other dedicated revenue stream(s) to repay TIFIA credit assistance	12	7	5	-	7	5	36
Use of TIFIA to attract private equity	12	3	5	1	10	5	36
Low interest rate of TIFIA credit assistance relative to other financing options	28	6	-	1	-	1	36

¹For the purposes of this report, our definition of state DOTs includes those from the 50 states, the District of Columbia, and Puerto Rico.

	Very important	Somewhat important		Somewhat unimportant	- ,	Don't know/not applicable	Total
Ability of TIFIA credit assistance to serve as subordinate debt in project finance plan	26	6	-	1	2	1	36
Repayment terms and options offered by TIFIA credit assistance	30	4	_	_	_	2	36
Political support given to use of alternative project delivery and financing tools	10	13	9	2	2	-	36
Prior experience using alternative financing and delivery tools to implement projects	4	10	13	-	6	3	36
Lack of other funding options	13	13	5	2	2	1	36
Ability to accelerate delivery of project through use of TIFIA credit assistance	12	15	4	1	2	1	35

Source: GAO.

Note: We received completed surveys from 36 of 46 recent applicants (78 percent). Totals may not add to 36 because respondents did not all answer every question.

Table 13: How Satisfied or Dissatisfied Were You with Each of the Following Aspects of the Process for Submitting a Letter of Interest (LOI) for the TIFIA Program in Federal Fiscal Year 2010 or 2011?

	Very satisfied	Somewhat satisfied	Neither satisfied nor dissatisfied	Somewhat dissatisfied	Very dissatisfied		Total
Explanation of the application process in DOT's Notice of Funding Availability (NOFA)	15	12	4	3	1	1	36
Clarity of DOT's selection criteria in the NOFA	6	15	3	9	2	1	36
Ability to provide sufficient project details in LOI format	12	16	5	1	-	1	35
Length of time it took from submission of LOI to announcement of projects invited to apply	3	15	4	7	5	2	36
Transparency of DOT's project selection decisions	4	3	13	5	8	3	36
Technical assistance on LOI provided by TIFIA office	8	8	10	2	1	7	36

Source: GAO.

Note: We received completed surveys from 36 of 46 recent applicants (78 percent). Totals may not add to 36 because respondents did not all answer every question.

Table 14: Thinking about the Amount of Effort Your Organization Spent, How Much of a Burden, if at All, Were the Following Aspects of Submitting an LOI?

	Great burden	Moderate burden	Some burden	Little to no burden	Don't know/not Applicable	Total
Cost associated with submitting an LOI	-	15	11	9	1	36
Time associated with submitting an LOI	4	15	12	4	1	36

Source: GAO.

Note: We received completed surveys from 36 of 46 recent applicants (78 percent).

 Table 15: For Federal Fiscal Year 2010 or 2011, Did You Receive Any Feedback from

 DOT TIFIA Staff on Any Letters of Interest for TIFIA Credit Assistance?

	Frequency
Yes	21
No	10
Don't know	5
Total	36

Source: GAO.

Note: We received completed surveys from 36 of 46 recent applicants (78 percent).

Table 16: If You Received Feedback on Any of the Following Topics, How Useful, if at All, Was the Feedback You Received from DOT TIFIA Staff?

	Highly useful	Moderately useful	Slightly useful	Not at all useful	Don't know/not applicable	Total
Clarification of selection criteria	4	5	4	4	4	21
Scoring of your LOI	3	6	6	2	4	21
Areas for improvement on future submissions	6	6	1	2	6	21

Source: GAO.

Table 17: How Much Do You Support or Oppose the Following Proposed Changes to the TIFIA Program?

	Strongly support	Moderately support	Neither support nor oppose	Moderately oppose	Strongly oppose	Don't know/not applicable	
Expand funding for the TIFIA program	32	-	-	1	2	-	35
Change eligibility requirements to decrease total project cost to below \$50 million	3	5	9	9	9	1	36
Change eligibility requirements to decrease total ITS project cost to below \$15 million	-	7	15	3	9	2	36
Increase the portion of costs that TIFIA can cover from 33 percent	19	7	4	2	3	1	36
Allow waivers for the nonsubordination clause	13	9	8	1	1	3	35
Eliminate the nonsubordination clause	9	6	12	1	3	4	35
Allow project sponsors to contribute to the subsidy costs of assistance	10	9	10	-	1	5	35
Add separate eligibility requirements and terms to encourage rural infrastructure projects to seek credit assistance	3	7	11	4	7	3	35

Source: GAO.

Note: We received completed surveys from 36 of 46 recent applicants (78 percent). Totals may not add to 36 because respondents did not all answer every question.

Table 18: Do You Support Modifying the TIFIA Selection Criteria?

	Frequency
Yes	23
No	2
Don't know	10
Total	35

Source: GAO.

Note: We received completed surveys from 36 of 46 recent applicants (78 percent). Totals may not add to 36 because respondents did not all answer every question.

Responses to Questions for State DOTs from States That Were Not Recent Applicants

Table 19: How Much, if at All, Did Each of the Following Factors Impact Your State DOT's Decision to Not Submit an LOI to the TIFIA Program?

	Very great impact	Great impact	Moderate impact	Some impact	Little to no impact	Don't know/not applicable	Total
No projects within the state that met the required cost thresholds for the TIFIA program	4	2	1	2	5	2	16
Lack of either user fees or dedicated revenues to repay assistance	6	2	1	3	3	1	16
State has no legal authority to use alternative finance and delivery approaches	3	1	1	2	8	1	16
State is subjected to restrictions on borrowing	4	2	-	2	7	-	15
Other financing options were available	5	3	2	1	4	1	16
State does not use debt financing for transportation projects	2	1	1	1	9	2	16
Inclusion of nonsubordination clause in TIFIA credit agreements	1	-	-	-	9	6	16
Cost associated with federalizing projects	1	-	1	-	12	2	16
Unfamiliarity with the TIFIA program	-	-	2	4	9	1	16
Resources needed to apply for and negotiate a TIFIA credit agreement	1	1	2	2	9	1	16
Resources needed to maintain an executed TIFIA credit agreement	1	1	1	3	8	1	15

Source: GAO.

Note: We received completed surveys from 16 of 18 state DOTs from states from which no sponsor had ever submitted a letter of interest (89 percent). Totals may not add to 16 because respondents did not all answer every question.

Table 20: In Your Opinion, How Much, if at All, Does Each of the Following Proposed Changes Increase the Likelihood That Your Organization Would Seek TIFIA Credit Assistance in the Future?

	Significantly increase	Greatly increase	Moderately increase			Don't know/not applicable	Total
Expand funding for the TIFIA program	2	2	3	5	17	1	30
Change eligibility requirements to decrease total project cost to below \$50 million	2	3	5	3	16	1	30
Change eligibility requirements to decrease total ITS project cost to below \$15 million	2	2	3	6	16	1	30
Increase the portion of costs that TIFIA can cover from 33 percent	4	4	4	5	12	1	30
Allow waivers for the nonsubordination clause	2	2	2	4	12	8	30
Eliminate the nonsubordination clause	3	2	-	3	14	8	30
Allow project sponsors to contribute to the subsidy costs of assistance	2	2	4	6	11	5	30
Add separate eligibility requirements and terms to encourage rural infrastructure projects to seek credit assistance	2	4	5	7	9	3	30

Source: GAO.

Note: Of the 37 state DOTs from states from which no sponsor had either not submitted a letter of interest during fiscal years 2010 and 2011 or not ever submitted a letter of interest, we received completed surveys from 30 state DOTs (81 percent).

Table 21: In Your Opinion, How Much, if at All, Does Each of the Following Proposed Changes Increase the Likelihood That Your Organization Would Seek TIFIA Credit Assistance in the Future?

(Only with Responses from State DOTs from Which No Sponsor Had Ever Sought Credit Assistance.)

	Significantly increase	Greatly increase	Moderately increase		Little to no increase	Don't know/not applicable	Total
Expand funding for the TIFIA program	1	-	1	3	10	1	16
Change eligibility requirements to decrease total project cost to below \$50 million	2	1	2	2	8	1	16
Change eligibility requirements to decrease total ITS project cost to below \$15 million	2	1	1	2	9	1	16
Increase the portion of costs that TIFIA can cover from 33 percent	3	1	2	4	5	1	16
Allow waivers for the nonsubordination clause	2	-	-	3	6	5	16
Eliminate the nonsubordination clause	2	-	-	2	7	5	16
Allow project sponsors to contribute to the subsidy costs of assistance	2	-	2	3	6	3	16
Add separate eligibility requirements and terms to encourage rural infrastructure projects to seek credit assistance	2	3	2	4	3	2	16

Source: GAO.

Note: We received completed surveys from 16 of 18 state DOTs from states from which no sponsor had ever submitted a letter of interest (89 percent).

Table 22: Do You Support Modifying the TIFIA Selection Criteria?

Responses	
Yes	11
No	3
Don't know	15
Total	29

Source: GAO.

Note: Of the 37 state DOTs from states from which no sponsor had either not submitted a letter of interest during fiscal years 2010 and 2011 or not ever submitted a letter of interest, we received completed surveys from 30 state DOTs (81 percent). The totals may not add to 30 because respondents did not all answer every question.

Responses to Questions for All State DOTs

Table 23: In the Next 5 years, Approximately How Many Projects Do You Anticipate Will Be Undertaken in Your State That Have a Total Cost of ...

	None	1 to 2	3 to 5	6 to 10	More than 10	Total
Less than \$10 million?	-	-	-	-	39	39
\$10 to less than \$25 million?	-	-	1	5	33	39
\$25 to less than \$50 million?	-	3	6	8	21	38
\$50 to less than \$100 million?	6	8	5	7	12	38
\$100 to less than \$150 million?	13	10	5	7	5	40
\$150 to less than \$200 million?	16	7	7	7	2	39
\$200 million or more?	17	8	8	4	2	39

Source: GAO.

Note: We received completed surveys from 42 of 52 state DOTs (81 percent). Totals may not add to 42 because respondents did not all answer every question.

Table 24: Of the Projects Identified in Table 23, for About How Many Do YouAnticipate That Your Organization Will Seek TIFIA Credit Assistance?

	Recent TIFIA experience	No recent TIFIA experience	No TIFIA experience	Total
None	2	7	12	21
1 to 2	3	2	1	6
3 to 5	4	3	-	7
6 to 10	2	-	-	2
Don't know	1	1	3	5
Total	12	13	16	41

Source: GAO.

Note: We received completed surveys from 42 of 52 state DOTs (81 percent). Totals may not add to 42 because respondents did not all answer every question.

Table 25: Does Your State DOT Have the Legislative Authority to Use Any of the Following Tools for Transportation Projects?

		Yes	No	Don't know	Total
Design-build	Legislative authority?	35	6	1	42
	If yes, has this authority been used?	32	3	-	35
Public-private partnerships	Legislative authority?	28	11	2	41
	If yes, has this authority been used?	17	11	-	28
Levy tolls for roads, bridges and	Legislative authority?	24	17	-	41
tunnels	If yes, has this authority been used?	16	8	-	24

Source: GAO.

Note: We received completed surveys from 42 of 52 state DOTs (81 percent). Totals may not add to 42 because respondents did not all answer every question.

Table 26: Does Your State Have Access to Any of the Following Revenue Sources, at Either the State or Local Level, That Could Be Used to Repay a TIFIA Loan?

	Yes	No	Don't know	Total
Tolling	20	19	3	42
Sales tax	11	24	5	40

Source: GAO.

Note: We received completed surveys from 42 of 52 state DOTs (81 percent). Totals may not add to 42 because respondents did not all answer every question.

Table 27: Does Your State DOT Have Either Bonding Authority OR Have Access to the Bond Market through Another State Entity?

	Frequency
Response	
Yes	41
Don't know	1
Total	42

Source: GAO.

Note: We received completed surveys from 42 of 52 state DOTs (81 percent). Totals may not add to 42 because respondents did not all answer every question.

Table 28: Which, if Any, of the Following Legislative Restrictions on ConductingBond Issuances for Capital Projects Apply?

	Don't			
	Yes	No	know	Total
Limitations on the amount that can be issued	31	8	2	41
Limitations on the frequency with which bonds can be				
issued	7	31	3	41
Bond issuances require legislative approval	23	15	2	40

Source: GAO.

Note: We received completed surveys from 42 of 52 state DOTs (81 percent). Totals may not add to 42 because respondents did not all answer every question.

Glossary/Examples ITS stands for intelligent transportation system.

The **nonsubordination clause** (also known in the context of the TIFIA program as the springing lien) means that the TIFIA lien on project revenues can be subordinated to those of senior lenders except in the event of bankruptcy, insolvency, or liquidation of the obligor. In such an instance, the TIFIA lien would rise to parity with senior creditors. This provision can be effected through a master trust agreement, an intercreditor agreement, or other agreement entered into at the time of execution of the credit agreement.

Examples of **other dedicated revenue stream(s)** to repay TIFIA credit assistance may include pledged sales taxes, tax increment financing, and availability payments.

The **TIFIA eligibility requirements** are (1) the project shall be consistent with the state transportation plan, if located in a metropolitan area shall be included in that area's metropolitan transportation plan, and shall appear in an approved state transportation improvement program before the DOT and the project sponsor execute a term sheet or credit agreement that results in the obligation of funds; (2) the state, local servicer, or other entity undertaking the project shall submit a project application to the Secretary of Transportation; (3) a project shall have eligible project costs that are reasonably anticipated to equal or exceed the lesser of \$50 million or 33 1/3 percent of the amount of federal aid highway funds apportioned for the most recently completed fiscal year to the state in which the project is located (in the case of a project principally involving the installation of intelligent transportation systems (ITS), eligible project costs shall be reasonably anticipated to equal or exceed \$15 million); (4)

project financing shall be repayable, in whole or in part, from tolls, user fees or other dedicated revenue sources; and (5) in the case of a project that is undertaken by an entity that is not a state or local government or an agency or instrumentality of a state or local government, the project that the entity is undertaking shall be included in the state transportation plan and an approved State Transportation Improvement Program.

The **TIFIA selection criteria** are (1) national or regional significance (including consideration of livability, economic competitiveness, and safety), (2) private participation, (3) environment (including consideration of sustainability and state of good repair), (4) project acceleration, (5) credit worthiness, (6) use of new technology, (7) consumption of budget authority, and (8) reduced federal grant assistance.

Examples of **user fees** to repay TIFIA credit assistance may include tolls and rental car customer facility charges.

Appendix IV: GAO Contact and Staff Acknowledgments

GAO Contact	Susan Fleming, (202) 512-2834 or flemings@gao.gov
Staff Acknowledgments	In addition to the contact named above, Susan Zimmerman, Assistant Director; Sarah Arnett; Carl Barden; Marcia Carlsen; Carol Henn; Bert Japikse; David Lin; Joanie Lofgren; Ruben Montes de Oca; Josh Ormond; Amy Rosewarne; Andrew Von Ah; and Elizabeth Wood made key contributions to this report.

GAO's Mission	The Government Accountability Office, the audit, evaluation, and investigative arm of Congress, exists to support Congress in meeting its constitutional responsibilities and to help improve the performance and accountability of the federal government for the American people. GAO examines the use of public funds; evaluates federal programs and policies; and provides analyses, recommendations, and other assistance to help Congress make informed oversight, policy, and funding decisions. GAO's commitment to good government is reflected in its core values of accountability, integrity, and reliability.
Obtaining Copies of GAO Reports and Testimony	The fastest and easiest way to obtain copies of GAO documents at no cost is through GAO's website (www.gao.gov). Each weekday afternoon, GAO posts on its website newly released reports, testimony, and correspondence. To have GAO e-mail you a list of newly posted products, go to www.gao.gov and select "E-mail Updates."
Order by Phone	The price of each GAO publication reflects GAO's actual cost of production and distribution and depends on the number of pages in the publication and whether the publication is printed in color or black and white. Pricing and ordering information is posted on GAO's website, http://www.gao.gov/ordering.htm.
	Place orders by calling (202) 512-6000, toll free (866) 801-7077, or TDD (202) 512-2537.
	Orders may be paid for using American Express, Discover Card, MasterCard, Visa, check, or money order. Call for additional information.
Connect with GAO	Connect with GAO on Facebook, Flickr, Twitter, and YouTube. Subscribe to our RSS Feeds or E-mail Updates. Listen to our Podcasts. Visit GAO on the web at www.gao.gov.
To Report Fraud,	Contact:
Waste, and Abuse in Federal Programs	Website: www.gao.gov/fraudnet/fraudnet.htm E-mail: fraudnet@gao.gov Automated answering system: (800) 424-5454 or (202) 512-7470
Congressional Relations	Katherine Siggerud, Managing Director, siggerudk@gao.gov, (202) 512- 4400, U.S. Government Accountability Office, 441 G Street NW, Room 7125, Washington, DC 20548
Public Affairs	Chuck Young, Managing Director, youngc1@gao.gov, (202) 512-4800 U.S. Government Accountability Office, 441 G Street NW, Room 7149 Washington, DC 20548