Fire Research Information Services National Bureau of Standards Bidg. 225, Rm. A46 Washington, D.C. 20234

# R7700911

# **NATIONAL BUREAU OF STANDARDS REPORT**

5353 .

QUARTERLY REPORT

ON

EVALUATION OF REFRACTORY QUALITIES OF

CONCRETES FOR JET AIRCRAFT MARM-UP, POWER CHECK,

MAINTENANCE APRONS, AND RUNVAYS

by

M. L. Pendergast, E. C. Tuma, L. E. Mong and E. Trattner



U. S. DEPARTMENT OF COMMERCE NATIONAL BUREAU OF STANDARDS

# THE NATIONAL BUREAU OF STANDARDS

#### **Functions and Activities**

The functions of the National Bureau of Standards are set forth in the Act of Congress, March 3, 1901, as amended by Congress in Public Law 619, 1950. These include the development and maintenance of the national standards of measurement and the provision of means and methods for making measurements consistent with these standards; the determination of physical constants and properties of materials; the development of methods and instruments for testing materials, devices, and structures; advisory services to Government Agencies on scientific and technical problems; invention and development of devices to serve special needs of the Government; and the development of standard practices, codes, and specifications. The work includes basic and applied research, development, engineering, instrumentation, testing, evaluation, calibration services, and various consultation and information services. A major portion of the Bureau's work is performed for other Government Agencies, particularly the Department of Defense and the Atomic Energy Commission. The scope of activities is suggested by the listing of divisions and sections on the inside of the back cover.

#### **Reports and Publications**

The results of the Bureau's work take the form of either actual equipment and devices or published papers and reports. Reports are issued to the sponsoring agency of a particular project or program. Published papers appear either in the Bureau's own series of publications or in the journals of professional and scientific societies. The Bureau itself publishes three monthly periodicals, available from the Government Printing Office: The Journal of Research, which presents complete papers reporting technical investigations; the Technical News Bulletin, which presents summary and preliminary reports on work in progress; and Basic Radio Propagation Predictions, which provides data for determining the best frequencies to use for radio communications throughout the world. There are also five series of nonperiodical publications: The Applied Mathematics Series, Circulars, Handbooks, Building Materials and Structures Reports, and Miscellaneous Publications.

Information on the Bnreau's publications can be found in NBS Circular 460, Publications of the National Bureau of Standards (\$1.25) and its Supplement (\$0.75), available from the Superintendent of Documents, Government Printing Office, Washington 25, D. C.

Inquiries regarding the Bureau's reports should be addressed to the Office of Technical Information, National Bureau of Standards, Washington 25, D. C.

# NATIONAL BUREAU OF STANDARDS REPORT

# NES PROJECT

# NBS REPORT

0903-20-4428

# July 1, 1957

5353

QUARTERLY REPORT ON EVALUATION OF REFRACTORY QUALITIES OF CONCRETES FOR JET AIRCRAFT MARM-UP, POWER CHECK, MAINTENANCE APRONS, AND RUNWAYS

by

W. L. Pendergast, E. C. Tuma, L. E. Mong and E. Trattner

> Refractories Section Mineral Products Division

> > Sponsored by

Department of the Navy Bureau of Yards and Docks

Reference: NT4-59/NY 420 008-1 NBS File No. 9.3/1134-C

1 - Call 14

Approved: 34 1 Dr. Samuel Zerfoss Chief, Refractories Section

# IMPORTANT NOTICE

NATIONAL BUREAU OF STAL intended for use within the G to additional evaluation and rev listing of this Report, either in the Office of the Director, Nati however, by the Government a to reproduce additional copies

Approved for public release by the Director of the National Institute of on is obtained in writing from Standards and Technology (NIST) on October 9, 2015.

ogress accounting documents nally published it is subjected eproduction, or open-literature luch permission is not needed, repared if that agency wishes



**U. S. DEPARTMENT OF COMMERCE** NATIONAL BUREAU OF STANDARDS

an El Honorda Restance - Lange 199 Bassed An Indian Press

a second and a second a se

and the second second

-m (

# QUARTERLY REPORT ON EVALUATION OF REFRACTORY QUALITIES OF CONCRETES FOR JET AIRCRAFT WARM-UP, POWER CHECK, MAINTENANCE APRONS, AND RUNWAYS

# 1. INTRODUCTION

This phase of the project includes the determination of the cause or causes of failure that occur in concrete aprons and runways exposed to jet exhaust gases. A combustion chamber that delivers hot gases at velocities and temperatures approximating those of field conditions is being used. The approach includes instrumentation of the concrete test panels to determine the heat gradients and stresses set up during flame impingement at several locations on the test area and at varying depths below the surface.

# 2. ACTIVITIES

# 2.1 Pressure Developed in Concrete During Heating

The apparatus which consisted of a bomb, pressure gage, and connecting fittings made entirely of stainless steel, shown in Figure 2, N.B.S. Report 5233, April 15, 1957, was used in the tests during this guarter.

The first three heating cycles were made with the bomb charged with neat portland cement, cured 10 days in the fogroom, and dried under vacuum at room temperature. In these tests a second lot of silicone oil was used to transmit the pressures. The maximum pressure developed during the first heating was 900 psi, 800 psi in the second, and 750 psi in the third. Residual pressures on cooling to room temperature

. . .

ş

were 150, 135, and 50 psi respectively. These pressures were relieved before the succeeding test. An analysis of the gas causing this residual pressure gave 0.8% CO<sub>2</sub>, 0.8% O<sub>2</sub>, and no CO. The remainder of the gas was combustible and was probably some form of hydrocarbon derived from the new lot of silicone oil. Since this oil proved to be unstable it was decided to use mercury as the pressure transmitting liquid.

The second bomb charged with water only and mercury as the transmitter was given two heating cycles. During the first of these heating cycles abnormally high pressures developed due to the differential thermal expansion of the bomb and its contents. Before the second heating cycle a necessary amount of mercury was removed and the resulting pressure-temperature curve was similar to the steam tables.

The third bomb contained neat portland cement, fog-room cured for 45 days, and dried at room temperature under vacuum. The results of the three heating cycles on this bomb agreed. This agreement indicates that possible alteration in the mineralogical composition of the cement did not seriously effect the pressure-temperature relation. Deviation from the steam tables were observed for temperatures below  $200^{\circ}C$ but were not present above this temperature. This deviation in the lower region ( $100-200^{\circ}C$ ) indicated that, on heating, higher temperatures were required than those given in the steam tables; while on cooling the opposite was true. This deviation may indicate that chemical bonding of water is a

-2-

. . .

h.

factor in the temperature-pressure relations at the lower temperatures. The extent of this effect, amounted to a maximum temperature alteration of but 17°C. A graph of the temperature-pressure relation for the first heating cycle is shown in Figure 1.

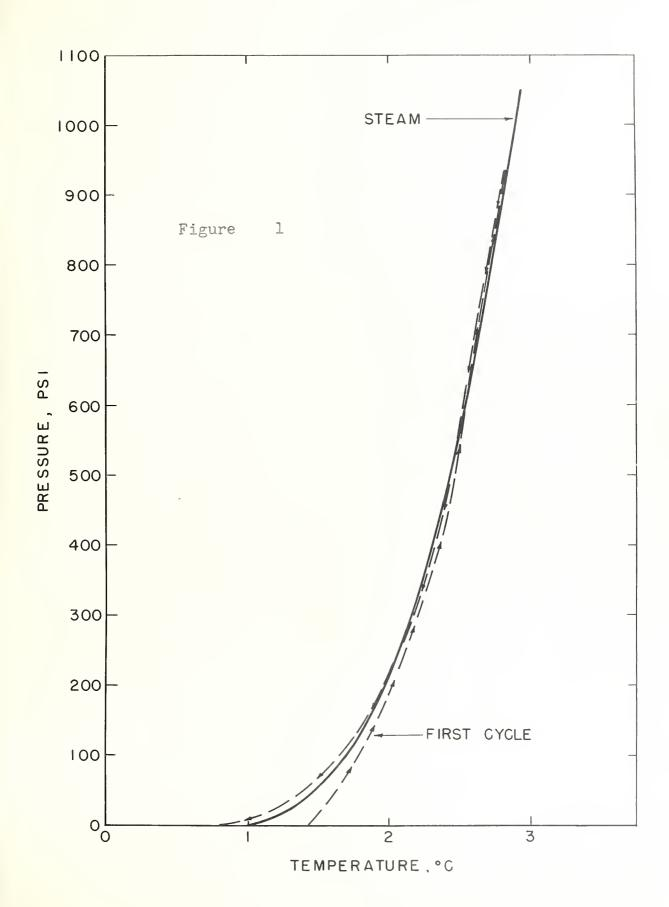
Samples of the neat cement were taken for X-ray examination following the third heating cycle, after drying at 110<sup>°</sup>C, and after heating at 350<sup>°</sup>C.

A third bomb was charged with brick aggregate and water, equivalent to that amount used as mixing-water for concrete. The pressure-temperature relation during a heating cycle coincided very closely with the steam curve.

A fourth bomb contained concrete designed with brick aggregate and portland cement, fog-room cured for 15 days with no drying treatment. The pressure-temperature curve for the heating cycle was similar to that shown in Figure 1.

Inasmuch as the thermocouple located at the middle of the charge was sometimes erratic due to the presence of mercury and occasionally imperfect insulation the use of this thermocouple was discontinued. The temperature measurements can be made with sufficient accuracy by means of a thermocouple attached to the outside of the bomb for the heating rates used (50°C per hour). The use of the external thermocouple only will also enable us to obtain weight changes of the bomb contents following various heat treatments.

ι.



The pressure-temperature curves shown in Figures 3 and 4 of N.B.S. Report 5233 were probably in error due to the unknown properties and reactions of the silicone oil.

The data on the neat portland cement, brick aggregate, and concrete designed using these constituents indicate that pressure, equivalent to the desired strength, (650 psi) would be developed in concrete at temperatures in the vicinity of 250°C. Inasmuch as the strength of the concrete decreases as the temperatures of exposure increases the developed steam pressure could be expected to fracture the concrete at temperatures below 250°C unless a means of egress for the steam is available. Some fractures, evidenced by abrupt changes in temperatures of buried thermocouples, shown in Figure 2, N.B.S. Report 4767, July 20, 1956, occurred in the range 225 to 325°C. The fractures, occurring at higher temperatures, ranging to 500°C. Figures 2 and 3 of the same report, may have been delayed due to moisture loss through the concrete.

Bombs charged with Lumnite or Alcoa XCA-25 high-alumina hydraulic cements have been prepared. It is possible that these cements may perform more advantageously in the bomb test.

The thermal length changes of the comparatively pure high-alumina hydraulic cement (Alcoa XCA-25) cured 28 days in fog-room and dried 14 days at 35 percent relative humidity at 77°F is shown in Figure  $2 \cdot \frac{1}{}$  Below 1000°C the length

-4-

Determined by S. Schneider, Refractories Section.

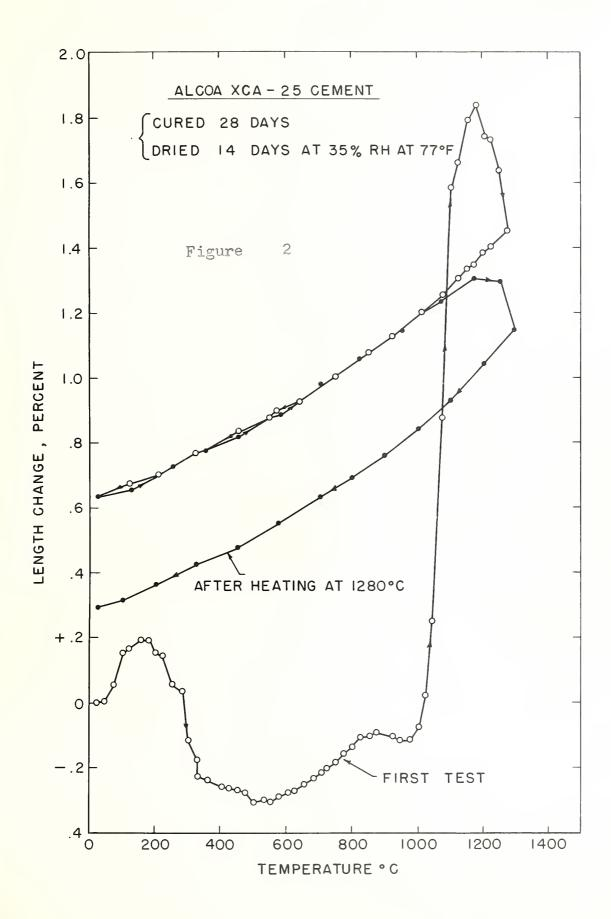
changes are comparatively small and differ markedly, from the other cements included in this project, in that a large expansion occurs between 1000 and 1180°C for the cured cement. This inflection was absent in the cooling curve and the expansion and contraction curves of the material after heating to 1280°C. This inflection would not be involved in considering its use for jet aprons.

# 2.2 Jet Impingement Tests

The results of the jet impingement tests on ten panels having diabase aggregate are given in Table I. The second lot,  $P-D_i-2$  were duplicates of  $P-D_i-1$ . Panels 1, 2, and 3 of the second lot were tested after short drying periods and had considerably larger losses in the test than those dried for longer periods. Larger losses occurred in the second lot as shown by the comparison of  $P-D_i-2-4$  to  $P-D_i-1-1$  and 2, and of  $P-D_i-2-5$  to  $P-D_i-1-5$ . Such differences in results could be attributed to experimental errors.

The three panels Al-B-3 were designed with Alcoa (XCA-25) cement and crushed building brick aggregate were outstanding because they show no loss after 5, 10, or 15 minutes exposure after relatively short drying periods of 7, 14, and 28 days. An analysis of the recorded temperatures (at six locations) taken from these panels indicated that the temperature for corresponding locations in  $P-D_i-1$  and  $P-D_i-2$  panels were in fair agreement. The comparison is limited by the large variation in temperature at the same location for the five

۱ . . .



panels of a single lot and also by the possibility of defective thermocouples. The results of the tests on three panels A1-B-3-1, 2, and 3 indicate that the temperature at the center surface of the panels was about 300°C less than that recorded for panels containing portland cement.

The higher thermal conductivity of the Alcoa (XCA-25) may account for this difference. The thermal conductivity of samples of this type concrete will be determined.

# 2.3 A Study of the Mechanism by which Water Vapor Travels Through Concrete

The study of the mechanism by which water vapor travels through concrete, the rate of transfer from a high-pressure to a low-pressure, and the effect of environmental conditions on the rate of transfer, has been continued.

Two flanged cylindrical chambers were constructed, each to maintain different constant relative humidities. A three to four-inch cross-section was cut from a six by twelve-inch concrete cylinder sealed on the outside surface and placed between the two chambers. The section of concrete was sealed with asphalt emulsion and brought to equilibrium by storage in a 75 percent relative humidity atmosphere. Constant relative humidities are maintained in the cylindrical chambers by two small diaphragm pumps that circulate air of a constant relative humidity through the respective chambers. Small sealed plastic containers charged with appropriate salt solutions serve as the source of the selected relative

-6-

·

Spalling Loss of Panels During Jet Impingement. Table I.

art Exposure <sup>±</sup> / Fr   Test3/ Exposure <sup>±</sup> / Fr   1 minutes 1   1 5 5   5 5 5   5 5 5   66 5 5   10 10 10   10 5 5   80 5 5   80 5 5   66 10 5   80 5 5   66 10 5   66 10 10	Total	Time of,,	Spalling Loss	s Calculated
$\begin{array}{ c c c c c c c c c c c c c c c c c c c$	water at Time of Test <u>3</u> /	:posure <sup>4</sup> /	From Weight <mark>5</mark> /	From Volume <sup>6</sup> /
$\begin{array}{cccccccccccccccccccccccccccccccccccc$	64		υ	g
$\begin{array}{cccccccccccccccccccccccccccccccccccc$	7.97	5	52.11	93.4
$\begin{array}{cccccccccccccccccccccccccccccccccccc$	7.59	Ŋ	69.67	- 8/
$\begin{array}{cccccccccccccccccccccccccccccccccccc$	7.37	ى د	17.27	135.50
$\begin{array}{cccccccccccccccccccccccccccccccccccc$	7.56	5	58.02	1 8/
$\begin{bmatrix} 1 & 14 & 7.30 \\ 2 & 7 & 7.23 \\ 3 & 21 & 7.16 \\ 4 & 35 & 6.83 \\ 5 & 112 & 6.80 \\ 1 & 79' & 9.64 \\ 1 & 79' & 9.64 \\ 3 & 9.89' & 9.46 \end{bmatrix}$	7.10	10	19.82	- <u>8</u> /
$\begin{array}{cccccccccccccccccccccccccccccccccccc$	7.30	S	322 - 84	464.93
$\begin{array}{cccccccccccccccccccccccccccccccccccc$	7.23	S	195.12	336.81
$\begin{array}{cccccccccccccccccccccccccccccccccccc$	7.16	5	323.98	547.96
5 112 6.80 1 $79/$ 9.64 2 $149/$ 9.56 3 $289/$ 9.46	8	2	126.02	395.92
$\begin{array}{c ccccccccccccccccccccccccccccccccccc$	8	5	42.70	- <u>8</u> /
$\begin{array}{cccccccccccccccccccccccccccccccccccc$	9.6	ß	- 8/	- <u>8</u> /
3 2 2 2 4 5 3 4 5		10	1	1 <mark>8</mark> 1
	9.46	15	- 8/	- <u>8</u> /

- The first letters; P=portland cement; AL=Alcoa XCA-25, a high-alumina hydraulic cement. The second letters; D<sub>1</sub>=diabase aggregate; B=crushed building brick aggregate. The numerals indicate the batch. 1
  - one Days stored at  $73^{\circ}$ F and 50 percent relative humidity sealed on all but (18x18 inch) exposed face. 2
- Mixing water plus that absorbed during curing minus that evaporated during storage. \_ റി
- Exposed to jet stream at 1200<sup>o</sup>F and velocity of 1200 feet per second <u>5</u>/
  - Calculated from weight loss.
- Determined by sand volume method. / 9
- Appeared in NBS Report 5233, Table I. 1
  - No visible loss. 8 6
- All concretes designed with portland cement Fog-room cured for 14 days only. were cured for 28 days.

humidity and the small pumps convey the atmosphere from these plastic containers to larger cylindrical chambers. At regular time-intervals the plastic containers, together with their contents, are weighed and the gain or loss in weight is noted. When the loss in weight on the one side equals the gain in weight on the other the concrete has reached equilibrium, that is, the concrete is under a higher realtive humidity (75 percent) on one side and a lower relative humidity condition on the other. At this point the rate of vapor transfer under given conditions can be established. For this series of tests concrete cylinders of three different cement contents were cast, and are being cured in the fog-room, to be used as needed. The difference of rate of transfer through a high, medium, and low strength concrete will be studied.

This apparatus, with modifications, will be used to study the rate of transfer of neon gas through wet and dry concrete. Assuming that neon gas is not adsorbed by concrete at room temperature the difference in rates of transfer will make it possible to estimate how much of the vapor transfer is due to gaseous diffusion and how much to some other mechanism.

# 3. OCCURRENCE OF DIABASE

A review of the literature describing the location, extent of the deposite, petrograph analysis, and chemical analysis of diabase throughout the country is underway. If possible

-7-

samples will be obtained from various parts of the country and examined. The results of such an examination will assist in preparing specification for this material as an aggregate.

# 4. LITERATURE

A review of the following articles was made during this quarter:

/ 1 / "Properties of Some Calcium Aluminate Cement Compositions," Gitzen, Hart, MacZura, Journal American Ceramic Society, Vol. 40, No. 5, May 1957.

# Abstract

The properties of some high-purity calcium aluminate cement compositions in that portion of the lime-alumina system from 64 to 86 percent alumina were investigated. The laboratory proparation of seven hydraulic compositions in this system is described. Methods of appraising the properties, both in the neat cement and in castable formations, are given. Data on bond strength, setting properties, heat of hydration, refractoriness, and aging characteristics are presented. A cement composition represented by the empirical molar formula Ca0.2.5Al<sub>2</sub>O<sub>3</sub> was found to be optimum for balanced bond strength and refractoriness in high-temperature castables. .

. .

•

/ 2 / "Phosphate-Bonded Alumina Castables: Some Properties and Applications," Gitzen, Hart, MacZura, American Ceramic Society Bulletin, June 1956.


# Abstract

Refractory castables composed of a sintered aluminum oxide grog bonded with phosphoric acid have been developed and tested. Both heat-setting and cold-setting compositions are described. These castables are characterized by high bond strength which is developed at 650°F and remarkable resistance to erosion over a wide temperature range. The influence of thermal shock and phase inversions on bond strength was investigated. Castable preparations, methods of placement and curing procedures are discussed. Data collected from several field applications indicate excellent serviceability of these castables in the temperature range

/ 3 / "Structural Refractory Concrete," Herman G. Protze, Journal American Concrete Institute, Vol. 28, No. 9, March 1957.

#### Abstract

Theoretical and practical problems in the construction of jet engine test cell exhaust structures are considered including the development and use of proper materials, mixtures, equipment, and methods of installation of durable



structural refractory lightweight aluminous cement concretes. The author draws from laboratory and field experiences on four projects in recommending current optimum tehcniques for such work.

### 5. CONFERENCES

A conference was held at this Bureau, April 25. The names of those attending follow:

Commander F. C. Hanshe	
Everet Warner, 11th Naval District	
L. A. Palmer	Bureau of Yards
P. Knoop	and Docks
P. P. Brown	
I. C. Schoonover	
S. Zerfoss	National Bureau
Bruce Foster	of Standards
William Pendergast	

The results of the work completed during the first nine months of this fiscal year were reported and discussed.

As a result of the discussion between the research group of the Bureau of Yards and Docks and members of the staff of the National Bureau of Standards it was decided that the following items should be included in the program for the ensuing year.

1. (a) A continuation of the bomb tests on concrete and neat cement to evaluate steam pressures developed at given temperatures.

; ,

•

-

.

(b) Modify the pore system of concrete by introducing large connecting pores by methods of fabrication, air entrainment etc without appreciably lowering strength.

2. (a) Correlation of the degree of dryness of concrete with its failure in the jet blast test.

(b) The determination of the amount and distribution of water from humidity measurements within concrete.

3. (a) A study of the mechanism by which water vapor travels through concrete.

4. Identification of concrete susceptible to failure primarily by (a) development of steam pressure, (b) thermal spalling.

Dr. Zerfoss reported briefly on items relevant to this project that were discussed at the last meeting of the Advisory Group, Ohio River Division Laboratories, Corps of Engineers, U. S. Army, formed for the guidance of the study of pavements resistant to the action of jet and rocket exhaust.

f

# •

Sinclair Weeks, Secretary

#### NATIONAL BUREAU OF STANDARDS

A. V. Astin, Director



# THE NATIONAL BUREAU OF STANDARDS

The scope of activities of the National Bureau of Standards at its headquarters in Washington, D. C., and its major field laboratories in Boulder, Colorado, is suggested in the following listing of the divisions and sections engaged in technical work. In general, each section carries out specialized research, development, and engineering in the field indicated by its title. A brief description of the activities, and of the resultant reports and publications, appears on the inside front cover of this report.

# WASHINGTON, D. C.

**Electricity and Electronics.** Resistance and Reactance. Electron Tubes. Electrical Instruments. Magnetic Measurements. Dielectrics. Engineering Electronics. Electronic Instrumentation. Electrochemistry.

**Optics and Metrology.** Photometry and Colorimetry. Optical Instruments. Photographic Technology. Length. Engineering Metrology.

Heat and Power. Temperature Physics. Thermodynamics. Cryogenic Physics. Rheology and Lubrication. Engine Fuels.

Atomic and Radiation Physics. Spectroscopy. Radiometry. Mass Spectrometry. Solid State Physics. Electron Physics. Atomic Physics. Nuclear Physics. Radioactivity. X-rays. Betatron. Nucleonic Instrumentation. Radiological Equipment. AEC Radiation Instruments.

Chemistry. Organic Coatings. Surface Chemistry. Organic Chemistry. Analytical Chemistry. Inorganic Chemistry. Electrodeposition. Gas Chemistry. Physical Chemistry. Thermochemistry. Spectrochemistry. Pure Substances.

Mechanics. Sound. Mechanical Instruments. Fluid Mechanics. Engineering Mechanics. Mass and Scale. Capacity, Density, and Fluid Meters. Combustion Controls.

Organic and Fibrous Materials. Rubber. Textiles. Paper. Leather. Testing and Specifications. Polymer Structure. Organic Plastics. Dental Research.

Metallurgy. Thermal Metallurgy. Chemical Metallurgy. Mechanical Metallurgy. Corrosion. Metal Physics.

Mineral Products. Engineering Ceramics. Glass. Refractories. Enameled Metals. Concreting Materials. Constitution and Microstructure.

Building Technology. Structural Engineering. Fire Protection. Heating and Air Conditioning. Floor, Roof, and Wall Coverings. Codes and Specifications.

Applied Mathematics. Numerical Analysis. Computation. Statistical Engineering. Mathematical Physics.

Data Processing Systems. SEAC Engineering Group. Components and Techniques. Digital Circuitry. Digital Systems. Analogue Systems. Application Engineering.

Office of Basic Instrumentation
Office of Weights and Measures

#### **BOULDER, COLORADO**

Cryogenic Engineering. Cryogenic Equipment. Cryogenic Processes. Properties of Materials. Gas Liquefaction.

Radio Propagation Physics. Upper Atmosphere Research. Ionospheric Research. Regular Propagation Services. Sun-Earth Relationships.

Radio Propagation Engineering. Data Reduction Instrumentation. Modulation Systems. Navigation Systems. Radio Noise. Tropospheric Measurements. Tropospheric Analysis. Radio systems Application Engineering.

Radio Standards. Radio Frequencies. Microwave Frequencies. High Frequency Electrical Standards. Radio Broadcast Service. High Frequency Impedance Standards. Calibration Center. Microwave Physics. Microwave Circuit Standards.



•